

7-05 5 October 2005

# FINAL ASSESSMENT REPORT

# **APPLICATION A544**

# ICE STRUCTURING PROTEIN AS A PROCESSING AID FOR ICE CREAM & EDIBLE ICES

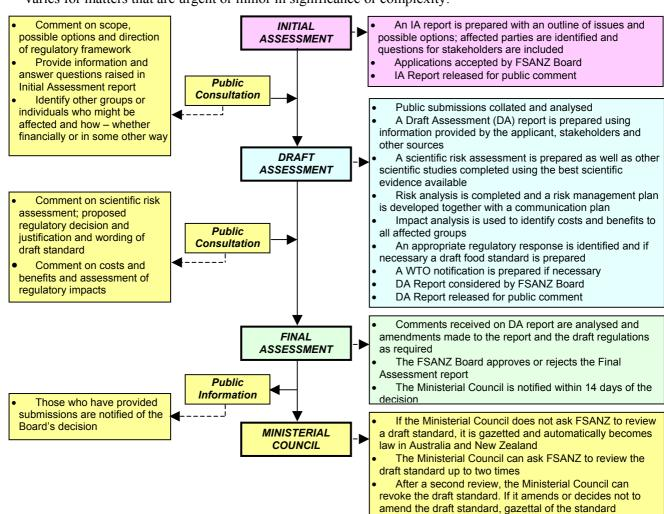
## FOOD STANDARDS AUSTRALIA NEW ZEALAND (FSANZ)

FSANZ's role is to protect the health and safety of people in Australia and New Zealand through the maintenance of a safe food supply. FSANZ is a partnership between ten Governments: the Australian Government; Australian States and Territories; and New Zealand. It is a statutory authority under Commonwealth law and is an independent, expert body.

FSANZ is responsible for developing, varying and reviewing standards and for developing codes of conduct with industry for food available in Australia and New Zealand covering labelling, composition and contaminants. In Australia, FSANZ also develops food standards for food safety, maximum residue limits, primary production and processing and a range of other functions including the coordination of national food surveillance and recall systems, conducting research and assessing policies about imported food.

The FSANZ Board approves new standards or variations to food standards in accordance with policy guidelines set by the Australia and New Zealand Food Regulation Ministerial Council (Ministerial Council) made up of Australian Government, State and Territory and New Zealand Health Ministers as lead Ministers, with representation from other portfolios. Approved standards are then notified to the Ministerial Council. The Ministerial Council may then request that FSANZ review a proposed or existing standard. If the Ministerial Council does not request that FSANZ review the draft standard, or amends a draft standard, the standard is adopted by reference under the food laws of the Australian Government, States, Territories and New Zealand. The Ministerial Council can, independently of a notification from FSANZ, request that FSANZ review a standard.

The process for amending the *Australia New Zealand Food Standards Code* is prescribed in the *Food Standards Australia New Zealand Act 1991* (FSANZ Act). The diagram below represents the different stages in the process including when periods of public consultation occur. This process varies for matters that are urgent or minor in significance or complexity.



## **Final Assessment Stage**

FSANZ has now completed two stages of the assessment process and held two rounds of public consultation as part of its assessment of this Application. This Final Assessment Report and its recommendations have been approved by the FSANZ Board and notified to the Ministerial Council.

If the Ministerial Council does not request FSANZ to review the draft amendments to the Code, an amendment to the Code is published in the *Commonwealth Gazette* and the *New Zealand Gazette* and adopted by reference and without amendment under Australian State and Territory food law

In New Zealand, the New Zealand Minister of Health gazettes the food standard under the New Zealand Food Act. Following gazettal, the standard takes effect 28 days later.

#### **Further Information**

Further information on this Application and the assessment process should be addressed to the FSANZ Standards Management Officer at one of the following addresses:

Food Standards Australia New Zealand
PO Box 7186
Canberra BC ACT 2610
AUSTRALIA
Tel (02) 6271 2222
Food Standards Australia New Zealand
PO Box 10559
The Terrace WELLINGTON 6036
NEW ZEALAND
Tel (04) 473 9942

www.foodstandards.gov.nz www.foodstandards.govt.nz

Assessment reports are available for viewing and downloading from the FSANZ website <a href="www.foodstandards.gov.au">www.foodstandards.gov.au</a> or alternatively paper copies of reports can be requested from FSANZ's Information Officer at <a href="mailto:info@foodstandards.gov.au">info@foodstandards.gov.au</a> including other general inquiries and requests for information.

## **CONTENTS**

| EXEC  | EXECUTIVE SUMMARY AND STATEMENT OF REASONS6           |    |  |  |
|-------|---|----|--|--|
| Intr  | ODUCTION  | 6  |  |  |
|       | JLATORY PROBLEM AND OBJECTIVE                         |    |  |  |
| FSANZ | Z DECISION  | 6  |  |  |
|       | EMENT OF REASONS                                      |    |  |  |
|       | KGROUND   |    |  |  |
|       | RNATIONAL PERMISSIONS                                 |    |  |  |
|       | ASSESSMENT  |    |  |  |
|       | ES FROM SUBMISSIONS                                   |    |  |  |
|       | MARY OF ISSUES AND HOW ADDRESSED                      |    |  |  |
|       | MANAGEMENT  |    |  |  |
| 1. IN | TRODUCTION  | 10 |  |  |
| 2. RI | EGULATORY PROBLEM                                     | 10 |  |  |
| 3. O  | BJECTIVE  | 11 |  |  |
|       | ACKGROUND   |    |  |  |
| 4.1   | HISTORICAL BACKGROUND                                 |    |  |  |
|       | ELEVANT ISSUES  |    |  |  |
|       |   |    |  |  |
| 5.1   | STRUCTURE AND FUNCTION OF THE ICE STRUCTURING PROTEIN |    |  |  |
| 5.2   | PROPOSED FOOD USE                                     |    |  |  |
| 5.3   | RISK ASSESSMENT                                       |    |  |  |
|       | 3.1 Safety assessment                                 |    |  |  |
|       | 3.2 Dietary exposure assessment                       |    |  |  |
|       | 3.3 Risk characterisation                             |    |  |  |
| 5.4   |   |    |  |  |
| 5.4   | LABELLING ISSUES                                      |    |  |  |
|       | 4.1 Processing aid                                    |    |  |  |
|       | 8   |    |  |  |
| 5.6   | 4.3 Gene technology labelling provisions              |    |  |  |
|       | 6.1 Processing aid or food additive?                  |    |  |  |
|       | 6.2 Novel DNA/protein aspects                         |    |  |  |
|       | 6.3 Allergenicity issues                              |    |  |  |
|       | 6.4 Labelling issues                                  |    |  |  |
|       | 6.5 Appropriate nomenclature                          |    |  |  |
|       | 6.6 Impacts analysis                                  |    |  |  |
|       | 6.7 Other issues                                      |    |  |  |
| 5.7   | RISK MANAGEMENT                                       |    |  |  |
|       |   |    |  |  |
|       | EGULATORY OPTIONS                                     |    |  |  |
|       | IPACT ANALYSIS  |    |  |  |
| 7.1   | AFFECTED PARTIES                                      |    |  |  |
| 7.2   | IMPACT ANALYSIS                                       | 34 |  |  |

| 8. | CO   | NSULTATION  | 35          |
|----|------|---|-------------|
|    | 8.1  | PUBLIC CONSULTATION   | 35          |
|    | 8.2  | WORLD TRADE ORGANIZATION (WTO)                                | 36          |
| 9. | TH   | E DECISION  | 36          |
|    |      | HMENT 1 - DRAFT VARIATION TO THE <i>AUSTRALIA NEW ZEALAND</i> | ONSULTATION |
|    |      | HMENT 2 - SUMMARY OF PUBLIC SUBMISSIONS                       |             |
| A  | TTAC | HMENT 3 - FOOD TECHNOLOGY REPORT                              | 47          |
| A  | TTAC | HMENT 4 - SAFETY ASSESSMENT REPORT                            | 55          |
| A  | TTAC | HMENT 5 - DIETARY EXPOSURE ASSESSMENT REPORT                  | 80          |
|    | _    | HMENT 6 - EXPERT OPINION ON POTENTIAL ALLERGENICITY OF        |             |

## **Executive Summary and Statement of Reasons**

#### Introduction

FSANZ received an Application on 9 August 2004 from Unilever Australia Limited, to amend Standard 1.3.3 – Processing Aids of the *Australia New Zealand Food Standards Code* (the Code) to approve the use of Ice Structuring Protein Type III HPLC 12 (ISP) as a processing aid for the preparation of ice cream and edible ices. The Applicant requested that the term edible ices include frozen yoghurts and frozen fruit and/or vegetable juices and drinks.

Ice structuring proteins are naturally occurring proteins and peptides found in a wide variety of living organisms, which protect them from damage in very cold conditions. A number of foods derived from edible plants and some species of fish contain ice structuring proteins, so these proteins are a normal component of the human diet.

For use in manufacturing ice cream and edible ices, ice structuring proteins do not actually prevent freezing but influence the growth and structure of ice crystal formation and hence the physical properties of frozen foods. For ice cream and edible ices these altered properties include hardness, thermal stability (including improved melt resistance during storage and transportation), brittleness, mouth-feel, and flavour and colour delivery.

## Regulatory problem and objective

Both processing aids and food additives require a pre-market approval before they can be used in Australia and New Zealand.

The objective of the Application is to consider if it is appropriate to amend the Code to permit the use of ISP as a processing aid for the manufacture of ice cream and edible ices.

## **FSANZ Decision**

Ice Structuring Protein Type III HPLC12 (ISP) is approved as a processing aid for the manufacture of ice cream and edible ice products. Its approval will be drafted into the Table to clause 14 – Permitted processing aids with miscellaneous functions within Standard 1.3.3 – Processing Aids. The maximum permitted level in foods will be 100 mg/kg. The specification for ISP will be added into Standard 1.3.4 – Identity and Purity.

ISP is approved as a processing aid since it performs its technological function during the manufacture of ice cream and edible ices and does not have a food additive function in the final food. Its use for the proposed purpose is technologically justified as a processing aid.

A safety assessment has indicated that there are no public health and safety concerns associated with its use as a processing aid.

ISP does not require mandatory labelling for 'fish and fish product' since it is produced from yeast and not from fish, though it is identical to a fish protein. Studies have indicated that it is not an allergen.

ISP does not contain any novel DNA or novel protein since it is nature identical to a naturally occurring fish protein consumed in the diet so does not require labelling as a food produced using gene technology.

FSANZ will write an editorial note in clause 14 of Standard 1.3.3 stating that the Applicant agrees to voluntarily label product containing ISP with 'ice structuring protein' and have information about ISP available to consumers.

#### **Statement of Reasons**

The draft variation to Standard 1.3.3 – Processing Aids of the Code to permit the use of ISP as a processing aid for the manufacture of ice cream and edible ice products is recommended for the following reasons.

- The safety assessment concluded that there are no public health and safety concerns associated with using ISP as a processing aid for the manufacture of ice cream and edible ice products.
- The use of ISP is technologically justified to alter the properties of ice cream and edible ice products. ISP binds to and influences the growth and structure of the developing ice crystals during manufacture, which alters the physical and sensory properties of the final products.
- The regulatory impact analysis concluded that the direct and indirect benefits to the community, Government or industry outweigh the costs that would arise from a variation to Standard 1.3.3 to permit the use of ISP as a processing aid for the manufacture of ice cream and edible ice products.
- The proposed draft variation to the Code is consistent with the section 10 objectives of the FSANZ Act.
- To achieve what the Application seeks, namely permission to use ISP as a processing aid for the manufacture of ice cream and edible ices, there are no alternatives that are more cost effective than a variation to Standard 1.3.3

## **Background**

The ISP of this Application is identical to an ISP from ocean pout, a cold water fish found off the North American coast, which is consumed as food for humans. To produce commercial quantities of ISP, a synthetic gene encoding for ISP has been incorporated into a food grade baker's yeast using standard genetic modification techniques. The protein produced by the yeast is identical to the fish protein in amino acid sequence.

## **International permissions**

The US FDA (Food and Drug Administration) has accepted ISP as a food ingredient which is Generally Recognized As Safe (GRAS).

ISP is also approved for food use in the Philippines, Hong Kong, Mexico and Indonesia.

#### Risk assessment

The safety assessment considered a number of factors including: history of use; the origin, function and stability of the gene transferred to the production organism; a characterisation of the functional protein in the ISP preparation; and the potential for the ISP preparation to be either toxic or allergenic in humans.

Appropriate animal studies using ISP showed no toxicity at doses up to 580 mg/kg/day (the highest dose tested on rats). Conservative dietary exposure assessments estimates that even those people consuming high amounts of products containing ISP will be exposed to 0.2% of the amount of ISP tested in studies for safety.

The results of studies to assess potential genotoxicity of ISP were also negative.

A number of studies were conducted to assess the potential allergenicity of ISP. The experimental approach was based on the most recent internationally accepted guidelines for evaluating the potential allergenicity of novel proteins expressed in genetically modified foods. Bioinformatic analyses showed no sequence similarities between ISP and known protein allergens, including fish allergens. Detailed *in vitro* and *in vivo* allergenicity studies including RAST, skin prick testing and Western blots showed no reactivity of fish allergic individuals to ISP. Biochemical studies indicate that ISP would be readily digested under gastric conditions as normal dietary protein.

No potential public health and safety concerns have been identified in the safety assessment of ISP. On the basis of the data provided in the present Application, and other available information, the ISP preparation derived from GM baker's yeast is safe for human consumption.

## **Issues from submissions**

The Initial Assessment Report was circulated for a round of public comment from 20 October until 1 December 2004. The Draft Assessment Report was circulated for a round of public comment from 23 March to 4 May 2005.

The issues raised in submissions are addressed in the report and are summarised below.

## Summary of issues and how addressed

Processing aid or food additive?

ISP meets the definition of a processing aid, in Standard 1.3.3, and not a food additive in the Code since it performs its technological function during processing of ice cream and edible ices and does not have a technological function in the final food. ISP does not have a function in melt/refreezing cycles. If product containing ISP melts and is refrozen it does not reform the original altered ice structure.

## Fish or fish product, allergen?

ISP is not derived from fish nor is it a fish product, but rather a product of yeast. It therefore does not come under the mandatory labelling requirements for ingredient labelling in the Code. FSANZ performed a safety assessment to evaluate the allergen studies provided by the Applicant which confirmed that ISP is not an allergen and there are no public health and safety concerns. FSANZ concludes that it would be false and misleading if labelling occurs that states or implies that a product containing ISP contains fish or fish product.

## GM labelling

The presence of ISP in the final food would not require labelling under the requirements of Standard 1.5.2 – Food Produced Using Gene Technology. ISP is not a novel protein since it is identical in amino acid sequence to the counterpart protein obtained from fish. ISP, like enzymes used in food production, has been assessed as a processing aid not a food produced using gene technology. ISP is identical to a protein already in the food supply and therefore is not considered to be novel.

## Other labelling issues

Processing aids do not require labelling in the ingredient labels of food. The Applicant has indicated that they will voluntarily label product containing ISP with 'ice structuring protein'. FSANZ will incorporate this statement into the editorial note within clause 14 of Standard 1.3.3. FSANZ does not propose to set a precedent to require mandatory labelling for ISP.

## Risk management

FSANZ proposes to regulate ISP within the Table to clause 14 – Permitted Processing Aids with Miscellaneous Functions of Standard 1.3.3 – Processing Aids, giving specific functions of how it can be used, for which products it can be used, a detailed name of the protein and a maximum permitted level. In reaching this decision, FSANZ considered the following points.

- In general processing aids are exempt from labelling under Clause 3 (d) of Standard 1.2.4 Labelling of Ingredients. Some processing aids may be required by other Standards of the Code to be declared, however these Standards do not apply to ISP for the reasons given above in the summary of issues.
- A suggestion has been considered for a new mandatory labelling condition in the Code for the reason of informed choice for consumers. This is not supported by FSANZ because mandatory labelling could mislead consumers into believing that there is a safety issue related to its use. Furthermore, this would cause inconsistency in the Code, by treating different processing aids differently and would have implications for a number of other processing aids which currently do not need to be labelled.

## 1. Introduction

FSANZ received an Application on 9 August 2004 from Unilever Australia Limited, to amend Standard 1.3.3 – Processing Aids of the Code to approve the use of Ice Structuring Protein Type III HPLC12 (ISP) as a processing aid for the preparation of ice cream and edible ices. The Applicant requested that edible ices include frozen yoghurts and frozen fruit and/or vegetable juices and drinks. For this report, ISP refers to the specific ice structuring protein of the Application and not a generic class of proteins. The Application is for the approval of the specific ISP product, rather than approval for the broad class of ice structuring proteins that may exist.

Work on this Group 3 (cost-recovered) Application commenced on 20 August 2004.

Ice structuring proteins are naturally occurring proteins and peptides found in a variety of living organisms such as fish, plants, insects, fungi and bacteria. These proteins help to protect the organisms from damage in very cold conditions that would normally cause them to freeze. A number of these products are present in commonly consumed foods, so ice structuring proteins are already a natural component of the human diet.

The Applicant wishes to use ISP during the manufacture of frozen ice products. For use in manufacturing ice cream and edible ices, ice structuring proteins do not actually prevent freezing but influence the growth and structure of ice crystal formation and hence physical and sensory properties of frozen foods. Properties relevant for frozen ice products include thermal stability (resistance to melting), hardness, brittleness, mouth-feel, and flavour and colour delivery.

## 2. Regulatory Problem

Processing aids must not be added to food unless expressly permitted under Standard 1.3.3. In deciding whether to approve a new processing aid, FSANZ conducts a pre-market safety assessment.

The Applicant has requested that ISP be considered as a processing aid as it has a technological function during manufacture of the edible ice products, but does not perform a technological function in the final food for the stated purpose of the Application.

For ISP to be considered a processing aid it needs to be used during the manufacture of the edible ice products and not perform a technological function in the final food.

Under Standard 1.3.3, a processing aid is defined as:

a substance listed in clauses 3 to 18, where –

- (a) the substance is used in the processing of raw materials, foods or ingredients, to fulfil a technological purpose relating to treatment or processing, but does not perform a technological function in the final food; and
- (b) the substance is used in the course of manufacture of a food at the lowest level necessary to achieve a function in the processing of that food, irrespective of any maximum permitted level specified.

The definition of a food additive in the Code is taken from the Purpose section of Standard 1.3.1 – Food Additives.

A food additive is any substance not normally consumed as a food in itself and not normally used as an ingredient of food, but which is intentionally added to a food to achieve one or more of the technological functions specified in Schedule 5.

The Food Technology Report (**Attachment 3**, and discussion within sections 5.2 and 5.3) concludes that ISP is a processing aid and not a food additive for the purposes of this Application since it fulfils its technological purpose during the manufacture of the frozen ice products and does not perform a technological function of a food additive in the final food.

ISP 'binds' to and influences the growth and structure of the developing ice crystals during production of such products. This different ice structure alters the properties of the food products. The altered properties of the ice structure are not due to the presence of ISP by itself, but the effect ISP has on the ice structure formation during processing. The stability of iced products containing ISP is due to the ice structure that has been formed, rather than the residual presence of ISP.

## 3. Objective

The objective of this assessment is to determine whether it is appropriate to amend the Code to permit the use of ISP as a processing aid for the manufacture of ice cream and edible ices. The assessment is to ensure that there are no public health and safety concerns, and that ISP is technologically justified as a processing aid.

In developing or varying a food standard, FSANZ is required by its legislation to meet three primary objectives which are set out in section 10 of the FSANZ Act. These are:

- the protection of public health and safety;
- the provision of adequate information relating to food to enable consumers to make informed choices; and
- the prevention of misleading or deceptive conduct.

In developing and varying standards, FSANZ must also have regard to:

- the need for standards to be based on risk analysis using the best available scientific evidence;
- the promotion of consistency between domestic and international food standards;
- the desirability of an efficient and internationally competitive food industry;
- the promotion of fair trading in food; and
- any written policy guidelines formulated by the Ministerial Council.

## 4. Background

## 4.1 Historical Background

Various naturally occurring proteins and peptides have been extracted and identified from the blood of fish living in very cold water. These proteins and peptides, identified over thirty years ago, protect the fish from the damage that would be caused by freezing, and allow them to survive. Similar proteins were subsequently also found in many other organisms that survive in very cold environments, such as plants, insects, fungi and bacteria. A number of these proteins are already consumed in foods that have been significant parts of the human diet, such as fish and carrots.

These proteins have been known as thermal hysteresis proteins or antifreeze proteins. However, since they do not prevent ice forming but modify the structure and growth of ice crystals they have been given the name 'ice structuring proteins'.

Ice structuring proteins affect the growth and structure of ice crystals by directly 'binding' (or more correctly 'adsorbing' or 'accumulating') to the growing ice crystals and inhibiting the growth (particularly in one axis direction) resulting in modification of the resulting ice structure and hence its physical properties. The mechanisms of the binding to ice crystals for different types of ice structuring proteins has been postulated by various groups to include hydrogen bonding, and hydrophobic and hydrophilic interactions. Regardless of how the proteins work, their addition during manufacture causes changes to the ice crystal size and structure, which also alters physical properties of the ice.

The ISP in this Application is identical to a protein originally isolated from ocean pout, which is a cold water fish found off the North American coast, which has been consumed as part of the human diet. As natural fish sources are limited, the Applicant developed a method of producing commercial quantities of ISP using a genetically modified (GM) baker's yeast.

## 5. Relevant Issues

## 5.1 Structure and function of the ice structuring protein

The serum of the ocean pout contains at least 12 different types of ice structuring proteins, which can be separated by high performance liquid chromatography (HPLC). The protein of this Application is one of these 12 proteins which has been separated and purified and which the Applicant calls ISP type III HPLC 12. This protein is the most abundant and has the most active functionality from *in vitro* ice-structuring tests. It is made up of 66 amino acids in a known sequence with a molecular weight of approximately 7 kDa. The protein isolated from fish is heat tolerant, with an isoelectric point between 6 - 10, is stable between pH 2 - 12 and is not glycoconjugated (that is the protein is not bound with carbohydrates).

The identified ISP was selected for commercial production due to its good functionality and thermal and pH stability. The strategy that was commercialised was to produce the protein via fermentation of a genetically modified food grade yeast *Saccharomyces cerevisiae* (baker's yeast) containing an inserted synthetic gene encoding the ISP protein and not produce the protein from depleted fish stocks. Such technology is well proven and developed and used for many commercial food enzymes. The production process used is typical industrial scale batch fed fermentations.

The nature of the ISP, its commercial production and discussion of the technological justification for its use as a processing aid (and not a food additive) for the manufacture of ice cream and edible ice products is provided in the Food Technology Report (Attachment 3).

ISP is added to the ice cream or water ice mixture where it has no effect until freezing starts. ISP does not affect the quantity of ice present at any given temperature but it does have an impact on the size and shape of the ice crystals formed.

Commercial manufacture of ice cream or edible ices occurs in a standard freezer where cold ice cream or water ice mix enters and is cooled on the cold walls of the freezer. The ice, which forms on the walls, is scraped off back into the mixture. Nearly all the ice crystals present in the final products are formed in the freezer stage. The ice crystals/water mix continues through the freezer stage where the ice crystals formed increase in size. It is stated that typical manufacture of ice cream and edible ices has the product mix entering the freezer at 5°C and extruded at approximately –6°C where approximately 60% of the final ice structure has been formed. Colder extruder temperature increases the percentage of ice formed.

During the freezer stage the addition of ISP alters the shape and size of the ice crystals; with crystals produced with the addition of ISP being rod shaped rather than the usual round shape. The resultant smaller rod shaped ice crystals produce a product from the extruder that is firmer and has higher viscosity.

## 5.2 Proposed food use

The Applicant proposes to use ISP to alter the properties of a number of ice creams and edible ice products, some of which may be new or unique compared to those that are currently available or possible with present technology and ingredients. The Applicant has stated the products they wish to use ISP for include ice creams, frozen yoghurts and frozen fruit and/or vegetable juices and drinks.

As discussed above, ISP 'binds' to and influences the growth and structure of the developing ice crystals during the production of such products. This different ice structure alters the properties of the food products. According to the Applicant, one important advantage is that the frozen ice products have improved resistance to melting which is a major advantage against temperature abuse and also allows the development of new innovative products. For food products based on ice, addition of ISP also has important impacts on the sensory properties of the resultant ice products. Such altered sensory properties include resultant hardness, brittleness, alterations to mouth-feel, and flavour and colour delivery. Flavours and colours are not so easily drawn out of the ice crystal structure by a consumer of a frozen ice product, as the new altered ice structure impedes this and allows for more even distribution.

The Applicant states another possible advantage that the use of ISP offers is the commercial production of new innovative products with consumer benefits. Such new products include consumer acceptable low/zero fat products, products with higher fruit content and products with low added sugar content. The altered ice structure provides opportunities to develop such products due to the altered physical properties, texture and mouth-feel.

The ISP technology is different to that currently used in ice cream manufacture where stabilisers (food gums) and emulsifiers are used to slow ice cream melt, and alter mouth-feel and texture of products.

## 5.3 Risk Assessment

## 5.3.1 Safety assessment

The commercial ISP preparation is a mixture of functionally active ISP, an inactive form of ISP, proteins and peptides from common baker's yeast, as well as sugars, acids and salts commonly found in foods.

The safety assessment considered a number of factors including: history of use; the origin, function and stability of the gene transferred to the production organism; a characterisation of the functional protein present in the ISP preparation; and the potential for the ISP preparation to be either toxic or allergenic in humans. The detailed Safety Assessment Report is at **Attachment 4.** 

Humans have previously been exposed to ice structuring proteins in the diet through the consumption of certain fish and vegetable species. ISP is present in the blood of ocean pout, a species of cold-water fish found off the northeast coast of North America, that is harvested commercially for human food. Food-grade yeasts are used widely in the manufacture of beer, wine, and for production of enzymes including those used in cheese manufacture. The production organism for ISP is baker's yeast (*Saccharomyces cerevisiae*), which has a long history of safe use in the leavening of bread.

A synthetic gene encoding an ISP identical to the protein from ocean pout was introduced into the genome of baker's yeast. The gene sequence was optimised to improve production and expression of ISP in yeast. The gene cassette did not contain any antibiotic resistance marker genes or bacterial DNA.

The active protein, ISP type III HPLC 12, consists of a known sequence of 66 amino acids. Studies on its properties and physical structure have been published. Biochemical analysis of the yeast-derived ISP confirmed that the protein is the same as the native ISP from ocean pout. Bioinformatic analyses indicate that ISP is highly characteristic of other fish ice structuring proteins but shows little similarity with that of any other proteins, in particular known toxins or allergens, including fish allergens.

A number of studies were conducted to examine the potential toxicity of ISP and to determine whether ISP is likely to act as an allergen in humans.

The results of a 13-week sub-chronic rat feeding study using a concentrated form of the ISP preparation from yeast showed no treatment related adverse effects at a range of doses up to 580 mg/kg/day, the highest dose level that could be tested on rats.

The genotoxicity of ISP was assessed using standard *in vitro* and *in vivo* assay systems. The results of these experiments were negative.

A number of studies were conducted to assess the potential allergenicity of ISP. The experimental approach was based on the most recent internationally accepted guidelines for evaluating the potential allergenicity of novel proteins expressed in genetically modified foods<sup>1,2</sup>

The results of these tests showed:

- no primary sequence or structural similarities between ISP and known protein allergens, including fish allergens;
- no *in vitro* binding to ISP of sera from fish allergic individuals using RAST;
- no *in vitro* histamine release from basophils of fish allergic individuals;
- no positive *in vivo* reactions to ISP in fish allergic individuals using skin prick testing;
- no antibody binding of sera from fish allergic individuals to the ISP preparation using Western blots; and
- ISP is readily digestible *in vitro* in simulated gastric conditions, and would be susceptible to proteolytic breakdown by intestinal enzymes such as trypsin.

Furthermore, there was no significant antibody response in human volunteers following ingestion of 16.3 mg of ISP daily for 5 days per week for eight weeks, as measured by ELISA and RAST. The selected amount corresponded to an estimate of ISP intake for 90<sup>th</sup> percentile consumers in the US. These results indicate that ISP is not likely to be any more immunogenic than the majority of dietary proteins.

Based on the results of extensive testing for toxicity and potential allergenicity and the biochemical, bioinformatic, animal, human, and *in vitro* analytical data presented in this application, ISP preparation is not toxic in animals and is not considered likely to be allergenic in humans, even in fish-sensitised individuals.

To further support their submitted data, the Applicant provided a separate independent assessment on the potential allergenicity of ISP, after the Draft Assessment report was released. This additional information is a summary of the various issues investigated by the three allergenicity experts on the US GRAS Expert Panel (see **Attachment 6**). Their report concludes that ISP does not possess any characteristics that would indicate it is likely to be allergenic in humans.

The Applicant also provided some post-market information to FSANZ in response to an enquiry about whether any allergen episodes or concerns had been reported following the commercial sale in the US of products manufactured with ISP. Of 26 million units sold in the USA in 2003 and 2004, there had been two consumer contacts related to possible peanut allergy but not to fish allergy.

\_

<sup>&</sup>lt;sup>1</sup> FAO/WHO (2001). Evaluation of allergenicity of genetically modified foods. Report of a Joint FAO/WHO Expert Consultation on Allergenicity of Foods Derived from Biotechnology. 22-25 January, 2001. Rome, Italy. <sup>2</sup> Codex Alimentarius Commission (2002). Report of the third session of the Codex *ad hoc* Intergovernmental Task Force on Foods Derived from Biotechnology. Alinorm 03/34.

## 5.3.1.1 Conclusion

No potential public health and safety concerns have been identified in the assessment of safety and potential allergenicity of the ISP preparation from yeast. On the basis of the data provided in the present Application, and other available information, the ISP preparation derived from fermentation of GM baker's yeast can be considered safe for human consumption.

## 5.3.2 Dietary exposure assessment

A dietary exposure assessment was undertaken to estimate dietary exposure to ISP for the Australian and New Zealand populations (Dietary Exposure Assessment Report at **Attachment 5**). The maximum ISP usage concentration of 0.01% (100 mg/kg) as stated in the Application was used for the dietary modelling, though typical concentrations are stated to be 0.005%. The population sub-groups examined were the whole population (2 years and above for Australia; 15 years and above for New Zealand), toddlers (2-4 years for Australia), primary school aged children (5-12 years for Australia), and teenagers (13-19 years for Australia; 15-19 years for New Zealand). Food consumption data based on the 1995 National Nutrition Survey (NNS) and 1997 New Zealand NNS were used to estimate ISP dietary exposure. FSANZ acknowledges the age of the data in these Surveys but maintains that there are a number of conservative assumptions made in the modelling which ensures that exposure has not been underestimated and their use is still appropriate. This is further discussed in section 5.6.7.1.

The estimated mean dietary exposures for consumers of ISP for Australia were:

- 12 mg/day for the whole population aged 2 years and above;
- 8 mg/day for toddlers aged 2-4 years;
- 13 mg/day for primary school aged children aged 5-12 years; and
- 17 mg/day for teenagers aged 13-19 years.

The estimated mean dietary exposures for consumers of ISP for New Zealand were:

- 10 mg/day for the whole population aged 15 years and above; and
- 15 mg/day for teenagers aged 15-19 years.

The 95<sup>th</sup> percentile dietary exposures for consumers of ISP for Australia were estimated as:

- 33 mg/day for the whole population aged 2 years and above;
- 23 mg/day for toddlers aged 2-4 years;
- 34 mg/day for primary school children aged 5-12 years; and
- 49 mg/day for teenagers aged 13-19 years.

The 95<sup>th</sup> percentile dietary exposures for consumers of ISP for New Zealand were estimated as:

- 26 mg/day for the whole population aged 15 years and above; and
- 38 mg/day for teenagers aged 15-19 years.

Of the population groups assessed, teenagers from both countries (aged 13-19 years for Australia and 15-19 years for New Zealand) had the highest estimated dietary exposures to ISP (in mg/day). When estimated mean dietary exposures are considered in mg/kg bodyweight (bw)/day, Australian toddlers aged 2-4 years have the highest dietary exposures to ISP.

The US dietary modelling results reported in the US GRAS Expert Panel Report gave the highest consumers of products potentially containing ISP as males aged 13-20 years. The calculation of the 90<sup>th</sup> percentile daily consumption of ISP for these consumers was 0.33 mg/kg bw/day, which converts to 16.5 mg/day (for 50 kg body weight) which is comparable to the FSANZ conservative modelling results.

#### 5.3.3 Risk characterisation

The Applicant advises that the typical level of ISP in consumer products will be 0.005% (50 ppm), with the maximum concentration for possible future uses of 0.01% (100 ppm). The dietary exposure assessment performed by FSANZ of the 95<sup>th</sup> percentile exposures for teenagers for Australia and New Zealand produces figures of 0.9 mg/kg bw/day (teenagers aged 13-19 years) and 0.6 mg/kg bw/day (teenagers aged 15-19 years) respectively. This conservatively assumes a use level of 0.01%, that all ice cream and edible ices contains ISP, and that the body weight is 60 kg.

The dietary modelling performed by FSANZ and summarised above, using similar assumptions of maximum usage concentrations calculated the highest exposure to be for toddlers aged 2-4 years in Australia, with a 95<sup>th</sup> percentile of consumption of 1.3 mg ISP/kg bw/day.

Commercial ISP preparation is a solution of proteins – ISP (active component), glyco-ISP (inactive component), proteins and peptides from baker's yeast and sugars, acids, and salts commonly found in food. Free ISP isolated from fish is not glycosylated, while commercial product contains a mixture of both free ISP and glyco-ISP. The safety assessment has focused primarily on the potential toxicity and allergenicity of the ISP protein itself. In evaluating these safety parameters, consideration was given to the history of its presence in the human diet primarily from consumption of fish, and the body of scientific evidence to show that ISP is not toxic and is very unlikely to be allergenic. The highest dose that could be tested in the 13-week rat toxicity study, 580 mg ISP/kg body weight/day by gavage, showed no adverse effects.

Based on the dietary exposure assessment, the 95<sup>th</sup> percentile exposure for the highest consumers (Australian toddlers aged 2-4 years, being 1.3 mg/kg bw/day) is substantially below the highest dose level tested in animals (being 580 mg/kg bw/day), which showed no adverse effects.

On the basis of the available data (chemical, biochemical, toxicological and allergenicity) and its intended low level of use in food as a processing aid in frozen products such as ice cream, ISP does not raise any safety concerns.

## 5.4 Relevant international or national regulatory standards

There is no Codex Alimentarius Commission standard that covers ice structuring proteins. The Joint FAO/WHO Expert Committee on Food Additives (JECFA) has not evaluated ISP.

The US FDA (Food and Drug Administration) has accepted this specific ISP as a food ingredient which is Generally Recognized As Safe (GRAS). Commercial ice creams and edible ices treated with ISP have been sold in the USA since June 2003. The Applicant's US FDA GRAS notification, including the conclusion from the expert panel along with the letter of no objection (GRAS notice no. GRN 000117) is supplied in the Application. The GRAS expert panel summary suggested that ISP may be identified on the ingredients label of final products as the common or usual name (that is 'ice structuring protein'). The Applicant confirmed that this labelling is used for product treated with ISP in the USA and the Philippines.

The US GRAS system comes under section 170.30 – Eligibility for classification as generally recognized as safe (GRAS) in the Code of Federal Regulations. GRAS is used '...to evaluate the safety of substances directly or indirectly added to food.' The US system of GRAS is different to the Code.

ISP has also been approved for use in Hong Kong, Mexico, the Philippines and Indonesia. Commercial product containing ISP is sold in the USA and the Philippines (approximately 40 million units have been sold in 2003 and 2004) with no public health and safety or allergen episodes reported. The Applicant is also applying for approval in a number of other countries.

## 5.4 Labelling issues

There are a number of relevant labelling issues for this Application, which could arise from regulating ISP as a processing aid. These include consideration of labelling for processing aids which are produced using gene technology and labelling for foods derived from substances that may cause adverse reactions.

FSANZ is proposing to review the labelling section of the Code, that is Part 1.2 – Labelling and other Information Requirements.

The following sections outline the relevant labelling issues for the different aspects of this Application.

## 5.4.1 Processing aid

Clause 3 (d) of Standard 1.2.4 – Labelling of Ingredients, exempts processing aids from ingredient labelling requirements. However, there are other possible labelling requirements relevant for this Application that must be considered. Clause 4 of Standard 1.2.3 – Mandatory Warning and Advisory Statements and Declarations, requires the labelling of substances that may cause adverse reactions to food (see section 5.5.2). Standard 1.5.2 – Food Produced using Gene Technology requires labelling for processing aids or food additives produced using gene technology if the food contains novel DNA and/or novel proteins (see section 5.5.3).

## 5.4.2 Allergen labelling

Clause 4 – Mandatory declaration of certain substances in food of Standard 1.2.3 requires the presence of 'fish and fish products' in a food to be labelled.

The relevant section of Clause 4 of Standard 1.2.3 is provided below.

## 4. Mandatory declaration of certain substances in food

- (1) The presence in a food of any of the substances listed in the Table to this clause, must be declared in accordance with subclause (2), when present as
  - (a) an ingredient; or
  - (b) an ingredient of a compound ingredient; or
  - (c) a food additive or component of a food additive; or
  - (d) a processing aid or component of a processing aid.

#### Table to clause 4

Cereals containing gluten and their products, namely, wheat, rye, barley, oats and spelt and their hybridised strains other than where these substances are present in beer and spirits standardised in Standards 2.7.2 and 2.7.5 respectively

Crustacea and their products

Egg and egg products

Fish and fish products

Milk and milk products

Peanuts and soybeans, and their products

Added Sulphites in concentrations of 10 mg/kg or more

Tree nuts and sesame seeds and their products

ISP is not a fish or fish product. As it is produced from yeast there is no requirement to label under the requirements of Clause 4 of Standard 1.2.3. It is also considered to be false and misleading if labelling occurs which states or implies that the product contains fish or a product from fish. The Applicant also asserts that there are no allergenicity concerns with ISP, although it is identical to a protein from a fish source. FSANZ has assessed this aspect as part of the Safety Assessment Report (**Attachment 4**). The Safety Assessment Report confirms that ISP itself is not allergenic but the yeast extract was allergic for several fishallergic people tested. Yeast allergenicity is not considered a food safety issue, nor is there a requirement of the Code for yeast allergen labelling within Standard 1.2.3. Severe reactions to yeast ingestion are extremely rare, despite extensive exposure to common foods containing yeast. Most individuals allergic to yeast appear able to tolerate foods containing yeast<sup>3,4</sup>.

## 5.4.3 Gene technology labelling provisions

Division 2 – Labelling etc of food produced using gene technology in Standard 1.5.2 – Food Produced using Gene Technology, requires that processing aids and food additives be labelled where novel DNA and/or novel protein from the processing aid or food additive remains present in the food to which it has been added.

Division 2 of Standard 1.5.2 states that:

**novel DNA and/or novel protein** means DNA or a protein which, as a result of the use of gene technology, is different in chemical sequence or structure from DNA or protein present in counterpart food which has not been produced using gene technology.

<sup>&</sup>lt;sup>3</sup> Kortekangas-Savolainen, O., Savolainen, J., Lantto, R. and Kalimo, K. (1994) Immediate hypersensitity to bakery, brewery and wine products in yeast-sensitive atopic dermatitis patients. *Clin. Exp. Allergy*, **24**:836-842. <sup>4</sup> Savolainen, J., Kortekangas-Salolainen, O., Nermes, M., Viander, M., Kiovikko A., Kalimo K. and Terho E.O. IgE, IgA, and IgG responses to common yeasts in atopic patients. *Allergy* **53**:506-512.

ISP is stated by the Applicant and is shown to be the same as the protein found in ocean pout, which is a fish consumed by humans, although the ISP of this Application is derived from yeast. Because the ISP protein of this Application is nature identical to the counterpart protein found in nature it is not a novel protein under this definition and would not need to be labelled under this provision of the Code. This situation is an analogous case to that of chymosin, which is an enzyme used in cheese manufacture. Chymosin can be derived from both natural sources and from genetically modified sources but the chymosin enzyme is identical in both cases and the enzyme from the genetically modified source does not need to be labelled under the requirements of Standard 1.5.2. The situation with chymosin is the same for other enzymes derived from genetically modified sources which are identical to their conventional counterparts, which also do not need to be labelled, even if present in the food, provided they are used as processing aids and are not performing an additive function in the final food.

#### 5.6 Issues addressed from submissions

To limit duplication the issues raised in submissions to both the Initial Assessment Report and Draft Assessment Report have been combined and addressed under their topic headings below. The submissions are summarised in **Attachment 2** – Summary of Submissions.

## 5.6.1 Processing aid or food additive?

There have been a variety of responses to the issue of whether ISP should be regulated as a processing aid (as the Applicant contends) or as a food additive.

A number of submitters argued that ISP is functioning more as a food additive than a processing aid for the purposes requested in the Application. That is, the protein may have a continuing technological function in the final formed ice product.

A submitter contends that ISP is expected to still be able to perform its function of modifying ice crystal formation during a thaw/freeze cycle, as it will have not been inactivated, which is often the case with processing aids.

Other aspects raised in the submission arguing that ISP is more comparable to being a food additive than a processing aid are:

- It is not removed, inactivated or destroyed after it has performed its technological function.
- It is still present in the final food in exactly the same quantity originally added.
- It is added at similar levels to food additives that are currently added for a similar purpose such as stabilisers (usually food gums) and emulsifiers.

A submitter mentioned that ISP can be considered a food additive, even if it is having only a minor technological function in the final food and therefore needs to be labelled in the ingredients list.

A submitter states that currently stabilisers and emulsifiers are traditionally used in ice cream manufacture to alter the ice cream texture and mouth-feel, and that these products are considered food additives. The submitter suggests that ISP is performing a similar function and should also be considered a food additive and not a processing aid.

A different view was proposed by a submitter, believing ISP fulfils the requirements of a processing aid since it is performing its technological function during the freezing process (manufacture of the ice products) and has no technological function in the final food. That is, ISP induces a physical reaction during the freezing process that modifies the ice crystal structure. The altered ice crystal structure provides the changes in texture, flavour and colour retention. The enhanced stability occurs because of the action of ISP to alter the ice crystal structure during processing and is not due to the presence of ISP in the final product.

Five of the nine submitters to the Draft Assessment do not believe ISP should be approved as a processing aid for the proposed purpose, but believe it should be considered, and therefore approved, as a food additive.

The issue of melt/refreeze cycles, where it is expected that the presence of ISP in the products will assist this process was raised by a number of submitters. These submitters believe if ISP has a function in cycling through these melt/refreeze stages then it behaves as a food additive, not a processing aid.

Two submitters who believe ISP acts as a food additive, indicate a new category of food additive should be created in Schedule 5 – Technological functions which may be performed by food additives, of Standard 1.3.1 to incorporate ISP. They do not consider the existing list to be exhaustive, and should be expanded as required.

One submitter states that the US FDA GRAS letter of no objection identified ISP as a texturiser, so indicating it should be considered as a food additive.

## 5.6.1.1 Discussion

FSANZ's decision is that ISP acts as a processing aid and not a food additive. This opinion was also confirmed by external expert advice.

A decision of whether ISP acts as a processing aid or a food additive needs to be made on the definitions of both made in the Code, not definitions in other countries.

The definition of a food additive in the Code is taken from the Purpose section of Standard 1.3.1 – Food Additives.

A food additive is any substance not normally consumed as a food in itself and not normally used as an ingredient of food, but which is intentionally added to a food to achieve one or more of the technological functions specified in Schedule 5.

The definition of a processing aid is taken from clause 1 of Standard 1.3.3 – Processing Aid.

processing aid means a substance listed in clauses 3 to 18, where –

- (a) the substance is used in the processing of raw materials, foods or ingredients, to fulfil a technological purpose relating to treatment or processing, but does not perform a technological function in the final food; and
- (b) the substance is used in the course of manufacture of a food at the lowest level necessary to achieve a function in the processing of that food, irrespective of any maximum permitted level specified.

ISP performs its function during processing but not in the final food so should be considered a processing aid not a food additive.

ISP is used to perform its technological purpose during the processing of the ice products and is not clearly performing any of the listed technological functions of food additives in Schedule 5 of Standard 1.3.1. The altered physical properties of the ice products would not be apparent if ISP was added after manufacture of the products. The altered properties are not due to the presence of ISP by itself, but the effect ISP has on the ice structure formation during processing.

The Applicant, in their submission, made comments addressing the thaw/freeze cycle. They state that products produced using ISP are more resistant to melting and temperature abuse due to the greater stability of the altered ice structure. However, if the product totally melts, the ISP will not function to form the original ice structure if the product is subsequently refrozen, so it does not have the capacity to recycle through a melt/freeze cycle. If a product melts, and the ice structure formed during processing is lost, the product will not return to that structure upon re-freezing as the essential process condition will have been lost. ISP does not have this sort of functionality which a number of submitters assumed it has. This is discussed further in **Attachment 3** – Food Technology Report.

ISP performs its technological function in a different way to that of the additives acting as stabilisers and emulsifiers, which are traditionally used to alter sensory and melt properties of frozen ice products. Stabilisers (often food gums) alter the viscosity of the ice cream matrix (including water, fats, sugars and flavours; not the frozen ice) and slow down diffusion during melting. In this case the stabilisers are performing their function in the final food and not during processing.

Emulsifiers in ice cream manufacture act to improve the mixing of different phases (water and fats) making them miscible and preventing the different phases separating out. Emulsifiers are important to ensure air bubbles are stabilised in ice cream mixtures where added air is used.

These two food additive classes have quite different mechanisms on the molecular level to that of ISP. Stabilisers and emulsifiers do not have an effect on the ice crystal structure. The final effect may well be similar, that is amending final product texture, mouth-feel and melt properties, but the process is different.

A more complete explanation of how ISP functions as a processing aid during the manufacture of ice cream and edible ice products and how this technology differs from that using stabilisers and emulsifiers as food additives to achieve similar effects is contained in **Attachment 3** – Food Technology Report.

If ISP was considered a food additive and did not fit into one of the existing food additive functions in Schedule 5, adding a new food additive category could be considered. However this discussion is not required for this Application as ISP is considered a processing aid for the proposed purpose, and not a food additive.

The use of the term 'texturiser' in the US FDA GRAS notice relating to ISP does not mean that ISP is considered a food additive by the FDA. The US system of GRAS is quite different to the Code. There is no food additive category of 'texturiser' in Schedule 5 of Standard 1.3.1 of the Code.

Restating the main argument around this issue, ISP is believed to be a processing aid for the proposed purpose, rather than a food additive. The determination needs to be made on the basis of definitions of both contained within the Code. The difference is distilled down to whether ISP performs a technological function during manufacture and processing (a processing aid) or whether it performs a technological function in the final food (a food additive). ISP performs its function during processing of ice cream and edible ice products where it alters the ice crystal structure, and does not have any function in the final frozen products. The stability and altered properties are achieved by the different crystal structure produced by the action of ISP during the freezing process, not by any food additive function in the final product. ISP does not have functionality in melt/refreeze cycles.

## 5.6.2 Novel DNA/protein aspects

A submitter thought the comparison between the enzyme chymosin and the ISP protein may not be valid. The submission argued that chymosin is degraded after it has performed its technological function while the ISP protein is unchanged.

An alternative view was expressed by a submitter. That is, ISP is not a novel protein since it is identical to a fish protein which is consumed as part of a human diet, and has been for many years. Therefore it does not come under the labelling requirements of Standard 1.5.2. Along with the situation of chymosin, this submitter believes the ISP situation is analogous to that of a number of enzyme processing aids which are also derived from genetically modified micro-organisms, which are identical to those from non-genetically modified sources and they also do not require labelling under Standard 1.5.2.

Two submitters stated they believed there are consumer choice issues if labelling under Standard 1.5.2 is not required, since this removes consumer's choice to make decisions to not purchase products that contain ingredients derived from genetically modified organisms.

One submitter made the comment that a GMO free claim can not be made for any product containing ISP.

One submitter disputed the comment that ISP is a normal part of the diet since raw fish is not normally consumed and cooking denatures protein. Consumers would have been exposed only to ISP from ocean pout that had been cooked prior to consumption, and so have not previously been exposed to non-denatured ISP protein.

This same submitter believes labelling should be required so that consumers who wish to avoid products that contain components produced using GM technology can do so. They state this is required to prevent misleading and deceptive conduct.

The Applicant, in their submission, made the comment that the situation regarding GM labelling for ISP is similar to that of enzymes produced from genetically modified sources. The source is genetically modified (in this case brewer's yeast which produces the ISP protein) not the protein or enzyme, and the source is not contained in the final food.

## 5.6.2.1 Discussion

FSANZ's decision is that ISP does not meet the requirements of novel DNA/protein within the Code, so therefore does not require labelling.

For an ingredient, processing aid or food additive to be required to be labelled as being produced using gene technology the Code has specific requirements as stated in Division 2 of Standard 1.5.2 – Food Produced using Gene technology. It requires that novel DNA and/or novel protein be present in the food. Novel DNA and/or novel protein is defined in this section of the Code. Since the ISP protein produced from yeast fermentation is identical (has the same chemical sequence and structure) to the ISP protein found in fish, it is not considered a novel protein and does not contain any novel DNA, and therefore it does not need to be labelled under the GM labelling requirements of this Standard.

This is an analogous situation to that of chymosin (or other enzymes sourced from genetically modified micro-organisms). The chymosin sourced from genetically modified sources is identical to that obtained from natural sources, and does not need to be labelled under the requirements of Standard 1.5.2. Cheese is not usually heat processed after the addition of chymosin, so the chymosin is not necessarily degraded. However the important point is whether novel DNA or novel protein is in the final food. The issue of whether ISP is unchanged during processing is irrelevant for labelling purposes, since ISP itself is not considered to be novel.

The situation for consumer choice concerning the identification of food that contains substances sourced from genetically modified organisms is similar to that for many currently approved enzymes produced from genetically modified sources. These issues have been addressed in a recent FSANZ report, Report on the Review of Labelling of Genetically Modified Food, December 2003. This report is publicly available on the FSANZ website<sup>5</sup> or from FSANZ.

FSANZ has also produced a user guide that provides advice on labelling of genetically modified products called 'Labelling Genetically Modified Food' which is also available on the FSANZ website <sup>6</sup>.

The issue of cooking and denaturing the protein is not an issue that relates to novel protein, but has been discussed in section 5.6.3 relating to allergenicity issues.

The comment that a GMO free statement can not be made for any product containing ISP is probably correct. The Applicant has not suggested making any such claims on any product produced using ISP.

## 5.6.3 Allergenicity issues

A number of submitters expressed concern about allergenicity issues.

\_

<sup>&</sup>lt;sup>5</sup> http://www.foodstandards.gov.au/ srcfiles/GM label REVIEW%20REPORT%20(Final%203).doc

<sup>&</sup>lt;sup>6</sup> http://www.foodstandards.gov.au/assistanceforindustry/userguides/index.cfm

Four submitters to the Draft Assessment Report believe ISP needs to be labelled under the allergen labelling requirements of clause 4 of Standard 1.2.3, two made no mention in their submissions, two believe allergen labelling is not required and one thought it unlikely that ISP is allergenic to humans but labelling it as a food additive gives added safety and allows trace back if any allergic reactions occur.

One submitter agrees that the weight of evidence of the various allergen studies presented in the Application and assessed in the Safety Assessment of the Draft Assessment indicates that it is unlikely that ISP is allergenic to humans. However, they wondered if adding ISP to a food matrix may alter the allergenicity. If ISP is considered as a food additive and required to be labelled then consumers who had concern about allergenicity could avoid products containing ISP. Likewise, labelling would allow trace back if consumers had an allergic response.

Three submitters rejected the statement that ISP does not need to be labelled under the requirements of clause 4 of Standard 1.2.3, since it is a product of yeast and not fish. They state since it is identical to a fish protein it should be labelled as a fish protein. To not require this would create a dangerous precedent which they can not support on public health and safety grounds. One other submitter stated that it could be a health and safety issue for people allergic to fish if allergen labelling is not required.

One submitter believes that the evidence provided in the Application that ISP is not a fish allergen is scientifically weak being unpublished, in-house studies and not peer-reviewed, so of negligible scientific value.

## 5.6.3.1 Discussion

FSANZ's decision is that ISP does not meet the mandatory allergen labelling requirements within Standard 1.2.3, and the allergen studies performed have concluded that ISP is not a fish allergen.

More detailed discussion of this topic is contained in the Safety Assessment Report at **Attachment 4**. Not all fish proteins are allergenic proteins, or likely to cause allergic reactions in susceptible consumers. The ISP protein does not belong to one of the allergenic fish proteins groups. Preventing the addition of allergens into the food supply is an important component in the safety assessment of any new substance or ingredient used in food products. A sound science-based approach has been developed to ensure that potential concerns are addressed before novel foods, food additives or processing aids enter the market.

ISP, although identical to a fish protein for the purposes of Standard 1.5.2 is not directly derived from fish but from fermentation of a yeast. ISP is not captured by the mandatory declarations required in Clause 4 of Standard 1.2.3 because it is not a fish product within the meaning of Standard 1.2.3. The Applicant contends, and has provided studies to show, that ISP is not an allergen. Again these allergenicity studies provided by the Applicant have been comprehensively assessed by FSANZ in the Safety Assessment Report. As well the Expert Panel for the US FDA GRAS notification, which contained a number of allergen experts, also concluded that ISP is not a fish allergen.

The Applicant has performed a number of detailed allergenicity studies to assess whether ISP is a fish allergen. These studies indicates that it is not and there are no public health and safety issues with its use.

One submitter that questioned the scientific rigour of the allergenicity studies is incorrect that they have not been published and not peer-reviewed. These studies have been fully published in three peer-reviewed journal articles<sup>7,8,9</sup>, which are contained in the Application and referenced in the Safety Assessment Report. Such studies have strong scientific credibility. As well the US GRAS Expert Panel, which reviewed these allergen studies as stated in the US FDA GRAS notice, concluded that 'ISP preparation is safe for individuals who are allergic to fish, for individuals who have been sensitised to yeast, and for the population as a whole'. Three members of this GRAS panel are experts in food allergy.

Ice structuring protein type III HPLC12 produced by the GM yeast has the same amino acid sequence as the native protein from ocean pout. Fish is known to be a significant concern in terms of food allergies, and therefore the safety assessment of ISP included a detailed evaluation of its potential to cause allergies. This evaluation followed the FAO/WHO (2001)<sup>1</sup> decision tree and guidelines established by the Codex *ad hoc* Intergovernmental Task Force on Foods Derived from Biotechnology<sup>2</sup>.

These are two recent international consensus documents specifically developed to provide a framework for the assessment of potential allergenicity of novel proteins. Both documents acknowledge that the use of animal models is currently at too early a stage of development to generate data useful for risk assessment, and therefore rely on a combination of bioinformatics, biochemical, immunochemical and serological data to allow a prediction of likely allergic risk. This weight of evidence approach is also recommended by the European Food Safety Authority in its Guidance Document of the Scientific Panel on Genetically Modified Organisms for the Risk Assessment of Genetically Modified Plants and Derived Food and Feed<sup>10</sup>.

In this assessment, ISP is not considered a GM food but rather as a protein preparation to be used for a specific technological purpose at very low levels in foods. It therefore has similarities with other proteins, for example enzyme processing aids, used widely in the food industry. In following the FAO/WHO and Codex protocols for assessment of potential allergenicity, the Applicant has comprehensively addressed all of the established requirements set out in these documents. Moreover, the results of these allergenicity studies have been published in the reviewed scientific literature<sup>2</sup>. The tests conducted to assess the allergenic potential of the ISP preparation are summarised in the Table below (from Section 4.4 of Attachment 4 - Safety Assessment Report).

<sup>&</sup>lt;sup>7</sup> Baderschneider, B., Crevel, R.W.R., Earl, L.K., Lalljie, A., Sanders, D.J. and Sanders, I.J. (2002) Sequence analysis and resistance to pepsin hydrolysis as part of an assessment of the potential allergenicity of ice structuring protein type III HPLC 12, *Food and Chem. Toxicol.*, **40**, 965-978.

<sup>&</sup>lt;sup>8</sup> Bindslev-Jensen, C., Sten, E., Earl, L.K., Crevel, R.W.R., Bindslev-Jensen, U., Hansen, T.K., Stahl Skov, P., and Poulsen, L.K. (2001). Assessment of the potential allergenicity of ice structuring protein type III HPLC 12 using the FAO/WHO 2001 decision tree for novel foods. *Food Chem. Toxicol* 41, 81-87.

<sup>&</sup>lt;sup>9</sup> Hall-Manning, T., Spurgeon, M., Wolfreys, A.M. and Baldrick, A.P. (2004) Safety evaluation of ice-structuring protein (ISP) type III HPLC 12 preparation. Lack of genotoxicity and subchronic toxicity. *Food Chem. Toxicol* **42**, 321-333.

<sup>&</sup>lt;sup>10</sup> European Food Safety Authority (2004) Guidance Document of the Scientific Panel on Genetically Modified Organisms for the Risk Assessment of Genetically Modified Plants and Derived Food and Feed, The EFSA Journal, **99**, p 1-94.

The results obtained from these investigations indicate that although ISP is structurally identical to a fish protein, it is no more likely than any other protein in the diet to act as a food allergen.

| TEST   | INFORMATION PROVIDED WITH RESPECT TO   |  |  |  |
|--|--|--|--|--|
|  | Potential to sensitize   | Potential to elicit reactions in sensitized individuals  |  |  |
| Sequence analysis                                  | Identifies similarity to known allergens and classes of proteins containing known allergens. | Identifies short sequences in common with known allergens (possible epitopes). Can provide information for additional serum screening.                                   |  |  |
| IgE binding in vitro  – RAST and RAST inhibition   |  | Indicates whether protein can bind specific IgE that might provoke reactions in individuals with a specific allergy.   |  |  |
| IgE binding in vitro  – Immunoblotting             |  | Indicates whether protein can bind specific IgE and might provoke reactions in individuals with a specific allergy and visualizes implicated proteins.                   |  |  |
| IgE binding in vitro  – Basophil histamine release |  | Indicates whether protein can bind specific IgE and might provoke reactions in individuals with a specific allergy and shows whether binding is biologically meaningful. |  |  |
| Skin prick testing                                 |  | Indicates whether protein could provoke reactions in individuals with a specific allergy.  |  |  |
| Antibody response to ingestion                     | Provides information on immunogenicity of protein.   |  |  |  |
| Pepsin resistance                                  | Ready hydrolysis by pepsin suggests lower probability of sensitization through GI tract.     | Ready hydrolysis by pepsin may indicate low probability of reactions in GI tract.  |  |  |

Because of the prevalence of fish hypersensitivity, particularly in countries where fish consumption is high, fish allergens have been well studied and generally are a component of muscle tissue rather than blood (from which ISP is found in fish). The most extensively characterised fish allergen is Gad c 1, found in fish muscle. Gad c 1 is reported to be remarkably heat-stable and remains resistant to partial proteolysis, properties that are common to many known food allergens<sup>11</sup>. Unlike many other food allergens however, fish allergens appear to be relatively susceptible to degradation during food processing, and therefore canned fish products appear to pose a reduced allergenicity risk.

Antifreeze proteins such as ISP have been found in a wide variety of organisms including many plants, insects and fungi, where protection against freeze damage is necessary. At least 23 species of flowering plants, including a number of edible ones, contain ice structuring proteins.

<sup>&</sup>lt;sup>11</sup> Food Allergy: Adverse Reactions to Foods and Food Additives, 2<sup>nd</sup> Edition, 1997. Eds. Metcalfe, D.E.

Sampson, H.A. and Simon R.A.

Plants in which ice structuring proteins have been found include common food sources such as oats, rye, barley, wheat, carrot and potato. In many instances the proteins are located in the edible parts of the plant that are consumed raw. In addition, given that dosage is a known factor in sensitisation to food allergens, the very low levels (0.005% - 0.01%) of exposure to ISP that would occur from food uses proposed in this Application are unlikely to lead to sensitisation.

The Applicant also provided data (conforming to FAO/WHO and Codex guidelines) on the fate of ISP from normal digestion. The digestibility of ISP was tested in simulated gastric conditions by incubation at 37°C with the enzyme pepsin over a range of time points, and breakdown products were measured by a number of detection methods. Moreover, these results, showing that ISP was readily hydrolysed by pepsin, were published in peer-reviewed literature<sup>7</sup>.

Finally, a human ingestion study providing an evaluation of potential immunogenicity was considered by FSANZ. As such studies are not part of the regimens of the FAO/WHO and Codex guidelines (see section 4.4.3 of Attachment 4 - Safety Assessment Report), they are regarded only as supplementary data supporting the safety of ISP. The Applicant advises that this study was reviewed by an expert panel consisting of toxicologists and food allergy specialists and is intended for publication in the near future.

Since the Application was submitted and their allergen tests have been performed the Applicant has become aware of a recent reference that indicates that food protein allergens belong to a limited number of protein families<sup>12</sup>. The Applicant states that ISP does not belong to any of these protein families that are allergens.

FSANZ reiterates that ISP does not need to be labelled under the fish allergen labelling requirements contained in clause 4 of Standard 1.2.3. This is because it is not a 'fish or fish product'. Also allergen studies detailed in the Application and assessed by FSANZ have enabled it to conclude that it is unlikely to evoke an allergic reaction in fish-sensitised individuals, or to sensitise potentially susceptible individuals in the wider population.

## 5.6.4 Labelling issues

Labelling requirements for the use of ISP to produce ice cream and edible ices was raised as an issue in a number of submissions. As stated in section 5.6.1 above there was discussion about whether the protein should be considered a processing aid or food additive for the proposed purpose of the Application. This decision has labelling implications as food additives are required to be labelled, while in general processing aids are not (section 5.5.1).

The issues raised in submissions specifically relating to GM labelling or allergen labelling have been discussed in the above sections (section 5.6.2 and 5.6.3 respectively). Some submitters also raised more general labelling issues, that are discussed in this section.

A submitter believed that if the protein is considered a food additive then the proposed labelling name 'ice structuring protein' is rather unique and if used by itself may not comply with the requirements of the Code.

\_

<sup>&</sup>lt;sup>12</sup> Breitender, H. and Mills, ENC (2005) Molecular properties of food allergens. *J. Allergy and Clinical Immunology*, **115(1)**:14-23.

A further statement was made that if ISP is considered a processing aid and is not therefore labelled on products, consumers would be denied a choice, whether to purchase the product containing ISP or not.

Another point raised was that the US GRAS expert panel for this product recommended that the protein should be identified on the ingredients label of final products as its common or usual name (that is 'ice structuring protein').

One submitter, who already stated they believed ISP should be considered a food additive and therefore requires labelling, thought that the most informative name should be used so 'ice structuring protein' is valid. Using this name would indicate to consumers that there is an additive/(ingredient) which is not familiar and they can find out more information from the manufacturer. Additive labelling enables consumers to avoid any product containing ISP to do so if they wish. The submitter also states that at a later date ISP may be given a food additive number (an International Numbering System (INS) number which is assigned by Codex) which could then be used for labelling purposes.

A submitter believes labelling is required to provide informed choice for consumers. Labelling will prevent misleading or deceptive conduct. Meeting the requirements of allergen and GM labelling allows consumers who wish to avoid fish allergens or fish for whatever reasons, or to avoid products containing components produced using gene technology, can do so.

The Applicant, in their submission, stated they believe that labelling was a key issue which they recognised from some submissions to the Initial Assessment Report. They believe ISP is a processing aid and they understand that there are two situations which require processing aids to be labelled; these are allergen and GM requirements which they consider ISP does not meet. They suggest that there should be a third labelling condition for processing aids, being for the perceived need for consumers to be informed. The Applicant suggests that ISP could be considered such a processing aid.

## 5.6.4.1 Discussion

FSANZ decided that ISP did not require specific labelling.

Standard 1.2.4 – Labelling of Ingredients, covers the declaration of food additives on labels in Clause 8 and would apply if ISP were to be regulated as a food additive in Standard 1.3.1. If a food additive cannot be classified in one of the prescribed classes of food additives, then it needs to be listed by its prescribed name. If it can be classified as one of the classes (such as firming agent or stabiliser) then it needs to be labelled with the name of the class followed by the additive's specific name in brackets (or an INS number, if applicable).

The US GRAS expert panel report for ISP stated that the protein 'may be' identified on labels by the common or usual name of 'ice structuring protein'. The relevant extract relating to labelling is:

The ISP type III preparation covered by this GRAS evaluation may be identified on the label of frozen novelties simply by the common or usual name declared in the designation of ingredients pursuant to 21 CFR 101.4 (e.g., "ice structuring protein"). There is no need for commercial products to be labeled with the word "fish" or any other designation as a condition of safe use.

FSANZ has confirmed with the Applicant that commercial product produced using ISP in the USA and the Philippines is labelled with 'ice structuring protein', although this is not a mandatory requirement. The Applicant confirmed that a similar labelling approach could be followed if ISP were approved for use in Australia and New Zealand. That is that the Applicant could voluntarily label product containing ISP with the words 'ice structuring protein' in the ingredients list.

The USA GRAS system is different to the situation in Australia and New Zealand. The US GRAS system evaluates the safety of substances directly or indirectly added to food.

The issue of whether ISP should be labelled as 'ice structuring protein' and if that is helpful to consumers is only relevant if ISP is considered a food additive and so requires labelling.

The comment that labelling should be required to provide informed choice for consumers and to prevent misleading and deceptive conduct is only relevant under the labelling requirements contained within the Code. If ISP meets the requirements of fish allergen labelling and/or GM labelling within the relevant sections of the Code then appropriate labelling is required. This is not the case for ISP with the current Code.

A suggestion made by the Applicant of a new third labelling condition (separate to allergen and GM requirements) for processing aids which would be used for ISP to ensure consumers are informed and consumers can check if products contain ISP from the label was considered by FSANZ. This suggestion is not supported by FSANZ as it could mislead consumers into believing that there is a safety issue related to its use, when there is not one. As well it would cause inconsistency in the Code, by treating different processing aids differently and would have implications for a number of other processing aids which currently do not need to be labelled.

Manufacturers can label for the presence of processing aids at any time, even if there is no requirement within the Code to do so. Therefore, the Applicant can label with 'ice structuring protein' in the ingredients list on products produced using ISP, but there would be no regulatory requirement to do so. The Applicant has stated that they are happy to label product produced using ISP with 'ice structuring protein' in the ingredients list. FSANZ will write a statement in the editorial note in clause 14 of Standard 1.3.3 stating that the Applicant has agreed to voluntarily label product containing ISP with 'ice structuring protein', and have information about ISP available to consumers.

## 5.6.5 Appropriate nomenclature

A submitter made the point that ISP is an unacceptable abbreviation and should not be used in documentation, and certainly not on labels or in advertising for any product that contains the protein.

The submitter states that it is not appropriate that if the protein was assessed as a food additive or was required to be labelled on packages that 'ISP' could be used as a name, but probably a more specific term 'ice structuring protein' would need to be used (as is the case in the USA, as recommended by the USA GRAS expert group for this protein).

## 5.6.5.1 Discussion

ISP has been used in FSANZ's assessment reports for brevity, as is usually the case for such assessments of applications. The term ISP was also used to indicate the specific ice structuring protein of the Application, rather than the generic class of proteins that have been given the designation 'ice structuring protein' and have been abbreviated in a number of technical articles as ISP.

The Applicant indicated that the term 'ice structuring protein' would be used if labelling was required or done by the Applicant on food products as is the voluntary practice in the USA and the Philippines.

## 5.6.6 Impacts analysis

The AFGC believed there would be only small impacts in terms of costs to food manufacturers which should be able to be absorbed into their costs. The benefit to manufacturers is that they should be able to produce new innovative products, which should be a benefit to consumers. Consumers should also receive benefits from improved quality products. There may be some cost associated with government agencies if they need to perform analyses if a maximum permitted level is imposed, rather than good manufacturing practice (GMP).

## 5.6.6.1 Discussion

This matter is addressed under section 7 – Impact Analysis.

## 5.6.7 Other issues

Three submissions from jurisdictions repeated comments made in earlier submissions that FSANZ is using out of date 1995 National Nutrition Survey (NNS) data for their dietary exposure assessments, making such assessments unreliable. They support the initiation of a comprehensive national nutrition monitoring and surveillance program to produce more current dietary data.

One submitter made the comment that the US FDA did not make an independent assessment of the GRAS status of ISP, but that it is a self-affirmation.

A comment was made in a submission that approving ISP as a processing aid in the Code would not promote consistency between domestic and international food standards (as is required in FSANZ's section 10 objectives). This is because ISP would not be considered a processing aid under definitions listed in the USA and UK regulations.

## 5.6.7.1 Comment

FSANZ acknowledges that the NNS data are 10 years old. Conducting dietary modelling based on 1995 NNS food consumption data provides the best estimate currently available of actual consumption of a food and the resulting estimated exposure to a food chemical.

It should be noted that while the NNS may not include information regarding food products that are now available in the market, for staple foods such as breads, cereals and milk etc the data derived from the 1995 NNS are likely to still be representative today<sup>13</sup>. Where necessary FSANZ looks for additional data on consumption or market sales/volumes for new foods, however for the purpose of this Application it was not necessary. Another important point is that the dietary modelling utilizes very conservative estimates.

It is true that the US FDA does not make an independent assessment of a GRAS notice. The onus is always on the Applicant to ensure the food components that are the subject of the GRAS notice are safe and comply with all applicable legal and regulatory requirements. This is the situation of all such GRAS notices and is the so called 'self affirmation' GRAS process of the USA. But Applicants need to produce a GRAS notification, usually written by an expert panel (who are experts in relevant areas) to assess the GRAS information to ensure safety. The GRAS notification is required to include relevant documents and information, such as toxicology data, compositional data and exposure assessment. The FDA evaluates each submitted notice as to whether it provides a sufficient basis for a GRAS determination or whether information in the notice or otherwise available to FDA raises issues that lead the agency to question whether use of the substance is GRAS. The FDA's GRAS notice states they have no questions at this stage if they are satisfied with the information provided. For a number of GRAS notices the information provided is not satisfactory and the FDA states that the notice does not provide a basis for a GRAS determination.

FSANZ needs to make a determination on whether ISP acts as a food additive or processing aid under the definitions of both within the Code, not definitions in other countries. Not approving ISP as a processing aid since it would not meet the processing aid definitions of other countries is not an appropriate course of action. FSANZ needs to assess applications for possible new processing aids against the requirements within the Code which regulates food sold in Australia and New Zealand.

While it may be desirable, as much as appropriate, for Australia and New Zealand's food standards to be consistent with other countries there will be times when that is not appropriate. The regulation of processing aids is different across many different countries and the Code but this does not cause trade problems, nor would it in this case. Codex also does not have a processing aid standard. The regulation of processing aids was decided at the time of the review to develop the *Australia New Zealand Food Standards Code*.

## 5.7 Risk management

Section 5.1.3 – Risk characterisation has summarised the risk assessments including the safety assessment and dietary modelling calculations for using ISP to produce ice cream and edible ices. The use of ISP as proposed does not raise any safety concerns. ISP is technologically justified as a processing aid for the proposed purpose (see section 5.3).

ISP functions as a processing aid as it is performing its technological purpose during the manufacturing step of making ice cream and edible ices, and does not perform a technological function of a food additive in the final products. ISP 'binds' to the developing ice crystal structure and modifies it during formation.

<sup>&</sup>lt;sup>13</sup> Cook, T., Rutishauser, I.H.E. and Allsopp, R. (2001) *The Bridging Study: comparing results from the 1983, 1985 and 1995 Australian national nutrition surveys*, Australian Food and Nutrition Monitoring Unit, Commonwealth Department of Health and Aged Care, Commonwealth of Australia, Canberra.

The modified structure of the ice is responsible for the stability of the products containing ISP. This is different to the case of stabilisers and emulsifiers which are used in the traditional method of modifying mouth-feel and slowing product melt, where these chemicals act as food additives since they have a technological function in the final food consistent with Schedule 5 of Standard 1.3.1.

As a processing aid ISP does not need to be labelled in the ingredients list of final foods. ISP also does not meet the labelling requirements for substances that cause adverse reactions to foods (Standard 1.2.3) or foods derived from genetically modified sources (Standard 1.5.2). Food manufacturers can label for processing aids at any time even though it is not mandated in the Code. The Applicant has stated that they are quite prepared to label for the presence of ISP as a processing aid by labelling 'ice structuring protein' in the ingredient's list of product containing ISP.

ISP functions as a processing aid and therefore is most appropriately regulated within Standard 1.3.3 – Processing Aids. ISP is not considered a food additive since it does not perform its technological function in the final food or meet one of the technological functions of a food additive in Schedule 5 of Standard 1.3.1. It is not a stabiliser or a firming agent.

FSANZ proposes to regulate ISP within Table to clause 14 – Permitted Processing Aids with Miscellaneous Functions of Standard 1.3.3 – Processing Aids, giving specific functions of how it can be used, for which products it could be used for and a detailed name of the protein, that is 'Ice Structuring Protein Type III HPLC 12'.

An Editorial note is proposed to be written within clause 14 of Standard 1.3.3 stating that the Applicant has agreed to voluntarily label for the presence of ISP with the words 'ice structuring protein' and have information about ISP available to consumers.

A final drafting requirement is that a specification for ISP should be included in the Code, since it is not covered by any of the monographs (primary or secondary sources listed in clauses 2 and 3) of Standard 1.3.4 – Identity and Purity. The draft variations to the Code are listed in **Attachment 1**.

## 6. Regulatory Options

FSANZ is required to consider the impact of various regulatory (and non-regulatory) options on all sectors of the community, which includes consumers, food industries and Governments in Australia and New Zealand.

There are no options other than a variation to the Code for this Application. Therefore the two regulatory options available for this Application are:

- **Option 1** Not approve the use of ISP in the manufacture of ice cream and edible ice products.
- **Option 2** Approve the use of ISP in the manufacture of ice cream and edible ice products as a processing aid under Standard 1.3.3 and list the specification in Standard 1.3.4.

## 7. Impact Analysis

## 7.1 Affected Parties

The affected parties to this Application include the following:

- 1. those sectors of the food industry wishing to market the food products subject to the Application, specifically companies who wish to produce ice cream and edible ice products;
- 2. consumers; and
- 3. Commonwealth, State, Territory and New Zealand Government agencies that enforce food regulations.

## 7.2 Impact analysis

In the course of developing food regulatory measures suitable for adoption in Australia and New Zealand, FSANZ is required to consider the impact of all options on all sectors of the community, including consumers, the food industry and governments. The regulatory impact assessment identifies and evaluates, though is not limited to, the costs and benefits of the proposed regulation, and its health, economic and social impacts.

The following is an assessment by FSANZ of the costs and benefits of the two regulatory options identified. This is based on information supplied by the Applicant and experience FSANZ has gained from consideration of previous applications.

## Option 1.

Industry:

Cost in terms of restricting innovation in manufacture of new and improved ice cream and edible ice products, especially in comparison to manufacturers in other countries where the technology is approved and has been commercialised

Cost to industry groups in the supply chain of ice cream and edible ice products where new technology is not available to limit losses due to melting of product to produce unacceptable products.

Consumers: Costs in terms of not having access to new and improved ice cream and edible

ice products, with different sensory properties that take longer to melt.

Government: No immediate impact.

## Option 2

Industry:

Benefit to industry allowing the manufacture of new innovative and improved ice cream and edible ice products, especially in comparison to manufacturers in other countries where the technology is approved and has been commercialised. Such possible new products could include low fat, low sugar and higher fruit products.

Benefit to importers and distributors of overseas food products as the product range is extended.

Benefit to industry groups in the supply chain of ice cream and edible ice products where new technology is available to limit losses due to melting of product.

Benefit to food retailers in an increased product range.

## Consumers:

Possible benefit being able to purchase new innovative ice cream and edible ice products with improved sensory properties and improved shelf life of existing products (i.e. the products stay firmer longer and take longer to melt). Some possible new products with consumer benefits are low fat, low sugar and higher fruit products.

Possible cost may be paying a higher price for new premium innovative ice creams and edible ice products.

Possible perceived concern that foreign proteins have been added into ice cream and edible ice products.

Government: There may be a slight cost in terms of any analyses regulatory agencies may need to perform to assess against a maximum permitted level for treated products.

#### Consultation 8.

#### 8.1 **Public consultation**

Public comment on the Initial Assessment Report was sought from 20 October until 1 December 2004. Eight (including one supporting submission from the Applicant providing more information and justifications for the Application) submissions were received. The Applicant plus one other submitter supported the Application. Two submitters rejected the Application while four did not state a position or tentatively supported further evaluation but raised concerns and issues they believed needed to be addressed during further assessment.

Public comment on the Draft Assessment Report was sought from 23 March until 4 May 2005. Nine submissions were received, with two supporting the Application (including the Applicant), while seven did not support it or would support it only if other issues were addressed. Five submitters made the comment that they believed ISP should be considered a food additive not a processing aid. One submitter made the comment that they would support the Application if ISP was approved as a food additive but not a processing aid.

Attachment 2 summarises the submissions received during the first and second round of public comment.

## **8.2** World Trade Organization (WTO)

As members of the World Trade Organization (WTO), Australia and New Zealand are obligated to notify WTO member nations where proposed mandatory regulatory measures are inconsistent with any existing or imminent international standards and the proposed measure may have a significant effect on trade.

There are not any relevant international standards and amending the Code to allow ISP to be approved to manufacture ice cream and edible ice products is unlikely to have a significant effect on international trade. For this reason FSANZ did not notify relevant agencies under the WTO Technical Barrier to Trade (TBT) or Sanitary and Phytosanitary Measure (SPS) Agreements.

## 9. The Decision

Ice Structuring Protein Type III HPLC 12 (ISP) is approved as a processing aid for the manufacture of ice cream and edible ice products. Its approval will be drafted into the Table to clause 14 – Permitted processing aids with miscellaneous functions within Standard 1.3.3 – Processing Aids. The maximum permitted level in foods will be 100 mg/kg. The specification for ISP will be added into Standard 1.3.4 – Identity and Purity.

The draft variation to Standard 1.3.3 – Processing Aids of the Code to permit the use of ISP as a processing aid for the manufacture of ice cream and edible ice products is recommended for the following reasons.

- The safety assessment concluded that there are no public health and safety concerns associated with using ISP as a processing aid for the manufacture of ice cream and edible ice products.
- The use of ISP is technologically justified to alter the properties of ice cream and edible ice products. ISP binds to and influences the growth and structure of the developing ice crystals during manufacture, which alters the physical and sensory properties of the final products.
- The regulatory impact analysis concluded that the direct and indirect benefits to the community, Government or industry outweigh the costs that would arise from a variation to Standard 1.3.3 to permit the use of ISP as a processing aid for the manufacture of ice cream and edible ice products.
- The proposed draft variation to the Code is consistent with the section 10 objectives of the FSANZ Act.
- To achieve what the Application seeks, namely permission to use ISP as a processing aid for the manufacture of ice cream and edible ices, there are no alternatives that are more cost effective than a variation to Standard 1.3.3.

# **ATTACHMENTS**

- Draft variations to the Australia New Zealand Food Standards Code 1.
- Summary of public submissions 2.
- Food technology report Safety assessment report 3.
- 4.
- Dietary exposure assessment report 5.
- Expert opinion on potential allergenicity and safety of ice structuring protein 6.

# Draft variations to the Australia New Zealand Food Standards Code

# To commence: on gazettal

- [1] Standard 1.3.3 of the Australia New Zealand Food Standards Code is varied by –
- 1.1 inserting in the Table to clause 14 –

| Ice Structuring Protein type III HPLC 12 | Manufacture of ice cream and | 100 |
|--|------------------------------|-----|
|  | edible ices                  |     |

1.2 inserting in the Editorial note following the Table to clause 14 –

For Ice Structuring Protein type III HPLC 12 in the Table to clause 14, the manufacturer and patent holder, Unilever, has undertaken to voluntarily label products where the processing aid has been used in the manufacturing process. This labelling will appear on the product as 'ice structuring protein'. Unilever will also have information about ice structuring protein available to consumers.

[2] Standard 1.3.4 of the Australia New Zealand Food Standards Code is varied by inserting in the Schedule –

# Specification for ice structuring protein type III HPLC 12 preparation.

Ice structuring protein type III HPLC 12 preparation is a protein excreted from the fermentation of a genetically modified yeast (*Saccharomyces cerevisiae*) to which a synthetic gene encoding for the protein has been inserted into the yeast's genome.

| Assay                 | Not less than 5 g/L active ice structuring protein type III HPLC 12 |
|-----------------------|---|
| рН                    | 3.0+/-0.5   |
| Ash                   | Not more than 2%  |
| Appearance            | Light brown aqueous preparation                                     |
| Heavy metals          | Not more than 2 mg/L  |
| Microbial limits      |   |
| Total microbial count | <3000 per g   |
| Coliforms             | <10 per g   |
| Yeast and mould count | <100 per g  |
| Listeria sp           | Absent in 25 g  |
| Salmonella sp.        | Absent in 25 g  |
| Bacillus Cereus       | <100 per g  |

# Summary of public submissions

# Round One

| # | Submitter Organisation                  | Name            |
|---|---|-----------------|
| 1 | Food Technology Association of Victoria | David Gill      |
| 2 | New Zealand Food Safety Authority       | Carole Inkster  |
| 3 | Australian Food and Grocery Council     | Tony Downer     |
| 4 | PB Foods Ltd                            | Monica Witsch   |
| 5 | Department Human Service Victoria       | Victor Di Paola |
| 6 | Unilever Australasia                    | Julie Newlands  |
| 7 | Queensland Health                       | Gary Bielby     |
| 8 | Individual                              | Paula Young     |

|                 | Ι =                    | Τ  |
|-----------------|------------------------|--|
| Submitter       | Position               | Comments   |
| Food Technology | Tentative support,     | It supported the Application, but they did have a number of  |
| Association of  | with issues needing to | issues which they believed needed addressing.  |
| Victoria        | be addressed.          | <ul> <li>ISP is not an acceptable abbreviation for the protein and should not be used in any documentation, specifically not on labels or advertising for any food products containing it. Consumers would have no understanding of what ISP is.</li> <li>It argues that ISP has properties that make it more like a food additive than a processing aid.</li> <li>It has a recognised technological function forming the desired ice crystals during manufacture.</li> <li>It is not changed once its function has occurred, in fact it may be able to repeat its function in thaw/freeze cycles.</li> <li>It is not removed/destroyed/inactivated once its function has been achieved.</li> <li>It is still present in the final food in the same quantity as initially added.</li> <li>The levels added are similar to those of food additives used for a similar technological purpose.</li> <li>If it is considered as a food additive then there are labelling issues, that is its presence in food needs to be labelled. However the proposed name of 'ice structuring protein; does not comply with the standard labelling philosophy in the Code, and is rather a unique situation.</li> <li>The US GRAS expert panel supported labelling as 'ice structuring protein' on food containing it.</li> <li>If the Applicant does not label because the product is considered a processing aid then consumer's choice is limited, they will have no way of knowing if ISP has been used and is contained in the product.</li> <li>The argument about novel DNA/protein comparison between ISP and chymosin are believed may not be valid since chymosin is degraded after its technological function is completed while ISP is unchanged, and the DNA/protein is unchanged.</li> </ul> |

| Submitter       | Position              | Comments   |
|-----------------|-----------------------|--|
| New Zealand     | Not specifically      | It believes there are a number of labelling issues which need    |
| Food Safety     | stated, but do have a | resolution.  |
| Authority       | number of issues for  | • It has expressed the opinion that ISP can be considered a      |
|                 | consideration         | food additive, if it is having a minor technological function    |
|                 |                       | in the final food, which then requires labelling in the          |
|                 |                       | ingredients list.  |
|                 |                       | It also suggests that consideration for the presence of fish     |
|                 |                       | protein may require labelling provisions under Standard          |
|                 |                       | 1.2.3 (as ISP is a fish protein sourced from a genetically       |
|                 |                       | modified yeast).   |
| Australian Food | Supports              | The AFGC supports the Application, subject to a satisfactory     |
| and Grocery     | 11                    | safety assessment.   |
| Council         |                       | It expects that ISP will be considered safe due to:              |
|                 |                       | International approvals;   |
|                 |                       | established long-term human consumption;                         |
|                 |                       | • ISP is a simple protein, and as such will be broken down and   |
|                 |                       | digested as any other protein; and                               |
|                 |                       | <ul> <li>other information supplied by the Applicant.</li> </ul> |
|                 |                       | It also made a number of other comments.                         |
|                 |                       | It believes ISP is a processing aid since it is performing its   |
|                 |                       | technological function during the freezing process               |
|                 |                       | (manufacture) and has no function in the final food. The         |
|                 |                       | AFGC states that ISP induces a physical reaction during the      |
|                 |                       | freezing process that, together with the rate of the freezing,   |
|                 |                       | modifies the ice crystal structure that is formed at sub-zero    |
|                 |                       | temperatures. Once this process has occurs, ISP has no           |
|                 |                       | further physical action. The changes in texture and flavour      |
|                 |                       | and colour retention are caused by the altered ice crystal       |
|                 |                       | structure brought about by the action of ISP during              |
|                 |                       | processing, not by its presence in the final food.               |
|                 |                       | Being a processing aid, ISP is exempt from labelling, due to     |
|                 |                       | subclause 3 (d) of Standard 1.2.4.                               |
|                 |                       | • Although identical to a fish protein, ISP is derived from a    |
|                 |                       | genetically modified yeast and so allergen labelling for the     |
|                 |                       | presence of fish or fish products is not required, under         |
|                 |                       | subclause 4 (1) of Standard 1.2.3. A further analogy to that     |
|                 |                       | of chymosin listed in the Initial Assessment Report is that      |
|                 |                       | for other enzyme processing aids derived from genetically        |
|                 |                       | modified sources, which also do not require labelling.           |
|                 |                       | Likewise, though produced from a genetically modified            |
|                 |                       | yeast, ISP is not considered a novel protein since it is         |
|                 |                       | identical to a fish protein, consumed by humans as part of a     |
|                 |                       | diet, so does not come under the labelling requirements of       |
|                 |                       | Standard 1.5.2.  |
|                 |                       | The AFGC recommends broad drafting to ensure permission          |
|                 |                       | to use ISP in the manufacture of ice cream, edible ices,         |
|                 |                       | frozen yoghurt and other potentially new innovative ice          |
|                 |                       | products. They state that frozen yoghurt is not an edible ice    |
|                 |                       | product (but would come under the yoghurt category) so care      |
|                 |                       | with drafting will be required, so as to not exclude some        |
|                 |                       | products which the Applicant may wish to use ISP for. The        |
|                 |                       | same situation may be the case with frozen fruit and/or          |
|                 |                       | vegetable juices and drinks which the Applicant requested        |
|                 |                       | approval for.  |
|                 |                       | • The AFGC suggests ISP should be permitted to GMP, or if        |
|                 |                       | not, after consultation with the Applicant a maximum slightly    |
|                 |                       | above the level of 0.01% stated in the Application to allow      |
|                 |                       | for manufacturing variations and potential use for new           |

| Submitter                                  | Position  | Comments   |
|--|---|--|
| PB Foods Ltd                               | Support Further   | <ul> <li>It believes there will be only minor impacts as costs to manufacturers should not need to be passed onto consumers. Manufacturers should be able to produce new innovative products while consumers should also benefit from improved quality products.</li> <li>There may be minor costs to government agencies if they need to perform analyses to check for maximum limits if such are imposed rather than GMP.</li> </ul>   |
|  | Support further consideration but they have a number of issues and concerns | As a manufacturer of ice cream and dairy products it has an interest in this Application. In summary it supports further consideration of the Application, but it does have a number of issues and concerns which it believes need to be addressed.  • Currently various stabilisers and emulsifiers are added to ice cream to modify ice crystal growth and size which alters ice cream texture and mouth-feel. It states these agents acts as processing aids but they also have a technological function in the final products so act also as food additives. It believes the same is the case with ISP, that is it also has a food additive function in the final food.  • It also has concerns about the allergenicity of ISP, and believe further risk assessment on the allergen aspects be performed.  • It believes ISP should be labelled on the final products.   |
| Department of<br>Human Service<br>Victoria | Do not support the Application  | <ul> <li>It believes ISP is a food additive and can be considered a stabiliser. It believes the protein has an effect upon the texture of the final product, so has a technological function in the final food. Being a food additive it would be required to be labelled.</li> <li>It is declared as an ingredient in the USA.</li> <li>It believes this Application would set a dangerous precedent if a protein that is identical to a protein requiring allergen declaration (fish protein) and produced from a GMO did not require allergen labelling.</li> <li>All possible allergen and intolerance risks should be fully considered.</li> <li>It also believes that not requiring a GMO declaration would also remove consumer choice to those who do not wish to purchase products containing ingredients derived from GMO.</li> <li>It believes this Application appears to be a deliberate attempt to bypass the requirements of the Code.</li> </ul> |
| Unilever<br>Australasia (the<br>Applicant) | Supports  | The Applicant has provided more supporting information for their Application.  Some of this information is new, or an elaboration of earlier justifications. New or expanded issues are as summarised below.  • The technological justification has been expanded to claim further consumer, customer and manufacturer benefits:  o improved product quality with improved cold chain tolerance (less temperature abuse, better shape retention);  o able to produce innovative products with different texture, flavour and structure;  o improved manufacturing efficiencies, during processing (extrusion); and o production of healthier (lower fat, sugar and higher fruit content) products.   |

| Submitter            | Position   | Comments   |
|----------------------|--|--|
|                      |  | <ul> <li>It has provided quite a deal more information explaining how ice cream (and edible ice products) are manufactured and how ISP performs its technological function during manufacture. ISP has no effect on the temperature at which ice forms or the ice content, but it does alter the size and shape of the crystals and so the final ice structure. This information is to continue to justify that they believe ISP behaves as a processing aid for the proposed purpose not as a food additive.</li> <li>It expanded on the justification for believing that ISP does not need to be labelled under Standard 1.5.2.</li> </ul>   |
|                      |  | • It reiterated that it believes ISP is not a novel protein, since it is identical to a fish protein which has a history of safe use. Also it stated the situation is analogous to that for enzymes (including chymosin, as stated in the Initial Assessment) which have been derived from genetically modified organisms which do not require labelling under Standard 1.5.2.   |
| Queensland<br>Health | No position at this stage but made some comments | It stated it neither accepted nor rejected the Application at this stage but will review once the safety assessment (including allergenicity aspects) has been performed.  • However it did point out an inconsistency in the Initial Assessment Report (IAR) justification of ISP acting as a processing aid and the definition of a processing aid in the Code.  The IAR stated (underlined in the submission to highlight the differences):  'For ISP in this Application to be considered a processing aid it needs to be performing its major technological function during the processing or manufacture of the edible ice products and no, or a minor, technological function in the final food'.  While the definition of a processing aid in Standard 1.3.3 includes:  (a) the substance is used in the processing of raw materials, foods or ingredients, to fulfil a technological purpose relating to treatment or processing, but does not perform a technological function in the final food'  • It understands it will be difficult to perform dietary exposure assessments using out of date 1995 data, so it reiterates the call for a new comprehensive national nutrition monitoring and surveillance program to update the data. |
| Paula Young          | Rejects  | Believes consumers have a right to know if a substance that has been produced using genetically modified techniques has been added to food (whether as a processing aid or an ingredient). That requirement for consumer information means the substance so produced should be listed on the label so that consumers can make an informed choice. If the current labelling regulations in the Code do not require this then they should be amended.  |

# **Round Two**

| # | Submitter Organisation                  | Name            |
|---|---|-----------------|
| 1 | Food Technology Association of Victoria | David Gill      |
| 2 | Nestle Australia Ltd                    | Robyn Banks     |
| 3 | New Zealand Food Safety Authority       | Carole Inkster  |
| 4 | Australian Food and Grocery Council     | Kim Leighton    |
| 5 | Department Human Service Victoria       | Victor Di Paola |
| 6 | Australian Consumers' Association       | Clare Hughes    |
| 7 | Queensland Health                       | Gary Bielby     |
| 8 | NSW Food Authority                      | Kelly Boulton   |
| 9 | Unilever Australasia                    | Julie Newlands  |

| Submitter                                     | Position   | Comments  |
|---|--|---|
| Food Technology<br>Association of<br>Victoria | Tentative support, with issues needing to be addressed. Believe acts as a food additive.               | <ul> <li>It agreed that ISP should be approved for use in the manufacture of ice cream and edible ices and for its specification to be listed in Standard 1.3.4.</li> <li>However it does not believe ISP can be considered a processing aid, but should be considered a food additive, such as a stabiliser, or even, at a stretch, a humectant.</li> <li>It believes this since it is expected that ISP has functionality in thaw/refreeze cycles, indicating ISP has a technological function in the final food.</li> <li>It agrees that there is no need for GMO labelling for ISP as the requirements of Standard 1.5.2 are not applicable.</li> </ul>   |
| Nestle Australia Ltd                          | Do not support. Believe acts as a food additive.   | <ul> <li>It believes ISP should be treated as a food additive not a processing aid. One of the main functions of ISP is the preservation of behaviour of the product in the distribution chain. The US FDA GRAS report identified ISP as a texturiser, thus acknowledging that it has a function in the final food.</li> <li>Other methods can be used to also preserve the small ice crystal nature during processing such as altered process conditions or the use of stabilisers which coat the ice crystals, such as carrageenan (which are considered food additives).</li> </ul>  |
| New Zealand<br>Food Safety<br>Authority       | Do not support the Application, but would if ISP was approved as a food additive under Standard 1.3.1. | <ul> <li>It confirms their earlier opinion that ISP should be considered a food additive and not a processing aid. It considers that it has a technological function in the final food, by helping keep products solid at room temperature and it may be able to repeat its function in the freeze/thaw cycle. It does not consider the list of technological functions in Schedule 5 of Standard 1.3.1 is exhaustive and can be expanded as required.</li> <li>Using the term 'ice structuring protein' can be used if it is considered a food additive and requires labelling. Consumers will know the product contains an additive that they are not familiar with and can seek more information about it, or enable them to avoid ISP if they desire.</li> <li>It agrees with the weight of evidence of studies relating to allergenicity indicates that ISP is unlikely to be allergenic to humans. However adding ISP to a food matrix may alter the allergenicity. Labelling as a food additive will enable consumers to avoid ISP if they are concerned about allergenicity, and would allow trace back if consumers do have an allergic response.</li> </ul> |

| Submitter                                 | Position   | Comments  |
|---|--|---|
|   |  | • If ISP is approved as a food additive clarity will be required for any drafting to ensure approval for all products sought by the Applicant is provided, i.e. it is more than just item 3 of Schedule 1 of Standard 1.3.1.  |
| Australian Food<br>and Grocery<br>Council | Supports   | <ul> <li>It noted that the Safety Assessment did not identify any public health and safety concerns and that ISP is safe for human consumption.</li> <li>It agrees with FSANZ's assessment that ISP is not required to be labelled for GM under the requirements of Standard 1.5.2 and that it does not require allergen labelling.</li> <li>It supports the option to approve use of ISP for the manufacture of ice cream and edible ices since it is safe, is recognised and approved for use by a number of other countries (and is recognised as GRAS in the USA) and fulfils a technological function.</li> </ul>  |
| Department     Human Service     Victoria | Do not support. Believe acts as a food additive. | <ul> <li>It believes ISP, if used as indicated, is a food additive not a processing aid. It is not clear to them if the functionality occurs only during manufacture, and is not reversible or if it can reoccur if the product is partially melted and refrozen. Having a greater resistance to thawing seems to indicate a continuing function so should be defined as a food additive.</li> <li>It rejects the argument that ISP does not need to be declared under clause 4 of Standard 1.2.3 because it is derived from yeast and is not a fish product. It believes since ISP is identical to a fish protein this should be declared on the label of any product containing ISP. Not doing so creates a dangerous precedent that they can not support on public health and safety grounds.</li> <li>It believes a GMO free claim can not be made for any product containing ISP.</li> <li>It raises the issue that FSANZ is using out of date NNS data, if using Australian dietary data, or extrapolated overseas data for dietary modelling and is therefore unreliable.</li> </ul>   |
| Australia     Consumers'     Association  | Do not support.                                  | <ul> <li>It believes approving the use of ISP would not meet the needs of consumers to be informed about the GM status or potential allergen situation.</li> <li>It believes the assessment does not meet the section 10 objectives of the FSANZ Act.</li> <li>It believes the evidence that the Applicant has provided that ISP is not a fish allergen is scientifically weak, unpublished in-house studies and not peer-reviewed, and so of negligible scientific value. It believes there could be a health and safety issue for people allergic to fish.</li> <li>It disputes the claim that ISPs are a normal part of the human diet since raw fish is not usually eaten and cooking denatures the protein. It believes that means that ISP is in fact a novel protein since it is produced from yeast not fish.</li> <li>The GRAS situation in the USA is a self affirmation, the FDA has not made an independent assessment themselves.</li> <li>It states there are other food technologies (use of hydrocolloids and different production methods) that can be used to alter the quality of ice cream. There are no consumer concerns about ice cream quality and therefore</li> </ul> |

| Submitter               | Position        | Comments  |
|-------------------------|-----------------|---|
| Submitter               | Position        | <ul> <li>no technological justification for this new technology using ISP.</li> <li>It believes consumers should be able to make informed choices (so labelling should be required) if they wished to avoid products that used GM technology, had fish allergen issues, or any reasons wished to avoid fish or fish products.</li> <li>To prevent misleading or deceptive conduct ISP should be declared on the label, identified as a food produced using GM technology and is a fish protein (potential allergen). It believes if ISP is approved as a processing aid, and thereby avoid labelling this would be misleading or deceptive.</li> <li>It believes ISP is a food additive not a processing aid, as it performs a technological function in the food.</li> <li>It believes that ISP should not be considered a processing aid also because it would not be considered a processing aid under USA (USDA) and UK regulations, so does not promote consistency between domestic and international food standards.</li> </ul>  |
| Queensland              | Do not support. | <ul> <li>It suggests a new category of food additive could be developed to incorporate ISP.</li> <li>It points out differences in the arguments over whether</li> </ul>   |
| Health                  |                 | <ul> <li>ISP is a processing aid or food additive between the Initial Assessment and Draft Assessment.</li> <li>It believes ISP should be declared as a fish protein if it is identical to a fish protein for the requirements of Clause 4 of Standard 1.2.3 (allergen labelling). It believes it would be a dangerous precedent if this does not occur.</li> <li>It has repeated their earlier comment from their Initial Assessment Report submission that FSANZ is using out of date 1995 dietary data for their dietary exposure assessment. It supports the initiation of a comprehensive national nutrition monitoring and surveillance program.</li> </ul>   |
| • NSW Food<br>Authority | Do not support. | • It has considered the Queensland Health submission and concur with their views.   |
| Unilever<br>Australasia | • Supports      | <ul> <li>The Applicant has made a number of additional comments in support of their Application.</li> <li>Regulatory Problem. Whether ISP is a processing aid or food additive needs to be decided on the definitions of such within the Code. It believes ISP is a processing aid since it performs its technological function during manufacture, and does not have a function in the final product. ISP has its function during processing where it influences the size and shape of ice crystals formed. The produced ice structure confers the different properties, not ISP.</li> <li>Risk Assessment. It agrees that the use of ISP does not raise any safety issues.</li> <li>Food Use. The Application seeks the use of ISP in ice cream and edible ice products including frozen yoghurts and frozen fruit and/or vegetable juices and drinks.</li> <li>Other International Standards. As confirmed earlier commercial products manufactured using ISP are available in the USA and the Philippines. When approval was given by these regulatory authorities they did not need to make a decision of whether ISP functions as a processing aid or food additive.</li> </ul> |

| Submitter | Position  | Comments   |
|-----------|-----------|--|
| Submitter | 1 USILION | <ul> <li>The products are labelled with the term 'Ice Structuring Protein'.</li> <li>Labelling. It believes this is the key issue. It states as earlier that ISP is a processing aid. There are only 2 situations in the Code where processing aids need to be labelled, being within Standard 1.2.3 (related to allergen labelling) and Standard 1.5.2 (related to GM labelling) which it believes do not apply to ISP. It understands there were issues raised in earlier public consultation about the need for consumers to be informed about the use of ISP. It therefore suggests that there should be a third labelling condition for processing aids, for the perceived need for consumers to be informed.</li> <li>It provided a comment on the issue of freeze/thaw which was raised in a submission to the Initial Assessment Report. It states that products made with ISP are more resistant to the melting and temperature abuse due to the greater stability of the ice structure.</li> </ul> |
|           |           | <ul> <li>However if the product does totally melt, the ISP will not function to form the same ice structure if the product is subsequently re-frozen.</li> <li>There are other cases where processing aids are not removed from the final product (such as chymosin, lubricants, etc). The question is whether they are performing their technological function in the final food.</li> <li>ISP is not a novel protein or contain novel DNA, so does not need to be labelled under the requirements of Standard 1.5.2. ISP is similar to enzymes produced from genetically modified sources; the protein and the enzyme is not genetically modified, the source is, which is not contained in the food.</li> <li>The Application provided tests assessing allergenicity issues of ISP which the safety assessment has checked and found there were no safety concerns.</li> </ul>  |

# Food technology report

# **General Introduction for Ice Structuring Proteins**

Cells of living organisms are usually irreversibly damaged during freezing causing cell death. Freezing deprives cells of their aqueous medium which they require for functioning, causes ion and solute concentration in the plasma, causes denaturation of biomolecules and can rupture cell membranes (Harding *et al.*, 1999). However a number of various organisms including fish, plants, insects, fungi and bacteria have been identified that are able to survive at temperatures below freezing (Barnett, 2001). Such diverse organisms have been found to contain molecules (essentially proteins and peptides) which assist survival by depressing the freezing point of cell liquids. Over thirty years of research has been performed on these proteins. Such proteins were first identified in 1969, in the blood of fish living in areas where the sea froze (De Vries and Wohlschlag, 1969).

These proteins have been given various names such as antifreeze proteins, ice growth modifiers, thermal hysteresis proteins and now more recently ice structuring proteins (Clarke *et al.*, 2002). The term ice structuring proteins has been proposed because regardless of their source and structure all the proteins bind to and influence the growth of ice crystals.

The term thermal hysteresis is defined as (Harding *et al*, 1999):

the difference between:

- (a) the equilibrium melting point and
- (b) the ice growth temperature, the temperature at which seed ice crystals will grow in the solution.

For pure water the difference is zero, 0°C is the temperature at which ice melts and also when ice crystals grow, i.e. ice forms from solution. Thermal hysteresis proteins have a positive measure of the thermal hysteresis and are greater (300-500 times) than the freezing point depression due to concentration effects of solutes (freezing point depression which is proportional to molar concentration of the solute) (Harding *et al.*, 1999). An example of freezing point depression is the well known use of salt (in reasonably high molar concentrations) to depress the freezing point of water. Thermal hysteresis proteins are therefore able to depress the freezing point to a much greater extent than could be estimated purely from their molar concentration.

#### How ice structuring proteins function

There has been a large amount of research effort and papers written trying to fully understand the mechanism of how ice structuring proteins work to prevent blood and cell fluids freezing. The general understanding has been revealed but not the exact chemistry at the molecular level. A number of general review articles have recently postulated about the mechanism of action of ice structuring proteins (Harding *et al.*, 1999; Barrett, 2001; and Griffith and Ewart, 1995).

The summary of the agreed understanding is that the ice structuring protein 'binds' to the developing ice crystal in one particular axis, so limiting growth in this direction. Also it is believed that ice structuring protein adsorbs preferentially onto a specific face of the developing ice crystal. There is a variety of quite detailed analyses of possible mechanisms for binding. These analyses detail crystal structure geometries and the various proteins' X-ray crystal structures of classes of ice structuring proteins but for the purposes of the Application it is sufficient to know that ice structuring proteins accumulate (if not strictly chemically 'bind') to specific faces of the ice crystal and so alters the growth patterns and growth rates of the ice structures. This alteration also changes the physical properties of the ice products formed by their use in commercial ice products (discussed below). It has been postulated that the adsorption of the proteins on the ice crystal structure is due to favourable intermolecular steric interactions and van der Waals forces. It is also believed that both hydrophobic and hydrophilic interactions are involved.

#### Specific background on the ice structuring protein of the Application

The various ice structuring proteins which have been identified from a variety of different organisms have been classified into different groups which have similar protein structures and properties. For ice structuring proteins isolated from fish varieties the groups have been termed type I, II, III and IV (Crevel *et al.*, 2002). The ice structuring protein of this Application is categorised as a type III protein. Fish type III ice structuring proteins have been found in the following fish: ocean pout, eelpout and wolffish.

The ice structuring protein of this Application was originally isolated and is found naturally in ocean pout (*Macrozoarces americanus*), which is a cold water fish found off the northeast coast of North America, in or near Arctic waters. High performance liquid chromatography (HPLC) extraction of the protein extract identified 12 isoforms. The most abundant and functionally active fraction from *in vitro* ice structuring tests is the isoform which has been labelled by the researchers as ISP type III HPLC 12 and is the protein of this Application. A number of recent references have provided information about this specific protein, relating to sequence analysis and allergenicity (Baderschneider *et al.*, 2002), allergenicity (Bindslev-Jensen *et al.*, 2003) and safety (Hall-Manning *et al.*, 2004).

The ice structuring protein type III HPLC 12 isoform which is the ice structuring protein of this Application will be now abbreviated for convenience for the rest of this report as ISP. The DNA sequencing of ISP has been performed and shown to comprise 66 amino acids in a known sequence with a molecular weight of approximately 7 kDa. The protein is heat tolerant, with an isoelectric point between 6 and 10, is stable between pH 2-12 and is not glycoconjugated (that is the protein is not bound with carbohydrates).

The Applicant does not consider it is acceptable or economic to produce ISP in commercially viable quantities by extracting from the fish, ocean pout, especially since the fish is in danger of being over-fished. Therefore the Applicant produces ISP by fermentation techniques using recombinant baker's yeast (*Saccharomyces cerevisiae*). This utilises a synthetic gene coding for ISP, which is inserted into the yeast. The gene is not identical to that obtained from fish because codon usage is different between fish and yeast. If the gene were taken from the fish the resultant protein obtained from the yeast fermentation would be a slightly different protein. Tests have revealed the obtained protein to be 'nature identical' (in terms of amino acid sequence) to that extracted from ocean pout.

More detailed discussion about the molecular biological and safety aspects, including the genetic stability of the modified yeast, are contained in the Safety Assessment Report (Attachment 4).

The commercial production of ISP from the modified yeast occurs using standard industrial scale batch fermentations, with subsequent isolation using microfiltration, concentration and packaging steps. This is very similar to production processes for commercial enzymes used for food manufacture. The commercial ISP preparation is a mixture of ISP, glycosylated ISP (ISP bound to the sugar mannose), proteins and peptides from the yeast and sugars, acids and salts commonly found in food. The ISP preparation is standardised and stabilised in citric acid buffer.

#### **Technological justification for ISP**

As mentioned in an above section ice structuring proteins affect the growth and structure of ice crystals by directly accumulating or adsorbing (if not strictly chemically 'binding') to the growing ice crystals and inhibiting the crystal growth (particularly in one direction or axis) resulting in modification of the resulting ice crystal size and structure and hence its physical properties. For food products based on ice, addition of ISP also has important impacts on the sensory properties of the resultant ice products. Such altered sensory properties include resultant hardness, thermal stability (resistance to melting), brittleness and alterations to flavour and colour delivery. These aspects were postulated in some of the recent references concerning ice structuring proteins (specifically Griffith and Ewart, 1995 and Clarke *et al*, 2003).

Some of the suggested advantages of using ISP during the manufacture of ice cream and edible ice products are:

- Assist in limiting melt drip of ice products, so providing a longer lasting product for consumers.
- Ensure a firmer product with improved product integrity, which is less affected by temperature fluctuations during the transport chain (i.e. more resistant to temperature abuse).
- The formed ice crystal structure is different, being not as regular and not allowing the easy removal of added flavours or colours from the ice structure. That is, it limits flavours and colours being 'sucked' out of ice products as they are being consumed.
- The changed sensory aspect of the products allows commercially acceptable low fat products to be produced. Sensory aspects of low fat products will be comparable to standard products. Such possible new products are higher quality low/zero fat products, products with higher fruit content and ones with lower added sugar content.
- Wider range of novel textures, and more complicated and intricate shapes are possible.

These postulated aspects are no longer just theories since commercial ice cream and edible ice products containing ISP have been available in the USA since June 2003, and also sold in the Philippines.

ISP is added to the ice cream or water ice mixture where it has no effect until freezing starts. ISP does not affect the quantity of ice present at any given temperature but it does have an impact on the size and shape of the ice crystals formed.

Commercial manufacture of ice cream or edible ices occurs in a standard freezer where cold ice cream or water ice mix enters and is cooled on the cold walls of the freezer. The ice, which forms on the walls, is scraped off back into the mixture. Nearly all the ice crystals present in the final products are formed in the freezer stage. The ice crystals/water mix continues through the freezer stage where the ice crystals formed increase in size. It is stated that typical manufacture of ice cream and edible ices has the product mix entering the freezer at 5°C and extruded at approximately –6°C where approximately 60% of the final ice structure has been formed. Colder extruder temperature increases the percentage of ice formed.

During the freezer stage the addition of ISP alters the shape and size of the ice crystals; with crystals produced with the addition of ISP being rod shaped rather than the usual round shape. The resultant smaller rod shaped ice crystals produce a product from the extruder that is firmer and has higher viscosity (see pictures below in Figure 1 provided by the Applicant in their submission to the Initial Assessment Report).

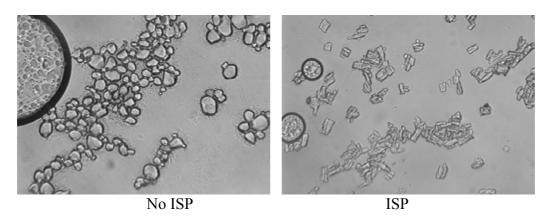


Figure 1: Differences in ice crystal shape in extruded ice cream at  $-5^{\circ}$ C with and without ISP.

After the ice cream has been extruded it is hardened at storage temperatures (-20°C) where the ice crystals grow so increasing the ice content, but no new crystals are formed. The final ice crystal structure of product produced without ISP is quite different to that produced with the addition of ISP during processing (see pictures below in Figure 2, again taken from the Applicant's submission).

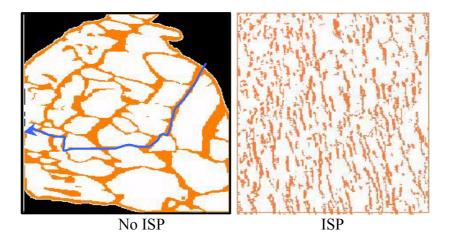


Figure 2: Ice crystal structures in hardened water ice with and without ISP (the dark grey colour is the mixture matrix and white is the ice).

The situation with using ISP is different to the technology traditionally used to alter the physical properties of ice cream and edible ice products including texture, mouth-feel and melt resistance. The traditional method uses food additives called stabilisers (mostly they are food gums) and emulsifiers to alter the properties. Stabilisers alter the viscosity of the ice cream matrix, which modify the gel network at the interface between the ice structure and the water matrix. This increased viscosity slows down the diffusion during melting so slowing down melting effects. Emulsifiers improve the miscibility of two different phases; water and fat in the ice cream mixture. Emulsifiers also improve the stability of air bubbles in mixtures where air is added to ice cream products to improve their properties.

#### Melt/refreeze cycles

The modified ice crystal structure produced using ISP as a processing aid gives greater thermal stability to melting. A question to be answered is whether if product containing ISP melts (or partially melts) and is then refrozen will it reproduce the original modified crystal structure, therefore having melt/refreeze functionality. The Applicant has performed tests and stated that if a product containing ISP melts, and the ice structure formed during processing is lost, the product will not return to the original structure on refreezing, as the essential process condition will have been lost.

The point is illustrated in a number of photographs of frozen water ice products ('icy-poles') supplied by the Applicant, produced with and without ISP that have been partially melted and then refrozen (quiescently, motionlessly) (Figure 3).




Figure 3: Frozen, partially melted and then refrozen 'icy-poles' produced with and without ISP

#### **Specification of ISP**

The Applicant states that there is no international standard for ISP. That is, there is no Codex standard, and JECFA (Joint FAO/WHO Expert Committee on Food Additives) has not assessed ISP.

There is no specification specific for ISP in any of the monographs (primary and secondary sources) within Standard 1.3.4 – Identity and Purity of the Code.

The Application states that specification requirements for the commercial ISP protein preparation are based on those for enzymes within the Food Chemicals Codex 4<sup>th</sup> Edition (2001) (which has now been updated to the 5<sup>th</sup> Edition (2004)) since there is similarity of the production processes (submerged batch fermentations of a microorganism) and use levels in food.

The Application supplied the following specification for the commercial ISP preparation. This will be included in Standard 1.3.4, as a stand-alone specification since there are no specifications covering it in the monographs referenced in Standard 1.3.4.

# Specification for ice structuring protein type III HPLC 12 preparation.

Ice structuring protein type III HPLC 12 preparation is a protein excreted from the fermentation of a genetically modified yeast (*Saccharomyces cerevisiae*) to which a synthetic gene encoding for the protein has been inserted into the yeast's genome.

| Assay                 | Not less than 5 g/L active ice structuring protein type III |
|-----------------------|---|
|                       | HPLC 12   |
| pH                    | 3.0+/-0.5   |
| Ash                   | Not more than 2%  |
| Appearance            | Light brown aqueous preparation                             |
| Heavy metals          | Not more than 2 mg/L  |
| Microbial limits      |   |
| Total microbial count | <3000 per g   |
| Coliforms             | <10 per g   |
| Yeast and mould count | <100 per g  |
| Listeria sp.          | Absent in 25 g  |
| Salmonella sp.        | Absent in 25 g  |
| Bacillus Cereus       | <100 per g  |

#### **Conclusion**

The Application to use ISP as a processing aid during the manufacture of ice cream and edible ices is technologically justified.

#### References

Baderschneider, B.; Crevel, R.W.R.; Earl, L.K.; Lalljie, A.; Sanders, D.J. and Sanders, I.J. (2002) Sequence analysis and resistance to pepsin hydrolysis as part of an assessment of the potential allergenicity of ice structuring protein type III HPLC 12. *Food and Chem. Toxicol.*, **40:**965-978.

Barrett, J. (2001) Thermal hysteresis proteins. *Internat. J. Biochem. Cell Biol.*, 33:105-117.

Bindslev-Jensen, C.; Sten, E.; Earl, L.K.; Crevel, R.W.R.; Bindslev-Jensen, U.; Hansen, T.K.; Stahl Skov, P. and Poulsen, L.K. (2003) Assessment of the potential allergenicity of ice structuring protein type III HPLC 12 using the FAO/WHO 2001 decision tree for novel foods. *Food and Chem. Toxicol.*, **41**:81-87.

Clarke, C.J.; Buckley, S.L. and Lindner, N. (2002) Ice structuring proteins: a new name for anti-freeze proteins. *CryoLetters*, **23**:89-92.

Clarke, C.J.; Buckley, S.L. and Lindner, N. (2003) Ice structuring proteins in ice cream, *Proceedings of the Second IDF International Symposium on Ice Cream*, Thessaloniki, Greece, 14-16 May 2003. International Dairy Federation, 33-44.

Crevel, R.W.R.; Fedyk, J.K. and Spurgeon, M.J. (2002) Antifreeze proteins: characteristics, occurrence and human exposure. *Food and Chem. Toxicol.*, **40**:899-903.

De Vries, A.L. and Wohlschlag, D.E. (1969) Freezing resistance in some Antarctic fishes. *Science*, **163**:1074-1075.

Griffith, M. and Ewart, K.V. (1995) Antifreeze proteins and their potential use in frozen foods. *Biotech. Ad.*, **13**(3):375-402.

Hall-Manning, T.; Spurgeon, M.; Wolfreys, A.M. and Baldrick, A.P. (2004) Safety evaluation of ice-structuring protein (ISP) type III HPLC 12 preparation. Lack of genotoxicity and subchronic toxicity. *Food and Chem. Toxicol.*, **42**:321-333.

Harding, M.M.; Ward, L.G. and Haymet, A.D.J. (1999) Type I 'antifreeze' proteins Structure-activity studies and mechanisms of ice growth inhibition. *Eur. J. Biochem.*, **264**:653-665.

# Safety assessment report

# APPLICATION A544 – ICE STRUCTURING PROTEIN AS A PROCESSING AID IN ICE CREAM AND EDIBLE ICES

#### **SUMMARY AND CONCLUSIONS**

#### **Background**

Ice Structuring Protein type III HPLC 12 (ISP), derived from a northern hemisphere fish species, has been assessed for safety for human consumption. Naturally occurring ice structuring proteins can bind to and influence the growth and structure of ice crystals, resulting in a modified ice structure. When used in the manufacture of certain frozen food products, these properties affect the physical and sensory properties of the foods, as well as improve temperature stability. In this Application, permission is sought to use ISP type III HPLC 12 as a processing aid in the manufacture of products such as ice cream and water ices.

As natural fish sources are limited, the Applicant has developed a method of producing commercial quantities of ISP by fermentation of baker's yeast that has been genetically modified (GM) to manufacture and secrete the fish ISP. The ISP preparation is a mixture of functionally active ISP, inactive mannose-conjugated ISP, proteins and peptides from common baker's yeast, and sugars, acids and salts commonly found in food.

A number of factors have been addressed in the safety assessment including: a characterisation of the gene transferred to the production organism, its origin, function and stability; a characterisation of the functional protein present in the ISP preparation secreted by the GM yeast; and the potential for the ISP preparation to be either toxic or allergenic in humans.

# **History of Use**

Humans have previously been exposed to ice structuring proteins in the diet through the consumption of certain fish and vegetable species. ISP is present in the blood of ocean pout, a species of cold-water fish found off the northeast coast of North America, that is harvested commercially for human food.

Food-grade yeasts are used widely in the manufacture of beer, wine, and for production of enzymes including those used in cheese manufacture. The production organism for ISP is baker's yeast (*Saccharomyces cerevisiae*), which has a long history of safe use in the leavening of bread.

#### **Description of the Genetic Modification**

The gene encoding ISP (derived from ocean pout) was re-synthesised in the laboratory using a yeast-optimised gene sequence to improve production and secretion of the protein. The gene expression cassette consisting of the synthetic ISP gene, together with appropriate regulatory elements derived from *S. cerevisiae*, was introduced as a stable, multi-copy insert into baker's yeast using osmotic shock.

The synthetic gene in yeast encodes the identical amino acid sequence to that of the native ISP derived from ocean pout. The gene cassette did not contain any antibiotic resistance marker genes or any bacterial DNA.

Molecular analysis of the yeast showed that the genetic modification was stable over more than 70 generations of culture, and further analysis demonstrated that the protein produced by the GM yeast was of the expected profile and activity.

#### **Characterisation of ISP**

ISP, consisting of 12 isoforms, was originally isolated from ocean pout. Using high performance liquid chromatography (HPLC) to separate the isoforms, ISP type III HPLC 12 was identified as the largest peak and the most functionally active in ice-structuring studies. ISP type III HPLC 12 consists of a known sequence of 66 amino acids, and studies on its properties and the physical structure of the protein have been published. Biochemical analysis of the yeast-derived ISP demonstrated that the protein is the same as the native ISP from ocean pout.

#### Safety assessment of ISP

The Applicant conducted a number of studies to investigate the potential toxicity of ISP and to determine whether ISP is likely to be allergenic in humans.

Bioinformatic analyses of the amino acid sequence of the protein was conducted to determine whether ISP shares any sequence similarity with known toxins or allergens. Careful examination of the results of these analyses showed that the structure of ISP is highly characteristic of other fish ice-structuring proteins and shows little similarity with that of any other proteins. In particular, the results showed no primary sequence similarity between ISP and the sequence of any known allergens, including fish allergens.

The results of a 13-week sub-chronic rat feeding study using a concentrated form of the ISP preparation from yeast showed no toxicity at doses up to 580 mg/kg/day. The food consumption of the animals receiving the ISP preparation was similar to that of the controls and there were no behavioural differences observed throughout the study. On conclusion of the study, there were no detected differences between test and control groups in haematological parameters, ophthalmology, organ weights, or on macroscopic or microscopic examination of organs. ISP shows no indication of toxicological or histopathological changes in rats.

The genotoxic activity of ISP was assessed using four different assays: the bacterial reverse mutation assay, the *in vitro* chromosome aberration assay in human peripheral blood lymphocytes, the gene mutation assay in mouse lymphoma L5178Y cells, and the *in vivo* rat bone marrow micronucleus assay. The results of these experiments showed that ISP is not genotoxic in this series of mutagenicity and cytogenetic studies.

The potential allergenicity of ISP was investigated systematically using a number of established methods. ISP did not bind IgE from fish-allergic subjects in the RAST assay, nor did it show any activity in a functional biological assay using basophils from the same fish-allergic individuals. Absence of IgE binding was confirmed visually by immunoblotting.

Skin prick testing with ISP did not produce any positive reactions to the protein, although four reactions to yeast proteins were observed and confirmed by *in vitro* tests. A confirmatory skin prick test with a highly purified ISP (yeast protein content <1%) was negative. The conclusion from these investigations was that ISP is not likely to be allergenic in humans.

In studies using human volunteers, ingestion of ISP preparation for eight weeks at a high daily dose did not result in specific antibody formation, indicating that ISP is not likely to be any more immunogenic than the majority of dietary proteins.

Additional biochemical analyses simulating gastric fluid digestion with pepsin in an *in vitro* test system showed that both ISP and its glycoconjugated form would be readily degraded in the human digestive system. In addition, amino acid sequence analysis showed a susceptibility to proteolytic breakdown by intestinal enzymes such as trypsin. These results indicate that ISP is therefore unlikely to be absorbed intact or accumulate in the body.

Based on a thorough assessment of allergic potential, and the results of the analytical, animal, human, and *in vitro* data presented in this Application, ISP preparation is not toxic and is unlikely to evoke an allergic reaction in fish-sensitised individuals, or to sensitise potentially susceptible individuals in the wider population.

#### Conclusion

No potential public health and safety concerns have been identified in the assessment of ISP. On the basis of the data provided in the present application, and other available information, the ISP preparation derived from GM baker's yeast can be considered safe for human consumption.

#### 1. INTRODUCTION

Unilever Australia Limited is seeking to vary Standard 1.3.3 – Processing Aids – in the *Australia New Zealand Food Standards Code* (the Code), to permit the use of Ice Structuring Protein Type III HPLC 12 (ISP) as a processing aid for the preparation of ice cream and edible ices.

Ice structuring proteins occur in nature in a wide range of species including animals, plants, insects, fungi and bacteria. This Application relates to a specific ice structuring protein that occurs naturally in ocean pout, an arctic fish. Ice structuring proteins are also known as thermal hysteresis proteins (THPs), or antifreeze proteins. The sole function of ice structuring proteins in nature is to protect organisms from the cellular damage that occurs by freezing.

Ice is a major component of ice cream and water ice and, as such, has a major effect on the physical and sensory properties of these products. In addition, the size and structure of the ice crystals affects temperature stability. Ice structuring proteins lower the temperature at which ice crystals grow, and modify the shape and size of the ice crystals that are formed. These properties have potential uses in the manufacture of ice cream and edible ice products.

When used in food products, ISP does not actually prevent ice formation but instead binds to and directly influences the growth and structure of ice crystals. This modifies the resulting ice structure and its physical properties, imparting new physical and sensory characteristics to the products.

#### 2. HISTORY OF USE

The Applicant states that hundreds of kilograms of ISP would be required each year to generate commercial quantities of frozen dessert products. Obtaining these quantities directly from fish would be expensive and would result in serious depletion of ocean pout stocks. To ensure a consistent, reproducible supply, ISP has been produced by fermentation using a genetically modified (GM) microorganism.

#### 2.1 Production organism

The production process consists of fermentation with a GM food-grade baker's yeast, *Saccharomyces cerevisiae*. This technique has been used for the production of many other food ingredients, particularly enzymes such as amylase, pectinase, xylanase and chymosin used in the manufacture of cheese.

There is a long history of safe use of *Saccharomyces cerevisiae* associated with the production of food for human consumption. It is the most widely used yeast in the food industry employed for the manufacture of wine, beer and bread. All strains of *Saccharomyces cerevisiae* are GRAS (Generally Regarded As Safe) under the United States Food and Drug Administration (US FDA) system. In 1994, the US Environmental Protection Agency (EPA) evaluated the risk associated with industrial use of *Saccharomyces cerevisiae*, including GM strains, and concluded that human health and environmental release risks associated with this organism are low, and that it poses no significant health hazard.

# 2.2 Donor organism

Most food use of ocean pout (*Macrozoarces americanus*) has occurred in the US and Canada. This species was marketed as food during World War II, but consumer demand waned with the outbreak of a protozoan parasite that caused lesions on the fish. From 1964 onwards, there have been significant fluctuations in the scale of commercial interest in this species. Currently, the ocean pout is considered to be over-fished. Notwithstanding their current status, ocean pout have a long history of use as food for humans.

# 2.3 Ice structuring proteins in nature

Ice structuring proteins are naturally occurring proteins and peptides that are already consumed as part of the human diet. They were first identified over thirty years ago in the blood of fish, such as cod and herring, living in areas where the sea freezes. Since this time, ice structuring proteins have been found in a wide variety of organisms that protect themselves against freeze damage, including many plants, insects, fungi and bacteria. Edible plants in which ice structuring proteins occur include common food sources such as oats, barley, wheat, carrot and potato (Griffith and Ewart, 1995). In many plants, ice structuring proteins are found in the edible parts such as the carrot tap root, potato tuber, or leaves of Brussels sprouts (Urrutia *et al.* 1992; Smallwood *et al.* 1999).

ISP prevents freezing of the blood of ocean pout by binding directly to ice crystals and subsequently controlling the way in which the ice crystal grows, thus preventing cellular damage. The level of ISP naturally present in the fish is estimated to be about 30 mg/ml in blood. Assuming the blood volume of modern bony fishes is about 30-70 ml/kg, the ISP content of an ocean pout can be calculated at 900-2100 mg/kg. Thus consumption of a 200g portion of ocean pout would result in an intake of between 180 mg and 420 mg of ISP from the diet. Fletcher *et al.* (1985) reported that ice structuring proteins are present in fish plasma all year round, and therefore consumption of ocean pout would always be associated with consumption of ISP.

#### 3. DESCRIPTION OF THE GENETIC MODIFICATION

#### 3.1 Method used in the genetic modification

The gene expression cassette encoding ISP type III HPLC 12 (derived from ocean pout) was introduced into baker's yeast using osmotic shock, which increases the permeability of the yeast cell membrane allowing the uptake of exogenous DNA. The gene cassette is then able to automatically integrate into the yeast chromosomal DNA, at the ribosomal DNA (rDNA) locus, as a stable, multi-copy insert.

# Strain description

Producing strain: CENPK338 containing multi-copy integration fragment of plasmid pUR3993 integrated at the rDNA locus. (CENPK338 = Saccharomyces cerevisiae MATa MAL2-8c SUC2 leu2-3, 112 gal1: URA3 pmt1 (201,2350): loxP)

#### 3.2 Function and regulation of the ISP gene

The gene expression cassette was constructed to contain a yeast-optimised synthetic ISP gene plus other genetic information to enable the efficient expression and secretion of the protein in yeast.

In order to facilitate adequate production of ISP protein in yeast, a synthetic gene was constructed in the laboratory, based on the known amino acid sequence of the protein originally identified in ocean pout. The amino acid sequence of ocean pout ISP was published in 1988 (Hew *et al*). Re-synthesising the gene sequence encoding ISP was necessary to ensure the preferred DNA codon usage of yeast. The yeast-optimised synthetic gene sequence produces a protein of the same amino acid sequence as the native protein.

In addition to the synthetic gene, the expression cassette is composed of:

- (1) a Pgal7 promoter (for galactose induction), allowing activation of gene expression by addition of this sugar to the medium;
- (2) a TDH3 leader sequence to improve protein synthesis; and
- (3) an invertase (SUC2) signal sequence to ensure secretion of the protein into the culture medium.

All of the above regulatory elements are derived from *S. cerevisiae*. The gene cassette does not contain any antibiotic resistance marker genes or bacterial DNA.

#### 3.3 Molecular characterisation of the yeast

## *Insert and copy number*

Southern blot analysis was used to establish the site of integration of the inserted gene cassette and the number of copies. The presence of multiple copies shows that the integration has been targeted towards the ribosomal DNA locus as intended.

On the basis of the results from the Southern blot analysis, integration of between 30 and 50 copies of the 6.2 Kilobase (Kb) ISP expression cassette from pUR9339 has occurred at the rDNA locus in the yeast genome.

#### 3.4 Stability of the genetic change

Genetic stability of the ISP-modified strain of *S. cerevisiae* was measured after more than 70 generations of growth under non-selective conditions. Plating cells on selective and non-selective media revealed the same amount of viable cells. Inductive growth (after 70 generations) showed identical expression levels of ISP when tested in liquid culture. Polymerase chain reaction (PCR) analysis on whole yeast cells (chromosomal DNA as template) demonstrated that the ISP gene was present. In addition, Southern blot analysis showed that the strain after 70 generations was identical to the initial modified strain with respect to the integration site.

These results demonstrate that the genetic modification in the engineered yeast strain is stable.

#### 4. CHARACTERISATION OF THE ISP PROTEIN

# 4.1 Chemical properties

Native ISP is composed of 66 amino acids (sequence provided), and has a molecular weight of 7.027 kDa. The structure of the protein has been investigated and has been shown to have a fold in which eight beta strands form triple-stranded antiparallel sheets and one double-stranded antiparallel sheet, with the two triple-stranded sheets arranged as an orthogonal beta-sandwich (Sonnichsen *et al.* 1993; Chao *et al.* 1994). The protein is not glycoconjugated. The ISP is functional for ice structuring properties but the ISP commercial preparation also contains a glycoconjugated form of ISP, which is non-functional.

# 4.2 Protein expression analysis

The level of ISP expressed by the modified strain is determined by High Performance Liquid Chromatography (HPLC) of a yeast fermentation sample. The activity of the protein peak was demonstrated using the recrystallisation inhibition assay. These results showed that the protein identified on chromatograms as ISP is active, significantly reducing the amount of ice crystal growth compared to a control sucrose solution in the assay system.

#### 4.3 Potential toxicity of ISP protein

#### **Published Studies:**

Hall-Manning, T., Spurgeon, M., Wolfreys, A.M. and Baldrick, A.P. (2004) Safety evaluation of ice-structuring protein (ISP) type III HPLC 12 preparation. Lack of genotoxicity and subchronic toxicity. Food and Chemical Toxicology 42, 321-333

# 4.3.1 Sub-chronic toxicity study in rats

Stewart, J. (March 2002) Batch 201008: 13 Week Oral (Gavage Administration) Toxicity Study in the Rat. Covance Laboratories Ltd (Harrogate, England), Study Number 375/154, Report Number 375/154-D6154.

The Applicant submitted a sub-chronic (13 weeks) oral toxicity study in rats to support the safety of ISP. The study was performed at Covance Laboratories (UK) according to FDA guidelines<sup>14</sup> and OECD guidelines<sup>15</sup> for repeated dose oral toxicity studies in rodents, and in compliance with international regulations for Good Laboratory Practice<sup>16</sup>.

The overall study design included two control groups of animals and three different testing doses of ISP. A comparison of treatments for each group of animals is presented in Table 1 below. Each group was comprised of 20 rats per sex per group, and animals were approximately six weeks old at the start of dosing. All animals were individually housed during the course of the study.

The test substance was ISP produced from yeast fermentation (*S. cerevisiae*). This material also contained inactive glyco-conjugated (mannose) ISP, as well as proteins and peptides from the fermentation and sugars, acids and salts commonly found in food. The preparation was concentrated by ultrafiltration without altering its properties compared to the commercial preparation. The concentrated material was characterised using HPLC, and stability and homogeneity measured.

Concentrated test material was administered as a single daily dose volume of 20 ml/kg delivering ISP levels of either 58, 290 or 580 mg/kg bodyweight/day respectively for three months. The lower doses were achieved by dilution with citric acid (to approximately pH 3), as this was present in high concentration in the ISP preparation. One control group received ultra-purified water and a second group received citric acid solution (0.12%), in order to control for acidity by administering a solution with a pH equivalent to that of the ISP preparation.

\_

<sup>&</sup>lt;sup>14</sup> Toxicological Principles for the Safety Assessment of Direct Food Additives and Color Additives Used in Food (1993), Redbook 2000: Toxicological Principles for the Safety of Food Ingredients (2001), United States Food and Drug Administration.

<sup>&</sup>lt;sup>15</sup> Guideline for the Testing of Chemicals. Section 4: Health Effects Test No. 408: Repeated Dose 90-Day Oral Toxicity Study in Rodents. Organisation for Economic Cooperation and Development (OECD), 1998a.

<sup>&</sup>lt;sup>16</sup> Series on Principles of Good Laboratory Practice and Compliance Monitoring, OECD, 1998b.

Table 1: Dosing information for test and control groups in the 13-week rat study

| Group               | ISP type III HPLC 12 | Total ISP     | <b>Total Solids</b> |
|---------------------|----------------------|---------------|---------------------|
| Water control       | 0 mg/kg/day          | 0 mg/kg/day   | 0 mg/kg/day         |
| Citric acid control | 0 mg/kg/day          | 0 mg/kg/day   | 100 mg/kg/day       |
| Low dose            | 58 mg/kg/day         | 100 mg/kg/day | 400 mg/kg/day       |
| Intermediate dose   | 290 mg/kg/day        | 480 mg/kg/day | 2000 mg/kg/day      |
| High dose           | 580 mg/kg/day        | 960 mg/kg/day | 4000 mg/kg/day      |

Parameters measured in the study included clinical observations, food consumption, neurobehavioural testing, Ophthalmoscopic examination, clinical pathology (haematology, clinical chemistry, urinalysis, bone marrow smears), gross necropsy, selected organ weights and histopathology of specified organs/tissues.

# Summary of experimental observations

Clinical signs: Animals were observed daily for signs of ill health or overt toxicity.

Additional observations were conducted daily during Week 1

immediately post dosing, and 30 minutes, 1, 2, and 4 hours after dosing.

Post dosing observations were made once weekly after Week 1.

Physical examination: Performed at weekly intervals

Mortality/morbidity: All animals were observed at the beginning and end of the working

day.

Body weights: Individual body weights were recorded before treatment on the first

day of dosing, at weekly intervals, and before necropsy.

Food consumption: The amount of food consumed by each animal was determined

weekly.

Functional observation: Ten males and ten females were subjected to a battery of behavioural

tests and observations before treatment and once weekly afterwards,

including observations, open field and motor activity.

Ophthalmoscopy: Investigations were performed on all rats before treatment and on

control and high dose animals during week 12.

Clinical pathology: Blood samples were taken from ten male and ten female animals

during weeks 4 and 8 and from all surviving animals at the end of the study. Urine samples were taken when possible from ten male and

ten female rats from each group during week 12.

At termination: All animals were subjected to a necropsy. A full macroscopic

examination was carried out and all lesions recorded. A full complement of tissues from all animals was retained in the

appropriate preservatives.

Organ weights: The following organs were weighed before fixation; adrenals, brain,

heart, liver, ovaries, spleen, testes and epididymides, thymus, and

uterus.

Histopathology: Gross lesions from all animals and the following tissues from both

control and the high-dose group were examined: adrenals, aorta, bone marrow smear, brain, caecum, colon, duodenum, eyes, femur, heart, ileum, jejunum, kidney, liver, lungs with bronchi, mammary gland, mandibular lymph nodes, mesenteric lymph nodes, muscle, oesophagus, optic nerve, ovaries, pancreas, Peyers patches, pituitary, prostate, rectum, salivary glands, sciatic nerve, seminal vesicles, skin, spinal cord (cervical, lumber and thoracic), spleen, sternum and bone marrow, stomach, testes and epididymides, thymus, thyroids and

parathyroids, trachea, urinary bladder, uterus, and vagina.

#### Results

One male receiving the highest dose was sacrificed during week 10 due to deterioration of his condition, which was not considered related to treatment. Salivation associated with dosing was seen from week 7 onwards in several animals given the highest dose. Animals given 290 or 580 mg/kg bodyweight/day gained slightly more body weight than the vehicle controls. Food consumption was similar among all groups. There were no persistent conditions, or trends in the functional observation battery of tests, or effects on ambulatory movements, attributable to treatment.

There were no differences between groups in haematological parameters, clotting potential, or in the biochemical composition of the blood. There were no inter-group differences in organ weights related to treatment. There were no macroscopic or microscopic findings due to the effects of the test material.

Due to the lack of treatment-related effects at all dose levels, it was concluded that the administration of the test material, ISP, to rats at dose levels up to 580 mg/kg/day for 13 weeks was well tolerated and without adverse signs of toxicity. The highest dose that could be tested, 580 mg ISP per kg body weight per day, was considered to be the NOAEL (no-observed-adverse-effect-level) in this study.

#### 4.3.2 Assessment of Genotoxicity

The potential genotoxic activity of ISP was assessed using four different assays. These were (i) the bacterial mutation assay, (ii) the *in vitro* chromosome aberration assay in human peripheral blood lymphocytes, (iii) the gene mutation assay in mouse lymphoma L5178Y cells, and (iv) the *in vivo* rat bone marrow micronucleus assay. All assays were performed in compliance with the OECD and UK Regulations according to GLP. For the purposes of the mutagenicity studies, the sample was freeze-dried prior to testing and the concentrations are stated in terms of total weight of sample per unit volume, not as concentrations of ISP per unit volume.

#### **Bacterial Reverse Mutation Assay**

The bacterial reverse mutation assay was performed using *Salmonella typhimurium* histidine-requiring strains TA1535, TA1537, TA98, TA100, and TA102 and was compliant with OECD Guideline 471 (1997a) and ICH Tripartite Harmonised Guideline on Genotoxicity: Specific Aspects of Regulatory Tests (FDA, 1997). Three independent assays were performed in the presence and absence of rat liver derived S9 fraction (10%) and both plate-incorporation (using 1.6-5000 µg total solids/plate) and pre-incubation (using 156.25-5000 µg total solids/plate) methods were used. For all experiments, a freeze-dried preparation of microbially produced ISP was dissolved in water.

The test was negative with strains TA1537, TA98, TA100, and TA102, both in the presence and absence of rat liver S9 fraction. A small but statistically significant increase in the number of revertant colonies was observed with strain TA1535 only in experiments (both plate incorporation method and pre-incubation), which required further investigation.

In the repeat experiments, the maximum concentration of ISP preparation was increased to  $8,000~\mu g/plate$ , above the conventional maximum concentration for this assay of  $5,000~\mu g/plate$ . This increase in concentration revealed that the test material preparation was slightly contaminated, resulting in colonies that were not *Salmonella typhimurium* TA1535, the test organism. Following re-calculation of the number of revertant colonies, no statistically or biologically significant differences were observed between the numbers of colonies on plates exposed to the test material and those exposed to the control solvent.

Based on this assessment, it was concluded that ISP displays no mutagenic activity, as measured by the bacterial reverse mutation assay.

#### In Vitro Chromosome Aberration Assay in Human Peripheral Blood Lymphocytes

The *in vitro* chromosome aberration assay was performed using whole blood cultures of human peripheral blood lymphocytes and was compliant with OECD Guideline 473 (1997b) and the ICH Tripartite Harmonised Guideline on Genotoxicity: Specific Aspects of Regulatory Tests (FDA, 1997). As before, a freeze dried preparation of ISP was dissolved in water and assessed at concentrations up to, and including, 5000 µg total solids/ml or the limit of toxicity. The assay was performed on two independent occasions in the presence and absence of rat liver derived S9 fraction (2%). The whole blood cultures were exposed to ISP for either 3 h (with and without metabolic activation) or 20 h (without metabolic activation only). Cultures were harvested 20 hours after the initiation of treatment. A total of 200 cells were assessed for chromosome aberrations per concentration.

There was no evidence of either a biologically or statistically significant increase in the percentage of cells with aberrations in any of the treated cultures when compared to the solvent control cultures. In addition, the incidence of polyploid and endoreduplicated cells was assessed in 2000 mitotic cells per treatment. No numerical aberrations were observed in any of the treated cultures in comparison with the solvent control cultures.

Under the conditions of this study, ISP showed no evidence of genotoxic potential.

#### Gene Mutation Assay using Mouse Lymphoma L5178Y Cells

Gene mutation was assessed using the thymidine kinase (tk) locus in mouse lymphoma L5178Y cells and was compliant with OECD guideline 476 (1997d) and the ICH Tripartite Harmonised Guideline on Genotoxicity: Specific Aspects of Regulatory Tests (FDA, 1997). Freeze-dried ISP (same batch used in previous genotoxicity studies) was dissolved in water and assessed at concentrations up to, and including, 5000 µg total solids/ml or the limit of toxicity. The assay was performed on two independent occasions in the presence and absence of rat liver derived S9 fraction (2%). The mouse lymphoma L5178Y cells were exposed to this ISP for either 3 hours (with and without metabolic activation) or 24 hours (without metabolic activation only). There was no evidence of either a biologically significant or a statistically significant increase in mutation frequency in treated cultures in comparison with the solvent control cultures.

Under the conditions of this study, ISP showed no evidence of mutagenic potential.

#### In Vivo Rat Bone Marrow Micronucleus Assay

The rat bone marrow micronucleus assay was performed using groups of seven male rats of approximately 7 weeks of age, and was compliant with OECD Guideline 474 (1997c) and the ICH Tripartite Harmonised Guideline on Genotoxicity: Specific Aspects of Regulatory Tests (FDA, 1997). Induction of micronuclei is used as an indicator of chromosome damage in immature erythrocytes. A preliminary dose-range finding assay had shown no significant difference in the toxicity observed in male and female rats and thus only males were used for this study. Freeze-dried ISP was suspended in water and administered once daily on two consecutive days via gavage at 500, 1000, and 2000 mg total solids/kg. The animals were killed 24 hours after final dosing and slides were prepared from the bone marrow obtained from a single femur. The ratio of polychromatic erythrocytes (PCE) to normochromatic erythrocytes (NCE) was assessed in 1000 cells per animal.

Some increases in the PCE:NCE ratio were observed but these were not dose related and thus were not considered indicative of toxicity to the bone marrow.

# 4.3.3 Studies in humans

Information on human exposure to ISP is derived primarily from its history of consumption as a natural protein component in ocean pout, a species of fish that has a long history of safe consumption by humans. There are no epidemiological data on ISP.

Although there are no available studies in humans evaluating the long-term safety of the ISP preparation from yeast, the applicant has presented the details of a randomised, placebocontrolled clinical trial<sup>17</sup> to evaluate any possible adverse effects of a single ingestion of ISP. The test materials consisted of the ISP-based food component and a control product without ISP, delivered in a cherry flavoured water ice. No information was provided on the characterisation of the ISP preparation used in the experiment, nor on the amount of ISP present in the test material.

<sup>&</sup>lt;sup>17</sup> Study Title: A Randomised, Placebo-controlled Trial to Evaluate a Single Ingestion of a New Protein-based Food Component, Principal Investigator; M. H. Davidson, MD, Affiliation; Chicago Centre for Clinical Research, Chicago, Illinois. Study ID: CCCR 2596 - Code KQ990234. Date of report: 30 March 2000.

The study involved the participation of sixty-nine healthy men and women who met particular age and health criteria determined at the commencement of the study. The participants received a single serving of either control food or test protein food at week 1, and the opposite product at week 2 (cross-over). The control and test products were designed to be as similar as possible in composition.

#### Clinical monitoring of subjects

The safety and acceptability of the test material were assessed by monitoring treatmentemergent adverse experiences in the study participants, at each clinic visit (Weeks 1 and 2). At the screening visit (Week 0) and 4-hours following study product ingestion at each treatment clinic visit (Weeks 1 and 2), clinical laboratory testing, including serum chemistry and haematology profiles, were performed. Vital signs were measured at the screening visit (Week 0) and prior to and 4-hours following study product ingestion at each treatment clinic visit (Weeks 1 and 2). At the screening visit (Week 0), a urine sample was collected for routine testing (all subjects) and for a pregnancy test (all females of childbearing potential). At the screening visit (Week 0) and at the end of the study (Week 2), a brief physical examination was conducted.

## Results and conclusion

There were no significant differences in the test product containing ISP and the control product in terms of effects on serum chemistry, haematology, vital signs, or occurrence of adverse events. These results indicate that a single ingestion of yeast-derived ISP in food does not elicit adverse reactions in otherwise healthy adults.

#### 4.4 Potential allergenicity of ISP

Food allergies are caused by abnormal immunological responses to particular substances in food and affect between 1 and 2% of the population. The Codex Alimentarius Commission (CAC) has adopted a list of the most common allergenic foods – these include peanuts, soybean, milk, eggs, fish, crustacean, cereals and tree nuts. These foods account for over 90% of all moderate to severe allergic reactions to food.

Virtually all food allergens are proteins, but only a small fraction of the many hundreds of thousands of different proteins found in food are allergenic. Therefore the chances that a new protein will cause allergic reactions in some individuals are relatively small. However, prediction of the allergenic potential of new proteins is not straightforward. Unlike traditional toxicological parameters, there are no reliable animal models for assessing the allergenic potential of new proteins.

Nevertheless, the potential allergenicity of a protein can be evaluated using an integrated, step-wise approach relying on a body of evidence which, in totality, permits a judgment to be made regarding the potential to cause allergic reactions. Such an assessment focuses on criteria including (i) the source of the protein, (ii) any significant amino acid sequence similarity between the protein of interest and other proteins that are known allergens, and (iii) the biochemical and structural properties of the protein, including susceptibility to degradation in simulated digestion models. Applying such criteria systematically provides reasonable evidence concerning the potential of a new protein to act as an allergen.

The Applicant's assessment of the potential allergenicity of ISP has considered two issues: (i) whether the protein is likely to sensitize potentially susceptible individuals and thereby increase the likelihood of a reaction on subsequent exposure to that protein, and (ii) whether the protein is likely to provoke a reaction in individuals allergic to the source from which the protein originated (or to structurally related proteins). This approach is consistent with recent international consensus documents, including the recommendations of a recent FAO/WHO Expert Consultation (FAO 2001) and those of the Codex Alimentarius Commission (CAC 2003). The information provided by each test is summarised in Table 2.

Since the Application was submitted and their allergen tests have been performed the Applicant has become aware of a recent reference that indicates that food protein allergens belong to a limited number of protein families<sup>18</sup>. The Applicant states that ISP does not belong to any of these protein families that are allergens.

Table 2: Tests conducted to assess the allergenic potential of ISP preparation

| TEST   | INFORMATION PROVIDED WITH RESPECT TO  |   |  |  |  |  |
|--|---|---|--|--|--|--|
|  | Potential to sensitize  | Potential to elicit reactions in sensitized individuals   |  |  |  |  |
| Sequence analysis                                  | Identifies similarity to known allergens and classes of proteins containing known allergens | Identifies short sequences in common with known allergens (possible epitopes)  Can provide information for additional serum screening                                   |  |  |  |  |
| IgE binding in vitro  – RAST and RAST inhibition   |   | Indicates whether protein can bind specific IgE that might provoke reactions in individuals with a specific allergy   |  |  |  |  |
| IgE binding in vitro  – Immunoblotting             |   | Indicates whether protein can bind specific IgE and might provoke reactions in individuals with a specific allergy and visualizes implicated proteins                   |  |  |  |  |
| IgE binding in vitro  – Basophil histamine release |   | Indicates whether protein can bind specific IgE and might provoke reactions in individuals with a specific allergy and shows whether binding is biologically meaningful |  |  |  |  |
| Skin prick testing                                 |   | Indicates whether protein could provoke reactions in individuals with a specific allergy  |  |  |  |  |
| Antibody response to ingestion                     | Provides information on immunogenicity of protein   |   |  |  |  |  |
| Pepsin resistance                                  | Ready hydrolysis by pepsin suggests lower probability of sensitization through GI tract     | Ready hydrolysis by pepsin may indicate low probability of reactions in GI tract  |  |  |  |  |

<sup>&</sup>lt;sup>18</sup> Breitender, H. and Mills, ENC (2005) Molecular properties of food allergens. *J. Allergy and Clinical Immunology*, **115(1)**:14-23.

#### 4.4.1 Amino acid sequence analysis

#### **Published studies:**

Badershneider, B., Crevel, R.W.R., Earl, L.K., Lalljie, A., Sanders, D.J. and Sanders I.J. (2002) Sequence analysis and resistance to pepsin hydrolysis as part of an assessment of the potential allergenicity of ice structuring protein type III HPLC 12. Food and Chemical Toxicology, 40, 965-978.

Amino acid sequence analysis can identify regions in the linear sequence of a protein that resembles the sequence of known allergens. The absence of any similarity suggests that a protein does not possess any possible sequence epitopes resembling those present in known allergens. Sequence analysis can also indicate whether the protein shares any structural similarity with classes of proteins containing known allergens and thus provide guidance for subsequent serum screening.

Several algorithms have been proposed for this purpose, but the most frequently used are FASTA and BLAST (Basic Local Alignment Search Tool), from which computer programs of the same name have been generated. Both methods rely on assessing the probability that an alignment between a query sequence (the unknown protein) and a sequence in the database occurs by chance. The FASTA program automatically searches for and eliminates regions of low complexity, for example multiple repeats of one or two amino acids, which would otherwise result in apparently significant similarity, but without necessarily having any biological significance. Using BLAST, as for the FASTA program, low complexity regions, which would be expected to give very high alignment scores without biological significance, are screened out.

Sequence analysis of ISP was performed in line with the suggested procedures (FAO 2001), although with some differences described below. It consisted of three main steps:

- 1. Identification of similarity with other proteins using the programs BLAST (version 2.2.1, 13 April, 2001) and FASTA (version 3.2, 1998). Databases examined were the nr database of NCBI (all non-redundant GenBank CDS translations + PDB + Swiss-Prot + PIR + PRF) and PIR-NREF, a non-redundant protein database compiled from PIR, Swiss-Prot, TrEMBL, RefSeq, GenPept and PDB. A subset of the nr database was searched with the terms "allergen [ALL]" NOT "immunoglobulin [ALL]" to restrict the search space to entries relevant to allergens ("ALL" specifies the fields where the terms occur). The subset of the nr database served as the allergen database, although it is acknowledged that it has limitations compared to a dedicated allergen database prepared for the purpose. However, these limitations are balanced by the advantage that the databases used are the most up to date. In addition, ISP was also examined against the Food Allergy Research and Resource Program (University of Nebraska) allergen database<sup>19</sup>.
- 2. Identification of local alignments also using the program BLAST 2.2.1. The database examined was the subset of the nr database described above.

19 University of Nebraska, Food Allergy Research and Resource Program allergen database: http://www.allergenonline.com/asp/members/fastasearch.asp

\_

3. All six-, seven-, and eight-amino acid peptides (61 hexamers, 60 heptamers, and 59 octamers) that could be produced from the 66-amino acid sequence of ISP were generated. The program "Peptide Match" (Barker et al., 2001) was then used to identify exact matches with sequences contained in the PIR-NREF database.

#### Results

A search for similarity to sequences contained in the whole NCBI nr (non-redundant) as well as the PIR-NREF database, using BLAST 2.2.1 with default parameters, produced 61 matches. All but four of the matches in the NCBI database and all but six of those in the PIR-NREF database were with ice structuring protein sequences. None of the non-ISP matches was with known allergens or related proteins. The FASTA 3.2 search in PIR-NREF also did not reveal any matches with known allergens, nor did a search of the FARRP allergen database, using the same program. A BLAST search against the "allergen database" produced a single hit against allergen Asp f6 from the fungal micro-organism *Aspergillus fumigatus* (Crameri et al., 1996). The match only occurred over a very short part of the sequences and was therefore not considered to be significant.

A BLAST search of the "allergen database", using parameters optimised to detect short alignments, produced 355 alignments at the most sensitive settings. However, the longest contiguous sequence in any alignment was only five amino acids, and all but one alignment possessed four or fewer contiguous amino acids.

The number of exact matches obtained with octamers, heptamers, and hexamers was 1674, 1771, and 2442, respectively. An immunologically significant sequence identity requires a match of at least eight contiguous identical amino acids, or 35% identity over eighty amino acid residues. No such sequence identity was detected for the ISP sequence to known allergens. All the matches obtained with the octamers and most of the exact matches of seven contiguous amino acids identified by the program "Peptide Match" in the PIR database were with sequences within other ice structuring proteins. Matches with sequences in six unrelated proteins were not considered to be structurally meaningful in terms of similarity with known allergens.

# **Conclusions**

The amino acid structure of ISP is highly characteristic of fish ice-structuring proteins and shows little structural similarity with any other proteins. In particular, the sequence analysis performed by the Applicant clearly showed no primary sequence similarity between ISP and the sequence of any known allergens, including fish allergens. Using an eight-amino acid reading frame, the only matches were with other ice structuring proteins. Although narrowing the reading frame to seven or six amino acids increased the number of matches with unrelated proteins, there were still no matches with known allergens.

# 4.4.2 Investigations in individuals with established allergy to fish

Given that ISP is derived from the ocean pout, evidence is required concerning the potential of this protein to elicit an allergic response in individuals who are known to be allergic to the consumption of fish species. Fish allergy occurs from sensitization to a codfish muscle protein, known as Gad c1, which is extremely stable to heat and acid (Bindslev-Jensen and Poulsen, 1997) and partially resistant to proteases (Metcalfe, 1997).

The protein Gad c1, a parvalbumin that controls calcium flow across cell membranes, has a high degree of sequence homology with parvalbumins from other fish species, and individuals allergic to Gad c1 will react upon ingestion of other fish (Hansen et al., 1996, 1997).

No specific data exist on allergy to ocean pout, however allergy to a closely related species, eel, has been described (Bruijnzeel-Koomen et al., 1995). The Applicant therefore sought to demonstrate that fish-allergic individuals, who may be expected to react to ocean pout flesh (containing Gad c1), do not react to ISP preparation.

As allergy to fish is relatively common in Scandinavian countries (Hansen and Bindslev-Jensen, 1992), allergy experts in Denmark were used to carry out studies with fish-allergic volunteers. In order to ensure that the study participants were not placed at any risk from the investigation, a step-wise process was used. Investigations started with serological studies on the sera of fish-allergic patients (Phase I). Once data were available to attest to the toxicological safety of the ISP preparation, the testing was extended to skin prick testing and ingestion (Phase II). An outline of the experimental procedure is presented in Table 3.

Table 3: Approach to the allergological assessment of ISP using human subjects with documented allergy to fish

# Phase I (20 subjects):

Tests:

- Confirmatory skin prick test (eel, eel pout, and ocean pout)
- MaxiSorp radioallergosorbent test (RAST) using ocean pout and ISP
- MaxiSorp inhibition RAST, using ISP and ocean pout to inhibit ocean pout RAST
- Basophil histamine release

#### Phase II (22 subjects, 17 from Phase I):

Tests:

- Skin prick tests with ISP preparation and yeast fermentation supernatant. In four individuals with positive results, skin prick test with ISP type III HPLC 12 standard (pure).
- MaxiSorp RAST using ISP type III preparation and, for selected samples, yeast fermentation supernatant.
- Immunoblotting
- Basophil histamine release (selected samples)

# Phase I

Samples of blood from twenty subjects with confirmed allergy to codfish were used in the *in vitro* experiments. All patients demonstrated positive skin prick test reactions to eel, eel pout, and ocean pout.

Since the binding between an allergen and IgE is central to eliciting an allergic response, the RadioAllergoSorbent Test (RAST) plays an important role in allergen determination and standardisation, as well as measurement of specific IgE levels. Background binding was determined with pooled sera from non-allergic donors. None of the fish-allergic patients' sera demonstrated binding of IgE to the freeze-dried ISP preparation, as determined using this method (Maxisorp<sup>™</sup> RAST) when protein concentrations up to 200 μg/ml were used.

The Applicant also conducted experiments to test for histamine release in basophils to ascertain the potential biological significance of any IgE-binding of ocean pout extract or freeze-dried ISP preparation. Immunoglobulin E binding *in vitro* can sometimes occur without translating into any biologically meaningful event, such as mast cell degranulation (Taylor and Hefle, 2001). A release of >15 ng histamine/ml blood was considered positive. None of the basophils from the fish-allergic volunteers released histamine when exposed *in vitro* to the freeze-dried ISP preparation, whereas the test was positive with eel, eel pout, and ocean pout extracts in all patients.

#### Phase II

Thirty subjects were asked to participate in this phase of the study to supply information about the allergenic potential of ISP preparation. Of twenty-five who accepted, 22 agreed to participate in the skin prick testing using solutions of sterile ISP preparation (at 5.0, 1.0, 0.1, and 0.01 mg ISP /ml), as well as solutions of the parent yeast strain fermentation supernatant (at 3.0, 0.87, 0.087, and 0.0087 mg yeast protein/ml). The results showed that four individuals reacted to both the ISP preparation and the yeast fermentation supernatant and these were further investigated using the ISP standard, at the same concentrations of ISP as in the preparation. They did not react to the pure ISP, revealing that they were sensitized to other proteins in the preparation.

The serum used for the RAST was the same as that used in Phase I, with the additional five patients recruited as part of Phase II. The results of these experiments are presented in Table 4. Eight of the serum samples were judged to demonstrate specific binding of IgE to the freeze-dried ISP preparation (represented in bold in Table 4). Significant binding was largely confined to the samples from individuals who had positive skin prick tests to the whole ISP preparation and yeast fermentation supernatant. The Applicant states that, in the light of the skin prick test results, these findings almost certainly reflect either sensitization to the yeast protein component of the preparation or non-specific binding. As skin prick tests are considered more sensitive than RAST in detecting marginal sensitisation (Bernstein et al., 1994), a positive result in the RAST in the presence of a negative skin prick test is almost certainly a false positive. Sensitisation to *Saccharomyces cerevisiae* was also confirmed in three of the subjects by the commercial CAP RAST method (Pharmacia, Sweden).

Table 4: Skin prick test responses to ISP preparation and yeast fermentation supernatant, and RAST responses to ISP preparation (Phase II)

|                 | Skin prick tests responses (mm) <sup>1</sup> |     |        |          |                     | RAST responses to |         |                 |                      |          |
|-----------------|--|-----|--------|----------|---------------------|-------------------|---------|-----------------|----------------------|----------|
|                 | ISP prep.                                    |     |        |          | Yeast fermentation  |                   |         | ISP preparation |                      |          |
| ect             | (mg/ml)                                      |     |        | ,        | supernatant (mg/ml) |                   |         | (cpm)           |                      |          |
| Subject         | 5  | 1   | 0.1    | 0.01     | 3                   | 0.87              | 0.087   | 0.0087          | Phase I <sup>2</sup> | Phase II |
| 1               | Negative                                     |     |        |          | Negative            |                   |         | 32              | 34                   |          |
| 2               |  | Neg | gative |          | Negative            |                   |         | 26              | 32                   |          |
| 4               |  | Neg | gative |          |                     | Negative          |         |                 | 46                   | 63       |
| 7               | Negative                                     |     |        |          | N                   | egative           |         | 81              | 33                   |          |
| 9               | Negative                                     |     |        |          | Negative            |                   |         | 375             | 46                   |          |
| $11^3$          | 7.5  | 4.5 | 4      | 2.5      | 5                   | 2.5               | 2       | 1               | 33                   | 1239     |
| 12              | Negative                                     |     |        |          |                     | N                 | egative |                 | 83                   | 137      |
| 13              | Negative                                     |     |        |          |                     | Negative          |         |                 | 279                  | 591      |
| 15              | Negative                                     |     |        |          | Negative            |                   |         | 42              | 35                   |          |
| 16              | Negative                                     |     |        |          | Negative            |                   |         | 162             | 141                  |          |
| 17              | Negative                                     |     |        | Negative |                     |                   | 47      | 225             |                      |          |
| 18              | Negative                                     |     |        | Negative |                     |                   | 52      | 41              |                      |          |
| 19 <sup>3</sup> | 4  | 0   | 0      | 0        | 5                   | 3                 | 0       | 0               | 76                   | 243      |
| 20              | Negative                                     |     |        | Negative |                     |                   | 884     | 73              |                      |          |
| 21              | Negative                                     |     |        | Negative |                     |                   | 75      | 41              |                      |          |
| 22              | Negative                                     |     |        | Negative |                     |                   | 136     | 60              |                      |          |
| 23              | Negative                                     |     |        | Negative |                     |                   | 33      | 140             |                      |          |
| 26              | Negative                                     |     |        | Negative |                     |                   | N.D.    | 29              |                      |          |
| 27              | 4.5  | 3   | 0      | 0        | 4.5                 | 2.5               | 0       | 0               | N.D.                 | 70       |
| $31^3$          | 7  | 6   | 6      | 4        | 6                   | 4.5               | 0       | 0               | N.D.                 | 1908     |
| 32              | Negative                                     |     |        |          | Negative            |                   |         | N.D.            | 49                   |          |
| 33              | Negative                                     |     |        | Negative |                     |                   | N.D.    | 95              |                      |          |

- 1 Skin prick test values are the mean of largest perpendicular diameters, in mm.
- 2 RAST values obtained with the same sera in Phase I are reproduced for comparison.
- 3 Subjects determined to be sensitive to S. cerevisiae by CAP RAST method: Subject 11, Class 3; Subject 19, Class 4; Subject 31, Class 2.

Western blots were performed in order to investigate whether any of the sera from the fish allergic individuals would bind to proteins present in the ISP preparation. The positive control used in these experiments was purified ISP, detectable with anti-ISP monoclonal antibodies. The results of these immunoblotting experiments demonstrated that no binding of IgE from test sera to the ISP preparation could be detected.

In Phase II experiments, the basophil histamine release test was used only to investigate positive skin prick test results. Two of the four subjects who had a positive skin prick test showed a positive basophil histamine release when the ISP preparation was used as the antigen. Positive reactions in these two samples were also obtained when the yeast supernatant skin prick test reagent was used as the antigen. In contrast, no histamine release was observed when basophils from these subjects were exposed to pure ISP standard as the antigen, or when cord blood basophils were sensitised with their serum and subsequently exposed to pure ISP standard. The other two individuals with positive skin prick tests produced inconclusive results in the basophil histamine release test with ISP preparation and yeast fermentation supernatant.

#### **Discussion**

Studies on the allergenicity of ISP revealed the occurrence of several positive skin prick tests to yeast proteins, confirmed in three cases (out of four) by positive RAST. The Applicant claims that sensitisation to yeast as measured by specific IgE or skin prick testing is common, according to the fairly limited literature (Kortekangas-Savolainen et al., 1994; Savolainen et al., 1998, 2001). Clinical symptoms appear to be principally respiratory and cutaneous, while classical symptoms of food allergy are rare (Parker et al., 1990). Severe reactions to yeast following ingestion appear to be extremely rare, despite extensive exposure to common foods containing yeast. Most individuals allergic to yeast appear able to tolerate foods containing yeast (Kortekangas-Savolainen et al., 1994). The occurrence of reactions to the yeast protein component of the ISP preparation is therefore likely to be of little significance in terms of safety.

# 4.4.3 Additional assessment of potential allergenicity of ISP preparation

The Applicant has undertaken additional investigations on the potential allergenicity of the ISP preparation based on research experiments that look at antibody production resulting from ingestion of proteins in man (reviewed by Husby, 2000). Studies such as these are additional to the standard assessment strategies for the assessment of possible allergenicity (FAO 2001, CAC 2003) and are included in this assessment as supplementary information only.

Normal, healthy adults were recruited for the study and allocated randomly to either the test group or the control group. Individuals (n=28) in the test group received ISP preparation providing 16.3 mg ISP in a flavoured drink daily for 5 days a week for 8 weeks. The selected amount corresponds to an estimate of ISP intake for 90<sup>th</sup> percentile consumers in USA. No correction was made for body weights. A control group (n=9) received the flavoured drink alone. Based on a pre-study questionnaire, seven members of the test group and four of the control group had an atopic predisposition. Blood samples (20 ml) were obtained immediately prior to the start of the test and at 4 and 6 weeks for the measurement of serum concentrations of IgG and IgE specific to ISP.

# Results of IgG measurements

Specific IgG to ISP was measured by enzyme-linked immunosorbent assay (ELISA). Sera from 5 subjects displayed elevated IgG levels throughout the study, however as these values were elevated in the pre-test sera and did not increase as the study progressed, it was concluded that ingestion of the test material did not induce production of specific IgG antibody, nor did it stimulate any potential pre-existing response.

The binding of the sera showing the two strongest responses were further investigated in inhibition experiments with the test material (ISP preparation) or mannose (the sugar residue found on glycosylated ISP). Neither material produced any meaningful inhibition. These results therefore appear most likely to be due to a higher level of non-specific binding of IgG in some study participants.

#### Results of IgE measurements

Specific IgE to ISP preparation was measured using the MaxiSorp RAST system as used previously. The test revealed one weak specific IgE response, peaking at week 4, and possibly indicative of a physiological phenomenon. It was not accompanied by an IgG response, casting doubt on whether it was a true positive finding. Nonetheless, this response was further investigated using RAST inhibition, basophil histamine release, and immunoblots to identify the IgE binding components, as well as skin prick testing to confirm the result.

The test materials used were as described for the Phase I and Phase II allergenicity studies in the fish-allergic patients (see above). The subject showed a positive skin prick test to ISP preparation and yeast fermentation supernatant, but not to the more highly purified ISP standard. This subject also did not respond when skin prick tested with ocean pout extract. Immunoblots and basophil histamine release experiments were similarly negative.

As discussed previously, the skin prick test is generally considered more sensitive than *in vitro* methods in detecting low levels of sensitization (Bernstein et al., 1994), implying that a positive response in the RAST in the presence of a negative skin prick test is more likely to be a false positive. However, an additional MaxiSorp RAST using yeast fermentation supernatant as a solid phase was positive.

Additional screening for common allergens in this individual indicated they are sensitised to a multiplicity of common allergens. The Applicant claims that given the negative results in the other investigations, including particularly the skin prick tests, together with the very marginal response to ISP preparation by this subject, this RAST inhibition result should be considered a false positive.

The results of this study do not indicate that ISP possesses any significant immunogenicity.

# 4.4.4 In vitro digestibility studies

In general, ingested proteins that are stable to gastric juices are more likely to come in contact with the intestinal mucosa where absorption and recognition by the immune system could occur, increasing the likelihood that they could be allergenic. Conversely, ingested proteins that are unstable in the acidic conditions of the digestive system are less likely to reach the intestine and therefore are considered less likely to elicit an allergic response. For example, the major fish allergen, Gad c1 (and analogues), is heat-stable, acid-stable, and resistant to proteolytic degradation.

The stability of ISP and its glycosylated form (mannose-conjugated ISP) was determined by incubating each with the enzyme pepsin and monitoring proteolytic degradation by taking samples for analysis at various time points. As controls, a protein susceptible to digestion (bovine serum albumin, BSA) and a protein resistant to digestion (bovine  $\beta$ -lactoglobulin, BLG), were also tested in this simulated gastric system.

Test forms of ISP were subjected to enzymatic degradation at different pH by pepsin (from porcine stomach) at 37°C for defined intervals over a period of 120 minutes. The breakdown of ISP was assessed by sodium dodecyl sulfate-polyacrylamide gel electrophoresis (SDS-PAGE) and immunoblotting, as well as by reverse phase HPLC.

Gel filtration chromatography (GFC) was used to monitor hydrolysis of the glyco-ISP, while matrix assisted laser desorption ionization time of flight (MALDI-ToF) mass spectrometry (Chapman, 1996) was used in addition to densitometric analysis of SDS-PAGE gels to identify and quantify fragments generated by pepsin hydrolysis of ISP.

# **SDS-PAGE** analysis

At pH 1.5, visible degradation of ISP had occurred by 15 minutes and by 60 minutes appeared to be complete. Densitometric analysis showed that the half-life of ISP, determined from several experiments, was approximately 4 minutes under these conditions. At pH 2.5 and 3.5, the test material was still detectable at 60 minutes and 120 minutes respectively. The corresponding half-lives were approximately 13 minutes at pH 2.5 and 28 minutes at pH 3.5. The control proteins, bovine serum albumin and  $\beta$ -lactoglobulin, behaved as expected – BSA was not detectable after 15 seconds, while BLG showed a half-life in excess of 2 hr.

#### Other analyses

The breakdown of ISP was also quantified by HPLC, a more reproducible method than scanned densitometric readings. The results were consistent with the SDS-PAGE analysis showing half-lives of approximately 6, 9 and 22 minutes at pH 1.5, 2.5 and 3.5 respectively.

As the glyco-conjugated proteins show poor resolution on SDS-PAGE gels, enzymatic breakdown by pepsin could not readily be detected by that method. The Applicant reports (data not provided) that GFC was used to investigate the digestive fate of glycosylated ISP by pepsin, and showed that it was readily broken down.

#### *Use of bioinformatics*

Bioinformatic tools are available to predict potential protease cleavage sites in a given protein sequence, for example PeptideCutter, 2002.

As well as predicting cleavage products from the preferred cleavage sites of pepsin, PeptideCutter was used to show that trypsin and chymotrypsin would also hydrolyse ISP, providing greater assurance that the protein would be extensively degraded to small peptides in the gastrointestinal tract.

#### 4.4.5 Summary and conclusion of potential allergenicity assessment

The Applicant has conducted a range of studies aimed at determining the likely allergenic potential of ISP derived from commercial yeast cultures. Each study on its own does not provide conclusive information concerning potential allergenicity, but when the results of all analyses are considered together as a whole, the weight of evidence indicates that ISP is unlikely to be allergenic in humans.

This conclusion is based on data and observations presented in the Application, and summarised as follows:

- no history of allergenicity from human consumption of ocean pout;
- no structural indications for allergenicity;
- no similarity to known allergens;

- susceptibility to hydrolysis by pepsin;
- lack of binding of ISP to IgE;
- lack of histamine release from basophils of fish-allergic individuals in the presence of ISP;
- absence of skin prick test reactivity to ISP itself; and
- absence of immunogenicity, as measured by the lack of a definitive ISP-related antibody response in a two-month ingestion study.

#### 5 RISK CHARACTERISATION

Commercial ISP preparation is a solution of proteins – ISP (active component), glyco-ISP (inactive component), proteins and peptides from baker's yeast and sugars, acids, and salts commonly found in food. The safety assessment has focused primarily on the potential toxicity and allergenicity of the ISP protein itself. In evaluating these safety parameters, consideration was given to the history of its presence in the human diet primarily from consumption of fish, and the body of scientific evidence to show that ISP is not toxic and is very unlikely to be allergenic. The highest dose that could be tested in the 13-week rat toxicity study, 580 mg ISP /kg body weight/day by gavage, showed no adverse effects.

Based on the dietary exposure assessment the 95<sup>th</sup> percentile exposure for the highest consumers (Australian toddlers aged 2-4 years, being 1.3 mg/kg bw/day) is substantially below the highest dose level tested in animals (being 580 mg/kg bw/day), which showed no adverse effects.

On the basis of the available data (chemical, biochemical, toxicological and allergenicity), and its intended low level of use in food as a processing aid in frozen products such as ice cream, ISP does not raise any safety concerns.

## **REFERENCES**

CAC (2003). Report of the 26<sup>th</sup> session of the Codex Alimentarius Commission, July 2003. Food and Agriculture organization of the United Nations, Rome.

FAO (2001). Evaluation of allergenicity of genetically modified foods. Report of a Joint FAO/WHO Expert Consultation on Allergenicity of Foods Derived from Biotechnology, 22-25 January, Rome. Food and Agriculture Organization of the United Nations, Rome. Hew et al (1988)

Baderschneider, B., Crevel, R.W.R., Earl, L.K., Lallje, A., Sanders, D.J., and Sanders, I.J. (2002). Sequence analysis and resistance to pepsin hydrolysis as part of an assessment of the potential allergenicity of ice structuring protein type III HPLC 12. *Food Chem. Toxicol.* **40**, 965-978.

Barker, W.C., Garavelli, J.S., Hou, Z., Huang, H., Ledley, R.S., McGarvey, P.B., Mewes, H.-W., Orcutt, B.C., Pfeiffer, F., Tsugita, A., Vinayaka, C.R., Xiao, C., Yeh, L.-S.L., and Wu, C. (2001). Protein Information Resource: a community resource for expert annotation of protein data. *Nucleic Acids Res.* **29**, 29-32.

Bernstein, D.I., Bernstein, I., Gaines, W.G., Stauder, T., and Wilson, E.R. (1994). Characterization of skin prick test responses for detecting sensitization to detergent enzymes at extreme dilutions: inability of RAST to detect lightly-sensitized individuals. *J. Allergy Clin. Immunol.* **94**, 498-507.

Bindslev-Jensen, C., Sten, E., Earl, L.K., Crevel, R.W.R., Bindslev-Jensen, U., Hansen, T.K., Stahl Skov, P., and Poulsen, L.K. (2001). Assessment of the potential allergenicity of ice structuring protein type III HPLC 12 using the FAO/WHO 2001 decision tree for novel foods. *Food Chem. Toxicol* 41, 81-87.

Bindslev-Jensen, C., and Poulsen, L.K. (1997). In vitro diagnostic methods in the evaluation of food hypersensitivity. In *Food Allergy: Adverse Reactions to Foods and Food Additives* (Metcalfe, D.D., Sampson, H.A., and Simon, R.A., Eds.), pp. 137-150, Blackwell Science, Cambridge, MA.

Borzelleca, J.F. (1992). Macronutrient substitutes: safety evaluation. *Reg. Toxicol. Pharmacol.* **16**, 253-264.

Bruijnzeel-Koomen, C., Ortolani, C., Aas, K., Bindslev-Jensen, C., Björksten, B., Moneret-Vautrin, D., and Wütrich, B. (1995). Adverse reactions to food. European Academy of Allergology and Clinical Immunology Subcommittee. *Allergy*. **50**, 623-635.

Chao, H., Sonnichsen, F.D., DeLuca, C.I., Sykes, B.D., and Davies, P.L. (1994). Structure-function relationship in the globular type III antifreeze protein: identification of a cluster of surface residues required for binding to ice. *Protein Sci.*, **3**, 1760-1769.

Chapman, J.R. (1996). Protein and peptide analysis by mass spectrometry. In *Methods in Molecular Biology*, Vol.61. (Chapman, J.R., Ed.), Humana Press, Totowa, NJ.

Codex Alimentarius Commission (2002). Report of the third session of the Codex *ad hoc* Intergovernmental Task Force on Foods Derived from Biotechnology. Alinorm 03/34.

Crameri, R., Faith, A., Hemmann, S., Jaussi, R., Ismail, C., Menz, G., and Blaser, K. (1996). Humoral and cell-mediated autoimmunity in allergy to *Aspergillus fumigatus*. *J. Exp. Med.* **184**, 265-270.

Crevel, R.W.R., Fedyk, J.K., and Spurgeon, M.J. (2002). Antifreeze proteins: characteristics, occurrence and human exposure. *Food Chem. Toxicol.* **40**, 899-903.

FAO/WHO (2001). Evaluation of allergenicity of genetically modified foods. Report of a Joint FAO/WHO Expert Consultation on Allergenicity of Foods Derived from Biotechnology, Rome January 22-25, 2001.

Fletcher, G.L., Hew, C.L., Li, X.M., Haya, K., and Kao, M.H. (1985). Year-round presence of high-levels of plasma antifreeze peptides in a temperate fish, ocean pout (*Macrozoarces americanus*). *Canadian J. Zool.* **63**, 488-493.

Food and Drug Administration. (1997). International Conference on Harmonisation; Guidance on Genotoxicity: A Standard Battery for Genotoxicity Testing of Pharmaceuticals; Availability; Notice. *Federal Register*, **62**, 62471-62475.

Griffith, M., and Ewart, K.V. (1995). Antifreeze proteins and their potential use in frozen foods. *Biotechnol. Adv.* **13**, 375-402.

Hall-Manning, T., Spurgeon, M., Wolfreys, A.M. and Baldrick, A.P. (2004) Safety evaluation of ice-structuring protein (ISP) type III HPLC 12 preparation. Lack of genotoxicity and subchronic toxicity. *Food Chem. Toxicol* **42**, 321-333.

Hansen, T.K., and Bindslev-Jensen, C. (1992). Codfish allergy in adult. Identification and diagnosis. *Allergy*. **47**, 610-617.

Hansen, T.K., Bindslev-Jensen, C., Stahl Skov, P., and Poulsen, L.K. (1996). Codfish allergy in adults. Specific tests for IgE and histamine release vs double-blind, placebo-controlled challenges. *Clin. Exp. Allergy.* **26**, 1276-1285.

Hansen, T.K., Bindslev-Jensen, C., Stahl Skov, P., and Poulsen, L.K. (1997). Codfish allergy in adults. IgE cross reactivity among fish species. *Ann. Allergy Asthma Immunol.* **78**, 187-194.

Hew, C.L., Wang, N.-C., Joshi, S., Fletcher, G.L., Scott, G.K., Hayes, P.H., Buettner, B., and Davies, P.L. (1988). Multiple genes provide the basis for antifreeze protein diversity and dosage in the ocean pout, *Macrozoarces americanus*. *J. Biol. Chem.* **263**, 12049-12055.

Husby, S. (2000). Normal immune responses to ingested foods. *J. Pediatr. Gastroenterol. Nutr.* **30 Suppl**, S13-S19.

Kortekangas-Savolainen, O., Savolainen, J., Lantto, R., and Kalimo, K. (1994). Immediate hypersensitivity to bakery, brewery and wine products in yeast-sensitive atopic dermatitis patients. *Clin. Exp. Allergy.* **24**, 836-842.

Metcalfe, D.D. (1997). Food allergy in adults. In *Food Allergy: Adverse Reactions to Foods and Food Additives* (Metcalfe, D.D., Sampson, H.A., and Simon, R.A., Eds.), pp. 183-191, Blackwell Science, Cambridge, MA.

Metcalfe, D.D., Astwood, J.D., Townsend, R., Sampson, H.A., Taylor S.L., and Fuchs R.L. (1996). Assessment of the allergenic potential of foods derived from genetically engineered crop plants. *Crit. Rev. Food Sci. Nutr.* **36** Suppl:S1, 65-86.

OECD (1997a). Guidelines for the Testing of Chemicals. Section 4: Health Effects Test No. 471: Bacterial Reverse Mutation Test.

OECD (1997b). Guidelines for the Testing of Chemicals. Section 4: Health Effects Test No. 473: In vitro Mammalian Chromosome Aberration Test.

OECD (1997c). Guidelines for the Testing of Chemicals. Section 4: Health Effects Test No. 474: Mammalian Erythrocyte Micronucleus Test.

OECD (1997d). Guidelines for the Testing of Chemicals. Section 4: Health Effects Test No. 476: In vitro Mammalian Cell Gene Mutation Test.

OECD (1998a). Guidelines for the Testing of Chemicals. Section 4: Health Effects Test No. 408: Repeated Dose 90-Day Oral Toxicity Study in Rodents.

OECD (1998b). Series on Principles of Good Laboratory Practice and Compliance Monitoring. ENV/MC/CHEM(98)17.

Parker, S.L., Leznoff, A., Sussman, G.L., Tarlo, S.M., and Krondl, M. (1990). Characteristics of patients with food-related complaints. *J. Allergy Clin. Immunol.* **86**, 503-511.

PeptideCutter (2002). North Carolina Supercomputing Center, http://us.expasy.org/tools/peptidecutter/.

Renwick, A.G. (1991). Safety factors and establishment of acceptable daily intakes. *Food Add. Contam.*, **8**, 135-150.

Savolainen, J., Kortekangas-Savolainen, O., Nermes, M., Viander, M., Koivikko, A., Kalimo, K., and Terho, E.O. (1998). IgE, IgA, and IgG responses to common yeasts in atopic patients. *Allergy*. **53**, 506-512.

Savolainen, J., Lintu, P., Kosonen, J., Kortekangas-Savolainen, O., Viander, M., Pene, J., Kalimo, K., Terho, E.O., and Bousquet, J. (2001). Pityrosporium and Candida specific and non-specific humoral, cellular and cytokine responses in atopic dermatitis patients. *Clin. Exp. Allergy.* **31**, 125-134.

Sonnichsen, F.D., Sykes, B.D., Chao, H., and Davies, P.L. (1993). The nonhelical structure of antifreeze protein type III. *Science*. **259**, 1154-1157.

Smallwood, M., Worrall, D., Byass, L., Elias, L., Ashford, D., Doucet, C.J., Holt, C., Telford, J., Lillford, P., and Bowles, D.J. (1999). Isolation and characterization of a novel antifreeze protein from carrot (*Daucus carota*). *Biochem. J.* **340**, 385-391.

Stewart, J. (March 2002) Batch 201008: 13 Week Oral (Gavage Administration) Toxicity Study in the Rat. Covance Laboratories Ltd (Harrogate, England), Study Number 375/154, Report Number 375/154-D6154.

Taylor, S.L., and Hefle S.L. (2001). Will genetically modified foods be allergenic? *J Allergy Clin. Immunol.* **107**, 765-772.

Urrutia, M.E., Duman, J.G., and Knight, C.A. (1992). Plant thermal hysteresis proteins. *Biochem. Biophys. Acta.* **1121**, 199-206.

# Dietary exposure assessment report

An Application was received by FSANZ from Unilever Australia Limited requesting amendment of Standard 1.3.3 – Processing Aids of the *Australia New Zealand Food Standards Code* (the Code) to include the use of Ice Structuring Protein Type III HPLC 12 (ISP) as a processing aid for the preparation of ice cream and edible ices. Edible ices include frozen yoghurts and frozen fruit and/or vegetable juices and drinks.

A dietary exposure assessment was deemed necessary in order to determine the estimated dietary exposure to ISP for the Australian and New Zealand populations if ISP were added to ice creams and edible ice products.

# **Summary**

A dietary exposure assessment was undertaken to estimate dietary exposure to ISP for the Australian and New Zealand populations. The population sub-groups examined were the whole population (2 years and above for Australia; 15 years and above for New Zealand), toddlers (2-4 years for Australia), primary school aged children (5-12 years for Australia), and teenagers (13-19 years for Australia; 15-19 years for New Zealand). Food consumption data based on the 1995 National Nutrition Survey (NNS) and 1997 New Zealand NNS were used to estimate ISP dietary exposure.

The estimated mean dietary exposures for consumers of ISP for Australia were:

- 12 mg/day for the whole population aged 2 years and above;
- 8 mg/day for toddlers aged 2-4 years;
- 13 mg/day for primary school aged children aged 5-12 years; and
- 17 mg/day for teenagers aged 13-19 years.

The estimated mean dietary exposures for consumers of ISP for New Zealand were:

- 10 mg/day for the whole population aged 15 years and above; and
- 15 mg/day for teenagers aged 15-19 years.

The 95<sup>th</sup> percentile dietary exposures for consumers of ISP for Australia were estimated as:

- 33 mg/day for the whole population aged 2 years and above;
- 23 mg/day for toddlers aged 2-4 years;
- 34 mg/day for primary school children aged 5-12 years; and
- 49 mg/day for teenagers aged 13-19 years.

The 95<sup>th</sup> percentile dietary exposures for consumers of ISP for New Zealand were estimated as:

- 26 mg/day for the whole population aged 15 years and above; and
- 38 mg/day for teenagers aged 15-19 years.

Of the population groups assessed, teenagers from both countries (aged 13-19 years for Australia and 15-19 years for New Zealand) had the highest estimated dietary exposures to ISP (in mg/day). When estimated mean dietary exposures are considered in mg/kg bodyweight (bw)/day, Australian toddlers aged 2-4 years have the highest dietary exposures to ISP.

## **Background**

Ice structuring proteins are naturally occurring proteins and peptides that are found in a variety of living organisms such as fish, plants, insects, fungi and bacteria, which protect them from damage in very cold conditions that would normally cause organisms to freeze. Since a number of these organisms are consumed as food, ice structuring proteins are naturally a component of the human diet. Ice structuring proteins do not actually prevent freezing when used to manufacture ice products but they influence the growth and structure of ice crystals. They inhibit growth of ice crystals and modify the ice structure and hence its physical properties. Properties relevant for frozen ice products include thermal stability, hardness, brittleness, and flavour and colour delivery.

The ISP of this Application was originally isolated from ocean pout, a cold water fish found off the North American coast, which is consumed as part of the human diet. For commercial use, a synthetic copy of the gene responsible for producing ISP has been incorporated into yeast using standard genetic modification techniques. ISP is then produced by batch fermentations of this yeast. No actual fish derived protein is included in the ISP of this Application.

The US FDA (Food and Drug Administration) has deemed this ISP as generally recognized as safe (GRAS). Commercial ice creams and edible ices incorporating ISP have been sold in USA since June 2003 and in the Philippines. ISP is also approved for use in Hong Kong, Mexico, and Indonesia.

#### Dietary exposure assessment provided by the Applicant

The Application contains dietary exposure information, with the Applicant stating that there are no anticipated dietary implications from consumption of ISP as used in this Application. The Application also states that the use of ISP in the Applicant's products is not expected to significantly change the population consumption of ice creams and edible ices, but rather the choice of products.

The dietary consumption data in the Application was taken from the publication *National Nutrition Survey Foods Eaten in Australia 1995* and shows that males aged 16-18 years have the highest mean consumption of ice cream (which includes other products such as thick shakes and frozen yoghurt). The mean ice cream consumption for this group is 224.4 g/day, with 95% of all consumers having ice cream consumption of between 133 and 316 g/day (as calculated by mean  $\pm$  2 standard errors).

The maximum amount of ISP in ice cream products is stated by the Applicant to be 0.01%. However the Applicant states this is conservative since, for many products, usage will be 0.005%.

The Applicant provided an Acceptable Daily Intake (ADI) for ISP of 5.8 mg ISP/kg bw/day. However, neither the Joint FAO/WHO Expert Committee on Food Additives (JECFA) nor FSANZ have set an ADI for ISP. Consequently, the estimated dietary exposures to ISP have not been compared to a reference health standard such as an ADI.

The Applicant has estimated, using the highest ice cream consumption figure for Australian males aged 16-18 years, the ISP concentration in ice creams of 0.01% and a body weight of 60 kg, that the dietary exposure to ISP is 0.52 mg/kg body weight/day. The estimated dietary exposure figure is approximately 11 times lower than the ADI proposed by the Applicant (of 5.8 mg/kg bw/day).

The dietary exposure assessment provided by the Applicant was not comprehensive enough to allow FSANZ to determine a firm conclusion about the likely exposure to ISP for the following reasons:

- the Applicant focussed on male teenagers aged 16-18 years only;
- the Applicant provided dietary exposure information for Australia only; and
- the Applicant only provided estimated mean exposure.

For the estimated dietary exposure assessment to be comprehensive, modelling needed to be conducted for the whole population and for vulnerable sub-groups (females and males) in the Australian and New Zealand populations. High consumer (95<sup>th</sup> percentile) exposure also needed to be assessed. Therefore, FSANZ conducted a dietary exposure assessment to supplement that provided by the Applicant.

# **Dietary modelling**

The dietary exposure assessment was conducted using dietary modelling techniques that combine food consumption data with food chemical concentration data to estimate the exposure to the food chemical from the diet. The dietary exposure assessment was conducted using FSANZ's dietary modelling computer program, DIAMOND.

Dietary exposure = food chemical concentration x food consumption

The exposure was estimated by combining usual patterns of food consumption, as derived from national nutrition survey (NNS) data, with proposed levels of use of ISP in foods.

#### Dietary survey data

DIAMOND contains dietary survey data for both Australia and New Zealand; the 1995 NNS from Australia that surveyed 13 858 people aged 2 years and above, and the 1997 New Zealand NNS that surveyed 4 636 people aged 15 years and above. Both of the NNSs used a 24-hour food recall methodology.

#### Additional food consumption data or other relevant data

No further information was required or identified for the purpose of refining the dietary exposure estimates for this Application. The Application did not contain additional consumption data to refine the dietary modelling.

#### Population groups assessed

The dietary exposure assessment was conducted for both Australian and New Zealand populations. An assessment was conducted for the whole population (aged 2 years and above for Australia; 15 years and above for New Zealand), toddlers (2-4 years for Australia), primary school aged children (5-12 years for Australia), and teenagers (13-19 years for Australia; 15-19 years for New Zealand). Dietary exposure assessments were conducted for the whole population as a proxy for lifetime exposure. Children were examined separately because they generally have higher exposures due to their smaller body weight, and they consume more food per kilogram of body weight compared to adults. They also consume a significant proportion of the food types that can contain ISP, such as ice cream and thick shakes. For children aged 5-12 years, 41% of those surveyed in the 1995 NNS consumed ice cream or edible ice products on the day of the survey. This was the highest proportion of consumers to respondents for all of the population groups examined. For further details see Table A1.1 of Appendix 1. It is important to note that, while children aged 2-4 years, 5-12 years, 13-19 years in Australia and 15-19 years in New Zealand have been assessed as separate groups, these groups have also been included in the whole population's dietary exposure assessment.

The dietary exposure assessment for toddlers and school children was only conducted for the Australian population, as the New Zealand NNS does not include consumption data for people aged less than 15 years.

#### **ISP** concentration levels

The levels of ISP in foods that were used in the dietary exposure assessment were derived from the Application. Information provided by the Applicant stated the typical level of ISP in food products would be 0.005%, with a maximum concentration of 0.01%. Where the Applicant provided a range of possible concentrations, the highest level in the range was used for calculating the estimated exposures in order to assume a worst-case scenario. Therefore, for this dietary exposure assessment a concentration of 0.01% was used. Since the Applicant provided concentrations of ISP in foods as a percentage, it was converted to mg/kg concentrations<sup>20</sup> for use in the DIAMOND program. The foods and proposed levels of use are shown below in Table 1.

Concentrations of ISP were assigned to food groups using DIAMOND food classification codes. These codes are based on the Australian New Zealand Food Classification System (ANZFCS) used in Standard 1.3.1 – Food Additives (for example, classification code 3 represents "Ice cream and edible ices"). The foods proposed by the Applicant to contain ISP, were matched to the most appropriate DIAMOND code(s) for dietary modelling purposes.

Table 1: Proposed use of ISP in foods and levels of use

| DIAMOND Code | Food Name                               | ISP concentration used<br>in the dietary modelling<br>(mg/kg) |
|--------------|---|---|
| 1.2.2.3      | Frozen fermented & rennet milk products | 100   |
| 3            | Ice cream and edible ices               | 100   |

 $<sup>^{20} 0.01\% = 100 \</sup>text{ mg/kg}$ 

٠

#### How were the estimated dietary exposures calculated?

The DIAMOND program allows ISP concentrations to be assigned to food groups. Individual foods reported as consumed in the NNS were assigned to the relevant DIAMOND codes in Table 1 for Australia and New Zealand. All foods in each DIAMOND code were then assigned the ISP concentration specified for the group.

Each individual's dietary exposure to ISP was calculated using his or her individual food records from the NNS. The DIAMOND program multiplies the specified concentration of ISP by the amount of each food that an individual consumed from that group in order to estimate the exposure to ISP from each food. Once this has been completed for all of the foods specified to contain ISP, the total amount of ISP consumed from all foods is summed for each individual. Population statistics such as mean, and 95<sup>th</sup> percentile exposures, are then derived from the individuals' ranked exposures.

Where estimated dietary exposures are expressed per kilogram of body weight, each individuals' total dietary exposure is divided by their own body weight, the results ranked, and population statistics derived. A small number of NNS respondents did not provide a body weight. These respondents are not included in calculations of estimated dietary intakes that are expressed per kilogram of body weight.

Food consumption amounts for each individual take into account where each food in a classification code is consumed alone and as an ingredient in mixed foods. For example, ice cream eaten on its own or ice cream used to make a thick shake, are all included in the consumption of ice cream. In DIAMOND, all mixed foods in classification codes 20 and 21 have a recipe. Recipes are used to break down mixed foods into component ingredients that are in classification codes 1-14. The data for consumption of the ingredients from the recipe are then used in the exposure assessment and multiplied by ISP concentrations for each of the ingredients.

Dietary exposure assessments usually compare the estimated dietary exposure to a food chemical to a reference health standard, such as an Acceptable Daily Intake (ADI). The Applicant provided an Acceptable Daily Intake for ISP of 5.8 mg ISP/kg bw/day. However, neither the Joint FAO/WHO Expert Committee on Food Additives (JECFA) nor FSANZ have set an ADI for ISP. Consequently, the estimated dietary exposures to ISP have not been compared to a reference health standard such as an ADI and the dietary exposures are simply expressed in mg/day and mg/kg bw/day only.

# Assumptions in the dietary modelling

The aim of the dietary exposure assessment was to make as realistic an estimate of dietary exposure as possible. However, where significant uncertainties in the data existed, conservative assumptions were generally used to ensure that the dietary exposure assessment did not underestimate exposure.

Assumptions made in the dietary modelling include:

- where a permission is given to a food classification, all foods in that group contain ISP;
- all the foods within the group contain ISP at the proposed levels specified in Table 1. Unless otherwise stated, the maximum concentration of ISP in each food category has been used;

- consumption of foods as recorded in the NNSs represent current food consumption patterns;
- consumers always select the products containing ISP;
- consumers do not alter their food consumption habits to substitute non-ISP containing products with ISP containing products;
- consumers do not increase their consumption of foods/food groups upon foods/food groups containing ISP becoming available;
- all ISP present in food is absorbed by the body;
- naturally occurring sources of ISP have not been included in the dietary exposure assessment:
- where a food was not included in the exposure assessment, it was assumed to contain a zero concentration of ISP; and
- where a food has a specified ISP concentration, this concentration is carried over to mixed foods where the food has been used as an ingredient e.g. ice cream used in thick shakes.

These assumptions are likely to lead to a conservative estimate for ISP dietary exposure.

# Limitations of the dietary modelling

A limitation of estimating dietary exposure over a period of time associated with the dietary modelling is that only 24-hour dietary survey data were available, and these tend to overestimate habitual food consumption amounts for high consumers. Therefore, predicted high percentile exposures are likely to be higher than actual high percentile exposures over a lifetime.

Food consumption amounts for occasionally consumed foods based on 24 hour food consumption data would be higher than average daily food consumption amounts for those foods based on a longer period of time.

While the results of NNSs can be used to describe the usual intake of groups of people, they cannot be used to describe the usual intake of an individual (Rutishauser, 2000). In particular, they cannot be used to predict how consumers will change their eating patterns as a result of an external influence such as the availability of a new type of food.

FSANZ does not apply statistical population weights to each individual in the NNSs in order to make the data representative of the population. This prevents distortion of actual food consumption amounts that may result in an unrealistic exposure estimate. Maori and Pacific Islanders were over-sampled in the 1997 New Zealand National Nutrition Survey so that statistically valid assessments could be made for these population groups. As a result, there may be bias towards these population groups in the dietary exposure assessment because population weights were not used.

The age of the data in the NNSs (1995 and 1997) and that no additional data was provided in the Application to indicate whether the consumption of relevant products (ice cream and edible ices) had gone up or down since the Surveys.

#### **Results**

# Estimated dietary exposures to ISP

The estimated mean and 95<sup>th</sup> percentile dietary exposures for consumers of ISP in Australia and New Zealand are shown in Figure 1 (mg/kg bw/day) and Figure 2 (mg/day).

Estimated ISP dietary exposures are presented for consumers of ISP only and not for all respondents (every person in the population group). For details on the number of respondents and consumers in each population group assessed, see Table A1.1 in Appendix 1.

The estimated mean dietary exposures for consumers of ISP in Australia were:

- 12 mg/day (0.2 mg/kg bw/day) for the whole population aged 2 years and above;
- 8 mg/day (0.5 mg/kg bw/day) for toddlers aged 2-4 years;
- 13 mg/day (0.4 mg/kg bw/day) for primary school children aged 5-12 years; and
- 17 mg/day (0.3 mg/kg bw/day) for teenagers aged 13-19 years.

The estimated mean dietary exposures for consumers of ISP in New Zealand were:

- 10 mg/day (0.1 mg/kg bw/day) for the whole population aged 15 years and above; and
- 15 mg/day (0.2 mg/kg bw/day) for teenagers aged 15-19 years.

The estimated 95<sup>th</sup> percentile exposures for consumers of ISP in Australia were:

- 33 mg/day (0.7 mg/kg bw/day) for the whole population aged 2 years and above;
- 23 mg/day (1.3 mg/kg bw/day) for toddlers aged 2-4 years;
- 34 mg/day (1.2 mg/kg bw/day) for primary school children aged 5-12 years; and
- 49 mg/day (0.9 mg/kg bw/day) for teenagers aged 13-19 years.

The estimated 95<sup>th</sup> percentile exposures for consumers of ISP in New Zealand were:

- 26 mg/day (0.4 mg/kg bw/day) for the whole population aged 15 years and above; and
- 38 mg/day (0.6 mg/kg bw/day) for teenagers aged 15-19 years.

Overall, of the population groups assessed, teenagers had the highest estimated mean dietary ISP exposure (in mg/day) for Australia and New Zealand. This was followed by primary school aged children (5-12 years in Australia), the whole Australian population (2+ years), the whole New Zealand population (15+ years), and toddlers (2-4 years in Australia). When estimated mean dietary exposures are considered in mg/kg bw/day, toddlers aged 2-4 years have the highest dietary exposures, followed by primary school aged children.

Figure 1: Estimated mean and 95<sup>th</sup> percentile dietary exposures for consumers of ISP (mg/kg bw/day) for various Australian and New Zealand population groups.

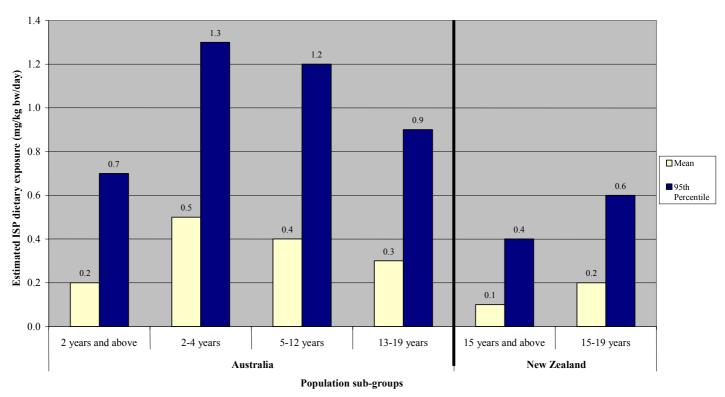
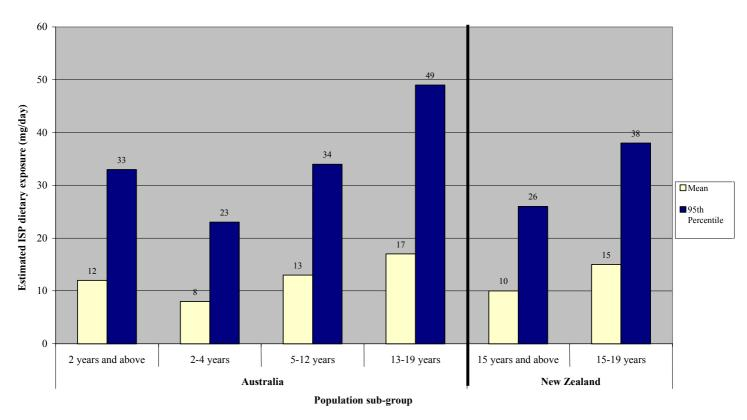


Figure 2: Estimated mean and 95<sup>th</sup> percentile dietary exposures for consumers of ISP (mg/day) for various Australian and New Zealand population groups.



#### **REFERENCES**

Institute of Medicine, National Academy of Sciences, 2000, *Dietary Reference Intakes for Vitamin C, Vitamin E, Selenium, and Carotenoids*, National Academy Press, Washington, DC.

National Health and Medical Research Council, 2001, National Health and Medical Research Council Website (www.health.gov.au/nhmrc/publications/diet)

Rutishauser I. 2000. *Getting it right:- how to use the data from the 1995 National Nutrition Survey*. Commonwealth of Australia: Canberra

World Health Organization, 2001, Summary of Evaluations Performed by the Joint FAO/WHO Expert Committee on Food Additives (JECFA 1956-2001) (First through fifty-seventh meetings) Internet Edition, ILSI Press International Life Sciences Institute, Washington DC.

# Complete information on dietary exposure assessment results

Table A1.1: Estimated dietary exposures to ISP for Australia and New Zealand

|                | Population<br>group | No. of<br>Respondents | No. of<br>Consumers<br>of ISP | Consumers* as a % of total respondents# | Mean Consumer Exposure |              | 95 <sup>th</sup> percentile consumer exposure |              |
|----------------|---------------------|-----------------------|-------------------------------|---|------------------------|--------------|---|--------------|
| Country        |                     |                       |                               |   | mg/day                 | mg/kg bw/day | mg/day  | mg/kg bw/day |
| Australia      | 2+ years            | 13858                 | 2992                          | 22                                      | 12                     | 0.2          | 33  | 0.7          |
|                | 2-4 years           | 583                   | 183                           | 31                                      | 8                      | 0.5          | 23  | 1.3          |
|                | 5-12 years          | 1496                  | 616                           | 41                                      | 13                     | 0.4          | 34  | 1.2          |
|                | 13-19<br>years      | 1063                  | 333                           | 31                                      | 17                     | 0.3          | 49  | 0.9          |
| New<br>Zealand | 15+ years           | 4636                  | 694                           | 15                                      | 10                     | 0.1          | 26  | 0.4          |
|                | 15-19<br>years      | 297                   | 58                            | 20                                      | 15                     | 0.2          | 38  | 0.6          |

<sup>\*</sup> Consumers only – This only includes the people who have consumed a food that contains ISP.
# Respondents include all members of the survey population whether or not they consumed a food that contains ISP.

#### **Attachment 6**

# Expert opinion on potential allergenicity of ice structuring protein (received 25 August 2005)

INSTITUTE OF AGRICULTURE AND NATURAL
RESOURCES FOOD ALLERGY RESEARCH
& RESOURCE PROGRAM

# EXPERT OPINION ON POTENTIAL ALLERGENICITY AND SAFETY OF ICE STRUCTURING PROTEIN (ISP)

In 2002, an independent panel of recognized experts, qualified by their scientific and/or medical training and international experience to evaluate the safety of food and food ingredients, was requested by Unilever and one of its U.S. operating companies, Good Humor-Breyers, to determine, using scientific procedures, the GRAS (generally recognized as safe) status of ice-structuring protein type III preparation (ISP) for use in novelty ice creams and water ices. The preparation, containing a protein originally identified in coldwater fish, is produced by fermentation using a genetically modified bakers yeast. The commercial material is a light-brown liquid comprised of ice-structuring protein type III HPLC 12, glycoconjugated ice-structuring protein type III HPLC 12 (mannose attached to the protein), proteins and peptides from the yeast, and sugars, acids, and salts commonly found in food. This ice-structuring protein preparation is now being considered for regulatory approval in Australia and New Zealand. The expert panel independently and critically evaluated the materials submitted by Unilever/Good Humor-Brevers and other materials deemed appropriate to assess the safety of ISP. The assessment involved all aspects of the safety of ISP including its potential allergenicity. The GRAS Panel included three allergy experts: Hugh A. Sampson, M.D., A. Wesley Burks, M.D., and Steve L. Taylor, Ph.D. In October 2002, the expert panel judged ISP to be generally recognized as safe (GRAS) based on data accumulated by Unilever.

> 143 Food Industry Building / P.O. Box 830955 / Lincoln, NE 68583-0955 Co-Director Phone (ST) (402) 472-2833 / Co-Director Phone (SH) (402) 472-4430 Lab Phone (402) 472-4484 / FAX (402) 472-1693

Ice-structuring protein type III was originally isolated in the mid-1980s from the blood of the ocean pout (Macrozoarces americanus), a cold-water fish found off the northeast coast of North America. This type of ISP consists of 12 isoforms that can be separated by high performance liquid chromatography (HPLC). Isoform HPLC 12 is the largest peak and is the most functionally active species in in vitro ice-structuring studies. It was this form, known as ice-structuring protein type III HPLC 12, composed of 66 common amino acids, that was selected for commercial development.

The production process consists of submerged fermentation with a genetically modified food-grade yeast, *Saccharomyces cerevisiae*, which carries a multi-copy insert of a gene encoding ISP type III HPLC 12. The manufacturing methods (fermentation plus protein purification and concentration) used to make ISP type III preparation are widely used for the production of similar protein preparations such as enzymes. Only food-grade materials are used during the fermentation. The commercial material is a light-brown liquid consisting of functionally active ISP type III HPLC 12, inactive mannose-conjugated ISP type III, proteins and peptides from the yeast, and sugars, acids, and salts commonly found in food, It is produced in accordance with good manufacturing practices and is free from foreign material and contamination. Thus, the materials and processes used to make ISP type III preparation are generally considered to be safe and suitable for the production of food ingredients. The resulting preparation meets appropriate specifications.

Ice-structuring proteins occur naturally in many foods consumed by man. Substantial amounts are likely to be consumed in most northerly and temperate regions. Much of this intake is likely to be from edible plants, given their importance in the diet, but in some regions intake from fish will be significant. A portion of cod, for instance, may contain up to 196 mg of ice-structuring glycoprotein, while up to 420 mg ISP type III could be present in the same weight of ocean pout. Based on ISP concentrations in the blood of cold-water fish and the landings of such fish, the average available fish ISP in the diet is estimated to be, subject to considerable uncertainty, approximately 1-10 mg/day in the USA and 50-500 mg/day in Iceland.

Thus, upon preliminary evaluation, ISPs appear to be safe for use in foods. There is background intake through the diet. The amino acids commonly occur in dietary proteins. There is no evidence that the functional characteristic of these proteins (i.e., ice structuring) causes adverse health effects, either short-term or long-term. Specifically in the case of ISP type III HPLC 12, the commercial material is produced according to good manufacturing practices and is comprised of materials already in the food supply. Low levels will be used in frozen novelty desserts. In the case of fish ISPs where some consumption data are available, it is reasonable to infer a lack of allergenicity from the absence of reports of this effect, given the extent to which fish allergy has been studied.

Nevertheless, in consideration of the composition of ISP type III preparation, the main concern of the overall safety assessment was the possibility that a protein originally identified in fish could cause allergic reactions. Thus, an extensive program of testing based on international expert consensus was undertaken to make certain that (1) individuals already sensitized to fish would not react to the protein and (2) to demonstrate that sensitization to ISP type III was unlikely to occur. Amino acid sequence analysis and susceptibility to proteolytic breakdown were evaluated and neither indicated a potential to induce sensitization or elicit a reaction in sensitized individuals

An extract from ocean pout produced positive skin prick test results and positive results in in vitro allergenicity testing in individuals with established fish-allergy, an expected result that merely indicates that ocean pout likely contain the pan-allergen, parvalbumin, that is the major allergen from fish eliciting responses in fish-allergic individuals. However, ISP type III preparation did not bind IgE from fish-allergic individuals, and it did not show any activity in a histamine release assay using basophils from the same fish-allergic individuals. A total of 22 sera were used in these tests, giving approximately 99% confidence that an allergen with a prevalence of 20% in that population would be detected. These results demonstrate the safety of ISP type III preparation to persons already sensitized to fish, as well as to individuals potentially susceptible to producing IgE responses to proteins. Further assurance about the lack of allergenic potential of ISP type III preparation was gained from the absence of IgE binding noted in immunoblots, lack of skin prick reactivity, and the failure of volunteers ingesting ISP type III preparation for eight weeks to form specific IgG or IgE antibodies to ISP type III HPLC 12. Based on the totality of data and observations, namely no history of allergenicity from human consumption of ocean pout, no structural alerts for allergenicity, no similarity to known allergens, ready hydrolysis by pepsin, lack of histamine release from basophils of fish-allergic individuals in the presence of ISP, lack of binding of ISP type III HPLC 12 to IgE, absence of skin prick test reactivity to ISP itself, and the absence of immunogenicity, measured by the lack of an antibody response in a two-month ingestion study, it is concluded that ISP type III preparation is safe both for fish-allergic individuals and the population at large.

Based upon a critical evaluation of all of the information obtained from Unilever and Good Humor-Breyers including the assessment of the potential allergenicity summarized above, the Expert Panel concluded that the use of ISP type III preparation, meeting appropriate specifications and produced by current good manufacturing practice, is safe for use as an ingredient in novelty ice creams and water ices in amounts not to exceed 0.01%. Furthermore, it was the Panel's opinion that qualified experts in the field would generally recognize that ISP type III preparation is safe for this use. That is, ISP type III preparation is generally recognized as safe (GRAS) using scientific procedures.

The under-signed experts in food allergy were members of the expert panel assembled by Unilever and its subsidiary, Good Humor-Breyers and continue to support the GRAS status of ISP type III preparation.

Steve L. Taylor, Ph.D.

Hugh A. Sampson, M.D.

A. Wesley Burks, M.D.